

ENISA Threat Landscape Report 2016 15 Top Cyber-Threats and Trends

FINAL VERSION 1.0 ETL 2016 JANUARY 2017





About ENISA

The European Union Agency for Network and Information Security (ENISA) is a centre of network and information security expertise for the EU, its member states, the private sector and Europe's citizens. ENISA works with these groups to develop advice and recommendations on good practice in information security. It assists EU member states in implementing relevant EU legislation and works to improve the resilience of Europe's critical information infrastructure and networks. ENISA seeks to enhance existing expertise in EU member states by supporting the development of cross-border communities committed to improving network and information security throughout the EU. More information about ENISA and its work can be found at www.enisa.europa.eu.

Contact

For queries on this paper, please use enisa.threat.info@enisa.europa.eu or opsec@enisa.europa.eu For media enquiries about this paper, please use press@enisa.europa.eu.

Acknowledgements

ENISA would like to thank the members of the ENISA ETL Stakeholder group: Pierluigi Paganini, Chief Security Information Officer, IT, Paul Samwel, Banking, NL, Tom Koehler, Consulting, DE, Jason Finlayson, Consulting, IR, Stavros Lingris, CERT, EU, Jart Armin, Worldwide coalitions/Initiatives, International, Thomas Häberlen, Member State, DE, Neil Thacker, Consulting, UK, Shin Adachi, Security Analyst, US, R. Jane Ginn, Consulting, US, Polo Bais, Member State, NL. The group has provided valuable input, has supported the ENISA threat analysis and has reviewed ENISA material. Their support is highly appreciated and has definitely contributed to the quality of the material presented in this report. Moreover, we would like to thank CYjAX for granting access pro bono to its cyber risk intelligence portal providing information on cyber threats and cyber-crime.

Legal notice

Notice must be taken that this publication represents the views and interpretations of ENISA, unless stated otherwise. This publication should not be construed to be a legal action of ENISA or the ENISA bodies unless adopted pursuant to the Regulation (EU) No 526/2013. This publication does not necessarily represent state-of the-art and ENISA may update it from time to time.

Third-party sources are quoted as appropriate. ENISA is not responsible for the content of the external sources including external websites referenced in this publication.

This publication is intended for information purposes only. It must be accessible free of charge. Neither ENISA nor any person acting on its behalf is responsible for the use that might be made of the information contained in this publication.

Copyright Notice

© European Union Agency for Network and Information Security (ENISA), 2017 Reproduction is authorised provided the source is acknowledged.

ISBN978-92-9204-202-8, ISSN 2363-3050, DOI 10.2824/92184



Table of Contents

Exe	cutive Summary	5
1.	Introduction	8
1.1	Policy context	9
1.2	Target audience	9
1.3	Structure of the document	10
2.	Cyber Threat Intelligence and ETL	11
2.1	Cyber Threat Intelligence: State-of-play	11
2.2	CTI Big Picture: An Overview	13
2.3	The role of assets in CTI	15
2.4	Threat taxonomy	16
2.5	Assessed emerging CTI issues	17
2.6	Scope and used definitions	18
3.	Top cyber-threats	19
3.1	Content and purpose of this chapter	19
3.2	Malware	21
3.3	Web-based attacks	24
3.4	Web application attacks	27
3.5	Denial of Service	30
3.6	Botnets	34
3.7	Phishing	38
3.8	Spam41	
3.9	Ransomware	43
3.10	Insider threat	46
3.11	. Physical manipulation/damage/theft/loss	49
3.12	Exploit kits	51
3.13	Data breaches	54
3.14	Identity theft	57
3.15	Information leakage	60
3.16	Cyber espionage	63



3.17	Visualising changes in the current threat landscape	66
4.	Threat Agents	67
4.1	Threat agents and trends	67
4.2	Top threat agents and motives	68
4.3	Threat Agents and top threats	72
5.	Attack Vectors	74
5.1	Introduction	74
5.2	Common ransomware attacks	74
5.3	Common attacks to breach data	75
5.4	Distributed Denial of Services (DDoS) attacks	77
5.5	Targeted attacks	78
6.	Conclusions	80
6.1	Main cyber-issues ahead	80
6.2	Conclusions	83



Executive Summary

The ENISA Threat Landscape 2016 - the summary of the most prevalent cyber-threats – is sobering: everybody is exposed to cyber-threats, with the main motive being monetization. The year 2016 is thus characterized by "the efficiency of cyber-crime monetization". Undoubtedly, optimization of cyber-crime turnover was THE trend observed in 2016. And, as with many of the negative aspects in cyber-space, this trend is here to stay. The development and optimization of badware towards profit will remain the main parameter for attack methods, tools and tactics. Attacks including multiple channels and various layers seem to be the "state-of-the-art" for advanced threat agents. While robust, efficiently managed flexible tools continue to be widely available, even to low capability threat agents "as-a-service".

Fortunately, the maturity of defenders increases too. In 2016, cyber-threat prevention has:

- Gained routine in disruptions of malicious activities through operations coordinated by law enforcement and including vendors and state actors.
- Achieved some advantages in attribution through exploitation of weaknesses of anonymization infrastructures, tools and virtual currencies.
- Gained valuable experience by major attacks in the area of DDoS. This will help towards future mitigation of such attacks that in the past have been considered as disastrous.
- Cyber-security has gained in importance in the professional education and training market. It is remarkably strengthened in universities and training organisations in an attempt to cover the demand and thus counteract current and future skill shortage.

However, in cyber-space the attackers are one step ahead. The advances of defenders have been the result of superiority of attackers in:

- Abusing unsecured components to mobilize a very large attack potential. This capacity that has been demonstrated by means of DDoS attacks by infected IoT devices.
- Successfully launching extortion attacks that have targeted commercial organisations and have achieved very high levels of ransom and high rates of paying victims.
- Demonstrating very big impact achieved by multi-layered attacks to affect the outcome of democratic processes at the example of the US elections.
- Operating large malicious infrastructures that are managed efficiently and resiliently to withstand takedowns and allow for quick development and multi-tenancy.

Expectedly, all above issues can be followed by means of the assessment performed within the ENISA Threat Landscape (ETL 2016). In the following report, we give an overview of the top cyber-threats assessed in 2016. By concentrating more on the cyber-threats, ETL 2016 is more streamlined towards the details of cyber threats, while it provides information on threat agents and attack vectors.

Based on this material, we deliver our conclusions for policy makers, businesses and research. They serve as recommendations and are taken into account in the future activities of ENISA and its stakeholders. An overview of identified points is as follows:



Policy conclusions:

- Organize multi-stakeholders debates in an attempt to establish common denominators for responsibilities, areas of concern, open issues and course of action with regard to cyber-security in general and cyber-threat intelligence in particular.
- Based on CTI, establish/revive dialogue among all concerned parties on the balance between security, privacy and surveillance requirements, both at national and international levels. The achieved results may not worsen the exposure to related cyber-threats.
- Develop the engagements in the areas of cyber-security education, training and awareness with regard to good practices, skill development and youth engagements. Main parameter in this engagements should be the dissemination of controls for the mitigation of cyber-threats, as indicated in the findings of this report.

Business conclusions:

- Use CTI as an active tool to defend assets but also to assess efficiency level of protection measures in place with regard to the cotemporary cyber-threat exposure.
- Investigate methods to communicate cyber-threat knowledge to the boardrooms and integrated CTI with existing risk management models.
- Use CTI as a factor to reduce costs of security controls, share information on modus operandi and define active-defence methods.

Research conclusions:

- Study the dynamics of badware and attack methods over the last years with the aim to proactively
 prepare for future threats. Use artificial intelligence methods to recognise/discover causal
 relationships among various elements of CTI.
- Develop models for active defence, enhance CTI in to include business requirements and elaborate on asset management and security management integration.

In the last chapter (see chapter 6.1), a number of important issues leading to those conclusions are mentioned; this chapter provides more elaborated conclusions. It is proposed to consider these issues and identify their relevance by reflecting them to the own situation.

The figure below summarizes the top 15 cyber-threats and threat trends in comparison to the threat landscape of 2016.



Top Threats 2015	Assessed Trends 2015	Top Threats 2016	Assessed Trends 2016	Change in ranking
1. Malware	0	1. Malware	0	\rightarrow
2. Web based attacks	0	2. Web based attacks	0	\rightarrow
3. Web application attacks	0	3. Web application attacks	0	\rightarrow
4. Botnets	U	4. Denial of service	0	^
5. Denial of service	0	5. Botnets	0	\downarrow
6. Physical damage/theft/loss		6. Phishing		1
7. Insider threat (malicious, accidental)	0	7. Spam	O	1
8. Phishing		8. Ransomware	\supset	^
9. Spam	O	9. Insider threat (malicious, accidental)	-	\downarrow
10. Exploit kits	0	10. Physical manipulation/damage/ theft/loss	0	\
11. Data breaches	\Rightarrow	11. Exploit kits	0	\downarrow
12. Identity theft	\Rightarrow	12. Data breaches	0	\downarrow
13. Information leakage	0	13. Identity theft	O	\downarrow
14. Ransomware	0	14. Information leakage	0	\downarrow
15. Cyber espionage	0	15. Cyber espionage	U	\rightarrow

Legend: Trends: **①** Declining, **②** Stable, **①** Increasing Ranking: **↑**Going up, **→** Same, **↓** Going down

Figure 1: Overview and comparison of the current threat landscape 2016 with the one of 20151.

¹ Besides changes in ranking, the figure also displays the trends identified for each threat. The interesting phenomenon of having some threats with stable or decreasing trend climbing up the ranking, is mostly due to the fact that, albeit stagnation/reduction, the role of this threat in the total landscape has grown, for example through volume of malicious activities, identified incidents, breaches attributed to the threat, etc. Similarly, other threats with increasing trend are lowered in the ranking (e.g. 2016's threat ranks 10-12 in the table below). This is due to threats climbing to higher positions of the ranking, inevitably leading to lowering all other threats below.



1. Introduction

This is the ENISA Threat Landscape report 2016 (ETL 2016). It is the fifth in a series of reports analysing cyber-threats through collection of open source material². The effort consists in information collection, information collation and information analysis. The time span of this exercise covers the period between December 2015 and December 2016.

After discussion (ENISA external and internal), there are some changes/adaptations in the ETL 2016. As opposed to previous years, this document consists of the current cyber-threat landscape. The part covering the impact of cyber-threats to various thematic areas has been abandoned. There are two main reasons for this:

- To concentrate more on the main "product" of the ETL, this being the list of top cyber-threats. Based
 on feedback received, stakeholders have expressed their wish to have more comprehensive
 information about these top cyber threats and their components; and
- Through internal distribution of work, emerging technology issues are covered by multiple ENISA
 projects addressing critical and smart infrastructures, but also elaborating on privacy and security
 issues. To this extent, assessment of exposure will be done within these projects, based on the ETL
 information.

The implications of this decision is an ETL that is more streamlined to the top 15 cyber-threats and the related information. Further shifts that are planned for the next year is the full integration of ENISA Info Notes³ and ETL, while some efforts will be invested in better visualization of interconnections (semantics) among all entities involved in ETL (see also section 2.6). Our focus is to better visualise the interconnection, while providing threat information within the year in a regular manner.

As regards the integration of Info Notes and ETL, it is planned to establish the link by better materializing the contextual relationships. In other words, Info Notes will contain links to the top cyber-threats by means of references to threat agents, resources, mitigation, attack vectors, assets, etc. In this way, Info Notes will contribute towards a deeper analysis, complementarity and better understanding of matters related to assessed cyber-threats.

Besides open source information, in this report ENISA has used information provided by the MISP platform⁴, by CERT-EU⁵ and by also using threat intelligence of the cyber-security portal CYjAX⁶, granted as access pro bono to ENISA. Confidential information found in these platforms has just been taken into account in our analysis without any disclosure or reference to this material.

² It is worth mentioning, that in this chapter some parts of the ETL 2015 text have been reused, in particular regarding the sections policy context and target group. These two topics are considered identical to the previous landscapes.

https://www.enisa.europa.eu/publications/infonotes#c5=2006&c5=2016&c5=false&c2=infonote_publication_date&reversed=on&b_start=0, accessed November 2018.

⁴ http://www.misp-project.org/, accessed November 2015.

⁵ https://cert.europa.eu/cert/filteredition/en/CERT-LatestNews.html, accessed November 2015.

⁶ https://www.cyjax.com/, accessed November 2015.



Just as in previous years, ENISA has consulted the ETL Stakeholder group that accompanies the threat analysis work. The group has provided valuable input, has supported the ENISA threat analysis and has reviewed ENISA material.

Last but not least, ENISA has a tight cooperation with CERT-EU in the area of threat information. This is implemented by means of mutual reviews of cyber-threat assessments, use of CERT-EU services and by of intensive personal communication. This allows maintaining a high level of coherence in mutual views on cyber-threat assessment. Moreover, ENISA capitalizes on valuable comprehensive threat information that CERT-EU delivers to its partners. This kind of cooperation gets continuously intensified and leads to complementarity of viewpoints, a fact that represents an added-value for the recipients of the produced material.

1.1 Policy context

The Cyber Security Strategy of the EU⁷ underscores the importance of threat analysis and emerging trends in cyber security. The ENISA Threat Landscape contributes towards the achievement of objectives formulated in this strategy, in particular by contributing to the identification of emerging trends in cyber-threats and understanding the evolution of cyber-crime (see 2.4 regarding proposed role of ENISA).

Moreover, the new ENISA Regulation⁸ mentions the need to analyse current and emerging risks (and their components), stating: "the Agency, in cooperation with Member States and, as appropriate, with statistical bodies and others, collects relevant information". In particular, under Art. 3, Tasks, d), iii), the new ENISA regulations states that ENISA should "enable effective responses to current and emerging network and information security risks and threats".

ETL is also related to the context of NIS Directive⁹, as it contributes towards provision of cyber-threat knowledge needed for various purposes defined in NIS-Directive (e.g. article 69). Moreover, it comprises a comprehensive overview of cyber-threats and as such it is a decision support tool for EU Member States and can be used in various tasks in the process of building cyber-capabilities.

1.2 Target audience

Information in this report has mainly strategic and tactical relevance ¹⁰ to cyber-threats and related information. Such information has long-term relevance of approximately up to one year. It is directed to executives, security architects and security managers. Nonetheless, provided information is also easily consumable by non-experts.

Looking at the details provided by this report and ETL in general, one can discriminate among the following information types and target groups:

The first part of the document that can be found in chapter 2 is a description of the current state-ofplay in cyber threat intelligence (CTI). It reflects discussions performed in 2016 with the ENISA Threat
Landscape Stakeholder Group (ETL SG) and covers current needs identified in the area of strategic use
of cyber-threat intelligence. This information targets security professionals or scholars interested in
open issues of CTI.

⁷ http://www.ec.europa.eu/digital-agenda/en/news/eu-cybersecurity-plan-protect-open-internet-and-online-freedom-and-opportunity-cyber-security, accessed November 2015.

⁸ http://eur-lex.europa.eu/LexUriServ/LexUriServ.do?uri=OJ:L:2013:165:0041:0058:EN:PDF, accessed November 2015.

⁹ http://eur-lex.europa.eu/legal-content/EN/TXT/PDF/?uri=CELEX:32016L1148&from=EN, accessed November 2016.

¹⁰ https://www.cpni.gov.uk/documents/publications/2015/23-march-2015-mwr_threat_intelligence_whitepaper-2015.pdf?epslanguage=en-gb, accessed December 2016.



• The top cyber-threats may find a wider group of potential stakeholders who are interested in understanding the threat landscape in general means or would like to deepen into particular threats and their aspects. Hence decision makers, security architects, risk managers, auditors clearly belong to the target group. And again, scholars and end-users who wish to get informed about the whereabout of various cyber-threats may find this material useful. Last but not least, ETL 2016 can be a useful tool for professionals of any speciality who are interested in understanding the state-of-play in the area of cyber-threats.

Besides the information on cyber-threats, ETL is offering an overview of the entire cybersecurity threat "ecosystem", by covering the relationships of various objects, such as threat agents, trends and mitigation controls. These interconnections make up the context of cyber-threats and can be used in various other activities, such as any kind of security assessment, identification of protection needs or categorization of assets.

Finally, in 2016 ENISA has produced two detailed threat assessments in two sectors. These *thematic landscapes* have been issued for Mobile to Mobile Communication (M2M)¹¹ and Hardware¹² and are published as separate reports.

1.3 Structure of the document

The structure of ETL 2016 is as follows:

Chapter 2 "Cyber Threat Intelligence and ETL" provides an overview of recent developments in cyber-threat intelligence positions the ETL and summarizes some cyber-threat intelligence issues that are seen as emerging.

Chapter 3 "Top Cyber-Threats" is the heart of the ENISA Threat Landscape. It provides the results of the yearly threat assessment for the top 15 cyber-threats.

Chapter 4 "Threat Agents" is an overview of threat agents with short profiles and references to developments that have been observed for every threat agent group in the reporting period.

Chapter 5 "Attack Vectors" provides an overview of important attack vectors that have led to the most important incidents in 2016.

Chapter 6 "Conclusions" concludes this year's ETL. By synthesizing a generic view from the assessed cyber-threats, it provides some policy, business and research recommendations.

¹¹ https://www.enisa.europa.eu/publications/m2m-communications-threat-landscape/

¹² https://www.enisa.europa.eu/publications/hardware-threat-landscape/



2. Cyber Threat Intelligence and ETL

2.1 Cyber Threat Intelligence: State-of-play

Continuing the trend of the previous years, in 2016 cyber threat intelligence (CTI) and threat analysis have gone through significant developments regarding improvement of methods, further elaboration of good practices and adoption/implementation paths. An expansion of the available tool landscape and an enlargement of functions for managing CTI has also taken place¹³. By mainly focussing on strategic and partially on tactical threat intelligence, we have observed main trends and developments in the evolution of methods and good practices. In particular:

- Enrichment of cyber threat intelligence with guidance from the area of public health: This has been materialised by comparing threats with epidemics and by considering methods to achieve public health with cyber threat and risk mitigation techniques¹⁴. Though not new¹⁵, comparing cyber threats and public health has achieved some increased attention, in particular with regard to CTI sharing and focus on victims¹⁶.
- Adoption of good practices from military and intelligence services: The need to introduce new elements in the CTI life cycle¹⁷ is evident, especially due to its adoption in various sectors (i.e. military and national security). This is also not a new development¹⁸. However, in 2016 this trend has reached such a maturity as to become integral part in various trainings in the area of CTI^{19,20}. Moreover as CTI becomes important in cyber warfare, we see a strong cross-fertilization of ideas between these disciplines²¹.
- Bridging CTI and risk management, considering business requirements for threat assessment and
 ensuring better risk mitigation through cyber threat information: This is quite an emerging trend, as
 the need to coordinate operational security and business activities is continuously growing. Business
 people and in particular decision makers, need to understand how threat intelligence will help them to
 mitigate business risks. Similarly, it needs to be clear how business requirements are reflected towards
 security operational activities (i.e. Security Operations Centre SOC). It is indicative that in this year's

¹³ https://github.com/hslatman/awesome-threat-intelligence, accessed November 2016.

¹⁴ https://www.iiss.org/-/media//silos/survival/2016/survival/58-1-03-buchanan/58-1-03-buchanan.pdf, accessed July 2016.

¹⁵ http://www.secure.edu.pl/pdf/2014/D2 1130 P Armin.pdf, accessed July 2016.

¹⁶ https://www.irgc.org/wp-content/uploads/2016/04/IRGC-Public-Cybersecurity-OP-2016.pdf, accessed July 2016.

¹⁷ https://www.sans.org/reading-room/whitepapers/threats/threat-intelligence-planning-direction-36857, accessed July 2016.

¹⁸ http://www.sei.cmu.edu/library/assets/whitepapers/citp-summary-key-findings.pdf, accessed September 2016.

¹⁹ https://www.theintelligenceacademy.net/courses/openacademy/open-intellacademy-faculty/, accessed September 2016.

²⁰ https://www.mcafeeinstitute.com/courses/certified-counter-intelligence-threat-analyst, accessed September 2016.

²¹http://www.insaonline.org/i/d/a/b/TacticalCyber.aspx, accessed August 2016.



- RSA Conference (RSA Conference 2016) CTI has been discussed intensively, and in particular its interplay with Risk Management^{22,23,24}.
- Increase in number of identified CTI use cases: Through numerous interactions in the CTI community, the issue of CTI usage has reached a high degree of detail, that is, many use cases of CTI have been identified^{25,26}. Combined with the increasing number of CTI tools (see point below), advancements in the definition of use cases increase adoption of CTI methods in a variety of IT and business environments.
- Wider adoption of good practices: Various tools and good practices come to support CTI adoption, in
 particular at the operational level. Together with CTI good practices, such tools are in support of threat
 intelligence activities, covering detection of attack patterns, co-relation of intelligence information on
 bad URLs/IPs and correlation of security logs from different platforms. In the law enforcement sector,
 for example, we have seen very efficient practices in identifying, locating and attributing cyber-crime,
 while performing comprehensive reporting addressed both to experts and non-experts¹⁸¹.
- Increase of CTI importance in professional skill-set: CTI achieved first rank of the top 5 cyber security skills in 2016²⁷. This trend is indicative of two things: the increasing role of CTI in cyber security business on the one hand and the relatively low maturity of CTI in terms of existence of (trainable) good practices on the other. Organisations in need of CTI professionals are already looking for options to overcome this skill shortage.
- Available standards in the area are gaining importance: Various professional services are based on such standards and are also supported by various tools. It is expected that the role of such standards will increase, while at the same time standardisation bodies will take care of integrating them more systematically into security management practices.
- Significant increase of investments: Last but not least, nation states are going to significantly increase investments in cyber-defence. This will boost CTI as one of the main areas to be developed. In combination with military intelligence, CTI will become a powerful tool in cyber-defence. Moreover, these investments will generate new services and functions that will also be made available in the civil market and in education. Cyber-defence is going to engage/attract available CTI capabilities and resources. This however might further worsen CTI know-how availability.

Generally speaking, the availability of authoritative CTI resources has become better in 2016. Various CTI professionals have digested existing sources and provide comprehensive information on CTI developments. Some digested collection of existing CTI sources can be found here^{28,29}.

²² https://www.rsaconference.com/blogs/threat-modeling-peers-discuss-risk-based-application-security-design-at-rsac-2016, accessed July 2016.

²³ https://www.rsaconference.com/events/us16/agenda/sessions/2364/bridging-the-gap-between-threat-intelligence-and, accessed July 2016.

²⁴ http://www.csoonline.com/article/3038833/security/threat-intelligence-programs-lack-context-experts-say.html, accessed July 2016.

²⁵ http://blogs.gartner.com/anton-chuvakin/2016/05/16/how-a-lower-maturity-security-organization-can-use-threat-intel/, accessed July 2016.

²⁶ http://blogs.gartner.com/anton-chuvakin/2016/06/28/babys-first-threat-intel-usage-questions/, accessed July 2016.

²⁷ http://www.darkreading.com/careers-and-people/5-hot-security-job-skills-/d/d-id/1324678, accessed July 2015.

²⁸ http://reads.threatintel.eu/, accessed July 2016.

²⁹ https://github.com/hslatman/awesome-threat-intelligence, accessed July 2016.



2.2 CTI Big Picture: An Overview

A deficit in available context for CTI content has been identified in various expert fora, articles³⁰ and events this year³¹. During discussions with the ETL expert group, the need for summarizing CTI concepts has been identified. The aim of this task is to highlight the context of CTI by showing the interplay between its various related components. Moreover, one may spot areas that are under-developed and as such not well utilized in the acquisition and use of CTI.

A "CTI big picture" has been developed in order to demonstrate the connection to business processes and illustrate context to various CTI components. This overview contributes to the identification and illustration of co-relations, the main task to pass from CTI information to knowledge. Clarification of relationships among various CTI-relevant parts will help getting non-IT-Security people, business fraud analysts and business process owners on the same pace with regard to the analysis/assessment of threat exposure to an organisation. Finally, the presented overview positions the content of the ENISA Threat Landscape with regard to the CTI big picture.

The CTI overview is shown in Figure 2. It demonstrates all elements covered within an attack to a business process and shows with which artefacts the assets involved in the process are targeted. It is worth mentioning, that not all artefacts/components used are IT related (see grey area in figure below); there are steps/procedures used within an attack, that are performed by just having knowledge or information about the details of the business process at stake. In other words a Modus Operandi (MO) of an attack is not completely IT-based. Moreover, business related issues (i.e. detailed knowledge of the business process) are key, both in planning an attack and in analysing an incident. This is represented in the figure below by means for the business process as entry point to the execution of the fraud case/attack scenario.

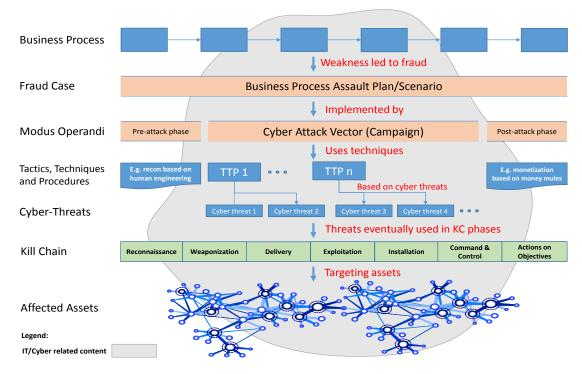


Figure 2: Big picture CTI elements from Modus Operandi to affected assets

³⁰ http://raffy.ch/blog/2016/08/13/threat-intelligence-useful-whats-the-future/, accessed September 2016.

³¹ https://www.rsaconference.com/events/us16, accessed September 2016.



But the big picture of Figure 2 shows also the main challenges related to CTI. In particular³²:

- CTI needs to encompass knowledge of the business processes and business assets at stake. This can be
 done by co-relating technical incidents over IT assets to compound business assets. Additional
 elements will need to be considered, such as business requirements, business process owner, risk
 owner/asset owner, etc. As an example, such information could be used in the business impact
 assessment of data breached incidents like xDedic³³, where hacked business servers are offered to
 malicious users.
- It is interesting to analyse attacks and convert them to business oriented modus operandi (MO). This kind of information (context) is necessary in order to extrapolate an incident at the level of business processes with the aim to detect and mitigate the business risk/fraud.
- By collecting information about known modus operandi, one may calculate the business impact that
 could be caused by the relevant attack. As a matter of fact, business impact can be better
 communicated to the asset owners and decision makers, who in most cases are not cyber-security
 fluent. To this extent, MO are valuable pieces of information that should be shared among
 organisations that are acting in similar business sectors. They comprise "ready to use" CTI knowledge
 pieces that are directly applicable to organisation types.
- It should be clear that cyber-related content may constitute just one part of an attack. Important attack steps may be initiated or executed through techniques that are based solely on the organisational/human engineering channel³⁴. These are very important parts of a MO and should not be left out CTI, solely because they do not happen in the cyber-space.
- The role of asset based modelling of business processes and security controls is quite important in the establishment of CTI context and necessary for the successful analysis of incidents. When assets are not used in security and business processes, this co-relation needs to be done "manually" during the analysis phase. As such will be rather resource intensive and costly and will only be encountered expost (i.e. after the hack). Hence, assets may be assigned a central role in CTI, as they are targets for both offensive and defensive activities. The role of assets in CTI is subject of chapter 2.3 below.
- Kill-chain³⁵ may be utilized in order to associate an incident to group(s) of assets given the phase an incident has been detected (e.g. deliver, installation, command and control). This matter is further elaborated in the coming discussion (see section 2.1).
- Given that the big picture of CTI contains both cyber-security/technical and business related information, it is still open what can be the roles that possess the skills required to consolidate and maintain this knowledge within an organisation. Discussion with various experts in the filed show that currently organisations use ad-hoc solutions to this, while no good practices do exist for this matter.

Interestingly, some analyses use charts with similar content to depict the course of attacks, both related to a specific³⁶ and to generic ones³⁷. They seem to constitute a very comprehensive and clear representation

³² List is not sorted according to any priorities.

https://securelist.com/blog/research/75027/xdedic-the-shady-world-of-hacked-servers-for-sale/, accessed

³⁴ http://www.mediapro.com/blog/human-factor-report/, accessed September 2016.

³⁵ https://en.wikipedia.org/wiki/Kill_chain, accessed September 2016.

³⁶ http://www.thedarkvisitor.com/2008/05/chinese-hacker-virus-industry-chain/, accessed September 2016.

³⁷ https://www.linkedin.com/pulse/effective-cyber-security-economics-efficiency-daniel-korstad, accessed September 2016.



of the steps of an attack and should be used in the analysis phase of incident or threat related information. Equally interesting are presentations that cover the entire life-cycle of CTI at a very good level of detail^{22,38}.

2.3 The role of assets in CTI

Assets are an important element both in information security management³⁹ (ISMS) and Risk Assessment/Management. The merits of asset based risk assessment are obvious^{40,41}: assets, vulnerabilities, threats and controls are four strongly interconnected entities that embed strong security context (see also diagram in chapter 2.6). Hence, in the attempt to enhance context in CTI, assets play a central role. They materialize the consequences of a succeeded threat (via an incident), while establishing a bridge to business processes, business owners, risk owners, etc. Important de-facto standards for cyber threat artefacts such as STIX⁴² foresee the inclusion of assets as part of an incident⁴³.

We believe that in CTI assets deserve more attention and need to be considered as THE independent entities for which not only the effects of an incident are interesting, but also to which many other CTI concepts do connect. By shifting our focus to the assets from the CTI big picture (see Figure 2), we show in Figure 3 below examples of how assets can assist in building useful CTI co-relations. In particular:

- Based on the top 15 cyber threats, for example, one can identify which is the exposure of single assets and asset groups at any degree of detail (i.e. business assets and technical assets).
- Through a possible grouping of assets according to kill chain steps, one can identify which security controls are available to mitigate reconnaissance activities that can be performed by abusing asset properties. Obviously the same can be done for all other kill-chain phases.
- Based on the above, one can identify the efficiency of controls given an assumed threat exposure.
- By considering the extensions defined in the big picture, one can identify the efficiency of existing security controls for a certain modus operandi. Moreover, simulation of cyber threats may provide exposure of assets due to known weaknesses (technical, organizational).
- Based on changes in cyber-threat landscape, new vulnerabilities/weaknesses and new modus operandi, security controls can be revisited.
- Asset exposure can be grouped based on a business process or an asset owner.
- The asset inventory is a very good tool to connect technical information (i.e. Indicators of Compromise IOCs, TTPs, strategic and tactical CTI, etc.) to business assets and business processes.

It is worth mentioning, that these are examples of possible CTI context that can be established via assets. Many additional examples may be derived, especially if threat agents, business owners, TTPs, fraud scenarios, etc. are also being taken into account.

³⁸ https://www.rsaconference.com/writable/presentations/file_upload/cxo-t08r-threat-intelligence-is-like-three-day-potty-training.pdf, accessed September 2016.

³⁹ http://advisera.com/27001academy/knowledgebase/how-to-handle-asset-register-asset-inventory-according-to-iso-27001/, accessed September 2016.

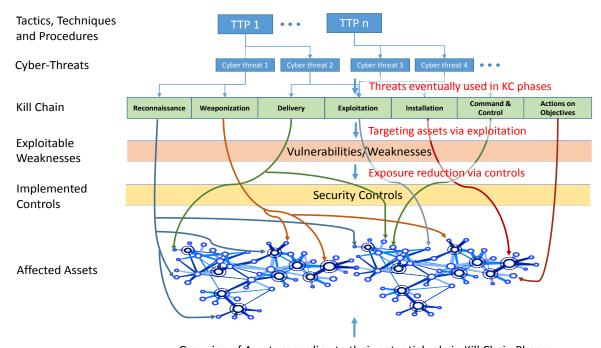
⁴⁰ http://www.vigilantsoftware.co.uk/blog/conducting-an-asset-based-risk-assessment-in-iso-270012013/, accessed September 2016.

⁴¹ http://advisera.com/27001academy/knowledgebase/iso-27001-risk-assessment-how-to-match-assets-threats-and-vulnerabilities/?icn=free-knowledgebase-27001&ici=bottom-iso-27001-risk-assessment-how-to-match-assets-threats-and-vulnerabilities-txt, accessed September 2016.

⁴² https://stixproject.github.io/about/, accessed December 2016.

⁴³ https://stixproject.github.io/documentation/idioms/affected-assets/, accessed September 2016.





Grouping of Assets according to their potential role in Kill Chain Phases $\,$

Figure 3: Assets grouped according to their exposure with regard to Kill Chain phases

Though not very different from existing approaches to threat/risk management and CTI lifecycle approaches^{44,45}, this proposal puts at the foreground the examination of asset protection with regard to currently available threats. At the same time, it provides clearer and more efficient methods for feedback loops among CTI, risk assessment and security management. Another advantage of this approach is, that it leads to a better "segmentation" of protection measures and assets towards threats/threat groups and modus operandi. This will support a better connection of CTI to business processes and business objectives, as often requested in 2016 in various occasions³¹. Finally, as often indicated in the ENISA Threat Landscape, this would further facilitate moving from vendor to user/customer driven security market.

2.4 Threat taxonomy

During 2016, ENISA has launched a Threat Taxonomy⁴⁶. This is a hierarchy of threats with the aim to establish a point of reference for various threat types and detailed threat information. The benefits of such structures have been described in last year's threat landscape⁴⁷. In 2016, the applicability of this structure has been investigated. The achievements obtained were:

⁴⁴ https://www.cybersecurityintelligence.com/blog/understanding-the-threat-intelligence-lifecycle-911.html, accessed November 2016.

⁴⁵ http://www.ey.com/Publication/vwLUAssets/EY-how-do-you-find-the-criminal-before-they-commit-the-cybercrime/%24FILE/EY-how-do-you-find-the-criminal-before-they-commit-the-cybercrime.pdf, accessed November 216.

⁴⁶ https://www.enisa.europa.eu/topics/threat-risk-management/threats-and-trends/enisa-threat-landscape/etl2015/enisa-threat-taxonomy-a-tool-for-structuring-threat-information, accessed September 2016.

⁴⁷ https://www.enisa.europa.eu/publications/etl2015, accessed September 2016.



- The threat taxonomy has been adopted by MISP⁴⁸, the major platform for information sharing on malware. MISP has integrated the ENISA threat taxonomy to the vocabulary used and it has consolidated it with other taxonomies⁴⁹.
- Various players in CTI have contacted ENISA to obtain permission to use it as a threat catalogue within their threat assessment and risk assessment methods.
- ENISA has used the threat taxonomy to communicate the contents of various threat groups to various co-operation partners. Based on this information, for example, CSIRTs are in the position to derive filtering rules. These rules are then used to dynamically deliver to ENISA dashboards with desired information about particular threats. This information flows in the yearly threat analysis.

ENISA will continue maintaining the threat taxonomy as "living document" and share it with the community both over the ENISA web site and major other sites using this resource.

2.5 Assessed emerging CTI issues

Concluding this chapter, we summarise current trends and emerging issues in the area of CTI. It is expected that these issues will occupy the related community in the coming months/year:

- Stronger inclusion of assets in relevant CTI concepts and especially with regard to information about business objectives and business processes. This will lead to a better integration of CTI with enterprise risk management. Models to relate business Impact to technical threats might be further elaborated and tested. This will help organizations to implement business driven threat management.
- A variety of European countries^{50, 51, 52} and public organisations⁵³ perform massive investments in cyber-security defence capabilities. It is expected that these investments will boost CTI as one of the most desired resources for the years to come.
- The trend observed in the area of cyber-defence, will create significant momentum for CTI methods and tools. By including available intelligence capabilities, CTI will be further improved and will thus further mature. This trend will result the creation of new niches for market products and services.
- Similar trends will be the result of advancing existing CTI practices in a similar pace as it has been observed in the recent years, whereas "connectivity" to business requirements will lead this development.
- Just as in any emerging technology area, in CTI some de-facto standards have emerged.
 Standardisation bodies will need to speed-up reaction time and introduce timely CTI in existing practices.
- The use of CTI in testing effectiveness of existing security controls will be an important element in the
 management of security. This will reduce expenses of certification and compliance efforts, while
 leading to a more "agile" security approach. Moreover, this process could build the basis for red-

⁴⁸ http://www.misp-project.org/, accessed September 2016.

⁴⁹ https://github.com/MISP/misp-taxonomies/commit/70be9e35706aa0b782ebfd5c6af6d587f760ede0, accessed September 2016.

⁵⁰ https://techcrunch.com/2015/11/18/uk-gov-to-invest-in-security-startups/, accessed September 2016.

⁵¹ http://www.europeanfiles.eu/wp-content/uploads/issues/2016-january-40.pdf, accessed September 2016.

⁵² http://www.janes.com/article/59861/germany-outlines-plan-to-create-bundeswehr-cyber-command, accessed September 2016.

⁵³ http://www.heise.de/tp/artikel/48/48970/1.html, accessed September 2016.



teaming activities within an organisation. Last but not least, CTI could be used in assessing control costs against threat exposure level of business processes.

2.6 Scope and used definitions

The method used for the development of ETL has been documented in previous landscapes. Indicatively we would like to mention chapter 2.1 of ETL 2015 (see chapter "Data structures used in the threat analysis process and threat landscaping")⁴⁷, as well as chapter 2.4 of ETL 2014⁵⁴ (see "Content of this year's ETL and Terminology"). For this reason, in ETL 2016 we do not refer to the method and model underlying the creation of the present report. Interested readers will need to consider the material mentioned above.

The definitions used in this study are identical to the ones of ETL 2015⁴⁷. In order to visualize the relationships among all elements of risks, we use a figure taken from ISO 15408:2005 (see Figure 4). This figure has a level of granularity that is sufficient to illustrate the main elements of threat and risk mentioned in this report. The entities "Owner", "Countermeasures", "Vulnerabilities", "Risks" and partially "Assets" are not taken into account in the ETL. They appear in the figure in order to show their context with regard to threats. The notion of attack vector is being displayed in this figure and is covered in the present report (see chapter 5).

One should note that the entities *threat agent* and *threat* presented in Figure 4 are part of the ETL data model. This is quite natural as these entities make up the kernel of ETL.

As regards risks, we adopt the definition according to the widely accepted standard ISO 27005: "Threats abuse vulnerabilities of assets to generate harm for the organisation". In more detailed terms, we consider risk as being composed of the following elements:

Asset (Vulnerabilities, Controls), Threat (Threat Agent Profile, Likelihood) and Impact.

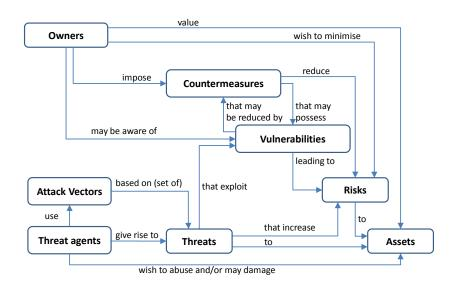


Figure 4: The elements of risk and their relationships according to ISO 15408:2005

⁵⁴ https://www.enisa.europa.eu/publications/enisa-threat-landscape-2014/at_download/fullReport, accessed December 2016.



3. Top cyber-threats

3.1 Content and purpose of this chapter

This chapter presents the current threat landscape 2016 as it has been assessed through analysis and collation of collected information. Open source intelligence (OSINT) was once again the method used to collect the information that served as input to our threat analysis process. The main time window for the collection of information is one year: November/December 2015 till the same period of 2016. We refer to this period as "the reporting period". The collected information represents a significant part of news/articles/discussions that took place in this period. Though non-exhaustive⁵⁵, they considered as representative for the cyber-threat landscape.

While the available material on cyber threats and threat intelligence continued growing, in this year some events with particular media impact have dominated the headlines. Examples are IoT security events, big DDoS attacks, data breaches and extortion/ransom activities. Thought making up a significant amount of 2016's incidents, these events are not the only ones that are remarkable. A series of other cyber-threats have been developed that have caused severe impact on assets, such as the development of underground market of cyber-crime-as-a-service, the increased speed of compromises and the lower rates of incident detection, just to mention the most important ones. These are supposed to be the main matters of concern, as they have a long-term impact in the cyber-space.

The information collection exercise conducted in 2016 involved tight cooperation with CERT-EU, the ENISA stakeholder group and provided pro-bono access to a threat intelligence portal of CYjAX⁵⁶ (CYjAX Security Portal). Moreover, malware information has been taken into account through the malware information sharing platform MISP. Though the information taken into account contained some classified information, this material has not been disclosed. It has just been taken into account during the analysis process, e.g. in the validation of performed assessments.

The total number of resources referenced in this chapter are ca. 200, comprising main resources that are considered to reflect the developments of the cyber-threat landscape in an authentic manner. Additional overlapping information sources collected (ca. another 200) are not part of the document.

The fifteen top threats assessed and presented in this chapter are the ones that prevailed in the reporting period. There are some noticeable facts about the cyber-threat information presented in the individual threat descriptions/assessment below:

- The structure of each cyber-threat contains its position in the kill-chain, a generic 7-step model depicting the phases of an attack⁵⁷. This presentation has been readopted in the ETL 2016 after received stakeholder feedback.
- It is considered that data breaches and identity theft are not typical cyber-threats. Rather, they are consequences of successful threats (i.e. actions on objectives, if formulated according to the kill-chain).

⁵⁵ Due to the surging number of information on cyber-security incidents and threats and the limited available resources, it is likely that many articles, reports, white papers, etc. have escaped our attention. It may also be the case that missing reports have been intentionally left out from our references because they had significant overlaps with used references.

⁵⁶ https://www.cyjax.com/, accessed November 2016.

⁵⁷ http://www.lockheedmartin.com/content/dam/lockheed/data/corporate/documents/LM-White-Paper-Intel-Driven-Defense.pdf, accessed November 2016.



In other words, in order to breach information, one has to successfully launch one or some of the other cyber-threats addressed in this chapter. As such, data breach and identity theft are maintained in our top list because they are found throughout the analysed material.

- The presented 15 cyber-threats do not all belong to different threat categories. Hence, they represent instance from 12 threat types, according to the threat taxonomy used⁵⁸. This means that they share common characteristics, such as protection measures, dependencies and initiating threat actors. Ransomware, for example, is a specialization of the threat type malware. Hence, for this threat all malware protection measures apply, plus some that are special for the specialized threat, i.e. in this case ransomware.
- Cyber espionage is merely a motive than a cyber-threat. This cyber-threat is maintained because it
 unites almost all of the other cyber-threats in addition to some high-capability threats that are
 specially crafted by state-sponsored organisations, such as advanced hacking tools, vulnerability
 discovery and combination of military/law enforcement intelligence methods.

As a final note in this context, one should mention that in the near future, ENISA will put some emphasis on a more dynamic development of cyber-threat assessments and a more immediate communication of assessments via targeted communication. For this purpose, an interactive model will be developed, supported by automated tools. This infrastructure aims at facilitation of information presentation, integration of various information types and enabling stakeholder feedback. It will support a more interactive, omnidirectional communication of threat information and related issues to relevant stakeholders.

20

⁵⁸ https://www.enisa.europa.eu/topics/threat-risk-management/threats-and-trends/enisa-threat-landscape/threat-taxonomy, accessed November 2016.



3.2 Malware

Malware clearly tops cyber-threats for yet another year. Malware samples have reached ca. 600 million per quarter¹⁸². It is interesting to see that in 2016 mobile malware reaches a growth of ca. 150%. Malware has two important foci in this year: ransomware and information stealing. Some malware "headlines" related to IoT are rather a qualitative than a quantitative concern⁵⁹, although experts believe that IoT will be the new avenue for malware misuse⁶⁰. Mobile malware, ransomware and information stealers are the main areas of "malware innovation". Highlights of new functions encountered are: use of anonymization strategies, strong encryption (including https), flexible key management schemes, as well as obfuscation methods for detection of payload, detection of installation, etc.⁶¹. The massive proliferation of ransomware in 2016 has drawn the attention of threat intelligence vendors^{175,176,72} and organisations⁶², who have issued corresponding information notes and alerts. Equally impressive was the fact that statesponsored threat actors have launched malware that has had high efficiency by exploiting quite a few zeroday vulnerabilities. Useful (i.e. comprehensive and well visualised) online malware activity resources can be found here^{63,64,65}.

In the reporting period we have assessed that:

- Trojans, PUPs (Potentially Unwanted Programs), Droppers, Ransomware, Command and Control (C&C), key-logger/phishing based key-loggers, backdoor, information exfiltration, DDoS malware, and RAT are the main categories of malware that have prevailed the internet in the reporting period^{216,66}. The trend was again increasing. Particular high increase rates have been encountered in mobile malware with 9 to 10 million malware samples. This is an increase of ca. 150% over 2015¹⁸².
- The average lifespan of malware hashes (i.e. unique identification of a malware variant used by
 malware detection tools) has been reduced to less than an hour. This means that a specific malware
 variant exists for ca. one hour and is been encountered only once. This is indicative of the speed of
 malware mutation in order to evade detection²¹⁶ on the one hand, and one of the reasons for gaps in
 end-point protection measures (i.e. anti-virus software).
- Malware infection channels also reflecting the means of malware transportation are topped by 1.
 Malware as e-mail attachment, 2. Web drive-by and 3. E-mail with malicious URL²¹⁶. Knowing this, it becomes evident that user training and awareness can lead to significant reduction of malware infections.
- Detection evasion techniques found in this year's malware include: checking for running antivirus process (and eventually trying to terminate it), checks for existence of a test environment⁶⁷ / virtual

⁵⁹ http://motherboard.vice.com/read/internet-of-things-malware-mirai-ddos, accessed October 2016.

⁶⁰ http://www.iottechnews.com/news/2016/sep/28/iot-malware-attacks-being-more-sophisticated-china-and-us-source/, accessed October 2016.

⁶¹ https://www.sans.org/reading-room/whitepapers/forensics/detecting-malware-sandbox-evasion-techniques-36667, accessed October 2016.

⁶² https://www.fbi.gov/news/stories/incidents-of-ransomware-on-the-rise, accessed October 2016.

⁶³ https://threatmap.checkpoint.com/ThreatPortal/livemap.html, accessed October 2016.

⁶⁴ http://map.norsecorp.com/#/, accessed October 2016.

⁶⁵ https://cybermap.kaspersky.com/, accessed October 2016.

⁶⁶ https://securelist.com/analysis/quarterly-malware-reports/75640/it-threat-evolution-in-q2-2016-statistics/, accessed October 2016.

⁶⁷ http://news.softpedia.com/news/clever-malware-is-clever-adds-new-anti-detection-tricks-508596.shtml, accessed October 2016.



- machine by evaluating the performance of API calls, checks for existence of various analyst tools⁶⁸, checks of localization information to detect nationality of user, encryption of configuration files, selective memory loading of malware modules. It is worth mentioning that state-sponsored malware may include additional unknown "features" that and may exploit zero-day vulnerabilities⁶⁹.
- The mobile malware scene has shown further progress towards maturity⁷⁰. Sophisticated malware on mobiles covers a wide range of purposes, ranging from monetization via ransomware to targeted state-sponsored attacks to individual user groups⁷¹. Just as on other platforms, ransomware on mobile has been quadrupled in 2016⁷². iOS infections grew too. In general, however, owning an Android phone means that it is ca. three times riskier to get infected⁷³. It seems that Android malware is easier to distribute than iOS malware, possibly through a more rigid vetting process in the app store but also weaker operating system update processes.
- One question that puzzles end-users and defenders in general is the efficiency of available anti-virus software. There are some organisations who test efficiency of AV-tools regularly^{74,75}. It is suggested that interested users visit such web-sites before purchasing anti-virus protection. Nonetheless, given the existing malware protection both at end-devices and servers, there is evidence that infection rate in residential networks is about 12%, while in mobile networks is twenty times less, i.e. about 0,6%⁷⁰.
- One of the important tools for continuously increasing malware proliferation is the availability of Malware-as-a-service offerings⁷⁶. The existence of such infrastructures consisting often of various massive components like botnets, exploit kits, malware configurators and source code reveal complexity from end users who can rent them for a few thousand dollars per month to launch for example ransomware attacks with ca. 100.000 US \$ monthly revenues^{76,77}. This will be a booming business for the years to come⁷⁸ but also a target for law enforcement agencies¹⁸⁷.
- As regards the population of malware in circulation, it consists of ca. 60% Trojans, ca. 16% Viruses, ca. 11% Worms, ca. 4% PUPs and ca. 2% Adware/Spyware⁷⁹. As regards the cause of infections, it has been reported that ca. 66% are caused by Trojans, ca. 2% by Viruses, ca. 3% by worms, ca. 4% by Adware/Spyware and ca. 25% by PUPs⁷⁹. These numbers make clear that Trojans, Adware/Spyware and PUPs are very efficient, while Viruses and Worms much less. This may explain declining numbers for these two latter types of malware. The top five countries regarding infection rates are China, Turkey, Taiwan, Ecuador and Guatemala (infections rates between 50 and 40%). European countries

⁶⁸ https://www.sans.org/reading-room/whitepapers/forensics/detecting-malware-sandbox-evasion-techniques-36667, accessed October 2016.

⁶⁹ https://citizenlab.org/2016/08/million-dollar-dissident-iphone-zero-day-nso-group-uae/, accessed October 2016.

⁷⁰ http://resources.alcatel-lucent.com/asset/200492, accessed October 2016.

⁷¹ https://www.middleeastmonitor.com/20160827-israeli-malware-planted-in-iphone-of-uaes-rights-activists/, accessed October 2016.

⁷² https://securelist.com/files/2016/06/KSN_Report_Ransomware_2014-2016_final_ENG.pdf, accessed October 2016.

⁷³ https://www.skycure.com/wp-content/uploads/2016/06/Skycure-Q1-2016-MobileThreatIntelligenceReport.pdf, accessed October 2016.

⁷⁴ https://www.av-test.org/en/, accessed October 2016.

⁷⁵ https://www.av-comparatives.org/dynamic-tests/, accessed October 2016.

⁷⁶ http://www.infosecurity-magazine.com/news/enormous-malware-as-a-service/, accessed October 2016.

⁷⁷ http://whatismyipaddress.com/maas, accessed October 2016.

⁷⁸ https://securityintelligence.com/cybercrime-as-a-service-poses-a-growing-challenge/, accessed October 2016.

⁷⁹ http://www.pandasecurity.com/mediacenter/src/uploads/2016/05/Pandalabs-2016-T1-EN-LR.pdf, accessed October 2016.



are at the bottom of infection rates: Sweden, Norway, Finland, Switzerland and Belgium (infection rates around 20%).

Observed current trend for this threat: increasing

Related threats: Malware, Spam, Exploit kits, Botnets, Information Leakage, Data Breaches.

Authoritative Resources 2016: "IT threat evolution in Q2 2016 – Statistics", Kaspersky⁷², "Mobile Threat Intelligence Report", Skycure⁷³, "PANDALABS QUARTERLY REPORT Q1 2016", Pandalabs⁷⁹, "McAfee Labs, Threats Report, September 2016", McAfee ¹⁸².

Kill Chain:



Figure 5: Position of Malware in the kill-chain

Mitigation vector: The mitigation vector for this threat contains the following elements:

- Reliance on only end-point or server malware detection and mitigation is not sufficient. Malware
 detection should be implemented for all inbound/outbound channels, including network, web and
 application systems in all used platforms (i.e. servers, network infrastructure, personal computers and
 mobile devices).
- Establishment of interfaces of malware detection functions with security incident management in order to establish efficient response capabilities.
- Use of available tools on malware analysis as well as sharing of malware information and malware mitigation (i.e. MISP)⁴⁸.
- Development of security policies that specify the processes followed in cases of infection. Involve all relevant roles, including executives, operations and end-users.
- Understanding of capabilities of various tools and development of solutions (e.g. multiscanner/multichannel approaches to cover gaps.
- Regular update of malware mitigation controls and adaptation to new attack methods/vectors.
- Regular monitor of antivirus tests^{74,75}.



3.3 Web-based attacks

Web based attacks are those that use web components as an attack surface. As web components we understand parts of the web infrastructure, such as web servers, web clients (browsers) content management systems (CMS) and browser extensions. In particular, under this threat category we subsume threats related to web server and web clients such as drive-by attacks, redirection, water-holing attacks, web browser and web server exploits, browser extension attacks abusing vulnerabilities and man-in-thebrowser-attacks. This threat is a discrete one to web application attacks that are merely concerned with the weaknesses in the attack surface offered by web applications, that is, applications that are based/run on web-based components. It is expected that in 2016 web attacks will continue increasing. However, for the first time after few years, they hold second position in the generic category of network attacks behind DDoS attacks¹⁸². At this point it is worth noticing that although classified as second by this very report – motivated by means of numbers – another reason for the high ranking of web-based attacks is because of the severe impact as malware installation vector²¹⁶. The latter is being considered as an equally important classification criterion.

In the reporting period we have assessed that:

- Improper operation (i.e. installation, configuration and maintenance) of CMSs seems to be a significant source of attacks to sites that have been developed with those CMSs. From the infected web pages, a big part seems to have been developed with WordPress (ca. 78%), Joomla! (ca. 14%) and Magento (ca. 5%)80. One main reason for these infections are outdated plugins used within these CMSs. WordPress had the lowest number of outdated extensions, whereas Magento had most of them. Joomla! was second. Interestingly enough, it seems that the reasons for outdated extensions are due to customizations and own developments and the fear of backwards compatibility. Top three infections have been the use of (PHP) backdoors, malware installation (spyware) and Search Engine Optimization (SEO) compromise⁸⁰.
- Drive-by downloads are still very high in the list of malware installation tools, right after e-mail/spam attachments²¹⁶. As opposed to water-holing attacks, drive-by is method for non-targeted malware distribution. Drive-by is the main method to distribute crimeware via manipulated web sites¹⁵⁶. To this extend, one can assume that the number of active drive-by download links may be found in most of the 270 million currently suspicious web sites⁸¹. Being the main tool for malware distribution, drive-by download toolkits are already available in the underground market for prices between 100 and 700\$ a month including 24/7 support²²⁴.
- Vulnerability of browsers and plugins play a significant role in attacking end points. As regards browser vulnerabilities, in 2016 it has been reported that Internet Explorer had the most, followed by Chrome and Safari and Mozilla²²⁴. As regards plugin vulnerabilities, there has been a strong increase in Adobe plugins (more than tripled) Apple plugins (more than tripled), while Chrome and ActiveX plugins were significantly reduced (to almost half)²²⁴. According to reports from end-point protection vendors 78% of web sites found to have vulnerabilities, of which ca, 15% were critical²²⁴.
- Watering hole (or water-holing) attacks are an infamous type of attack that belongs to the top concerns of security experts in an increasing fashion 163,82. Watering hole attacks are quite long in the

82 https://webroot-cms-

cdn.s3.amazonaws.com/4814/5954/2435/2016_cyberedge_group_cyberthreat_defense_report.pdf, accessed October 2016.

⁸⁰ https://sucuri.net/website-security/Reports/Sucuri-Website-Hacked-Report-2016Q1.pdf, accessed October 2016.

⁸¹ http://www-03.ibm.com/security/xforce/, accessed October 2016.



wild; they are using a compromised site to download malware to visitor's machines, eventually through an exploit kit⁸³. The victims are decoyed by means of spear-phishing attacks. To this extent, watering hole attacks are drive-by download attacks crafted for a specific victim group (i.e. developers, journalists, etc.) by eventually exploiting actual vulnerabilities. Watering hole attacks may possess remarkable sophistication by activating their injects only when the visitor's IP is in a certain range. This behaviour makes them difficult to trace and at the same time very targeted²²⁴.

- Malicious IPs / URLs are discrete addressable locations in the internet that are misused for malicious purposes. Such URLs may have been entirely crafted with malicious motives or may be legitimate IPs/URLs that have been hacked. As such, the number and nature of malicious URLs may vary significantly. At the time being, it is estimated that ca. 860 million bad URLs do exist¹⁷⁵. Though the number is large, in the first half of 2016 there is a big reduction in bad URLs of ca. 50%¹⁷⁵. This may be due to better web site protection measures and better control of domain name registration processes and usage. In 2016 a very useful resource for detecting malicious web sites for free has been found⁸⁴.
- A significant security protection used in securing interactions with web components is the SSL/TLS protocol. Though not directly relevant to web based attacks, web infrastructure components are the usual attack surface to abuse weaknesses of the encryption. To this extent, owners and users of web components need to be vigilant with regard to the maintenance and usage of those protocols and the versions of corresponding components. Despite providing secure encryption per se, the hacking is usually based on mismanaged and ill-maintained components with unpatched vulenrabilities²²⁴. The community will need to develop awareness about the importance of the trust chain in web infrastructure to maintain the strengths of SSL/TLS.

Observed current trend for this threat: increasing

Related threats: Malware, Spam, Botnets, Information Leakage, Data Breaches.

Authoritative Resources 2016: "WEBSITE HACKED TREND REPORT, 2016 - Q1", Sucuri⁸⁰, "Internet Security Threat Report Internet Report VOLUME 21, APRIL 2016", Symantec²²⁴, "2016 Cyberthreat Defence Report", Cyberedge Group⁸², "2016 Data Breach Investigations Report", Verizon²¹⁶.

Kill Chain:




Figure 6: Position of Web based attacks in kill-chain

Mitigation vector: The mitigation vector for this threat contains the following elements:

⁸³ https://www.symantec.com/content/en/us/about/media/pdfs/b-istr_18_watering_hole_edits.en-us.pdf, accessed October 2016.

⁸⁴ https://zeltser.com/lookup-malicious-websites/, accessed October 2016.



- Protection of end point from unpatched software containing known vulnerabilities.
- Avoidance of installation of malicious programs through potentially unwanted programs (PUPs).
- Monitoring of behaviour of software to detect malicious object, such as web browser plug-ins.
- Filtering web browser traffic to detect obfuscated web based attacks.
- Web address, web content, files and applications reputation solutions, blacklisting and filtering to establish risk-oriented categorization of web resources.
- Check application and web-browser settings in order to avoid unwanted behaviour based on default settings (esp. for mobile devices).
- Do not trust browser plugins unless they are from trusted source; follow relevant recommendations⁸⁵.

⁸⁵ https://www.enisa.europa.eu/publications/info-notes/malware-in-browser-extensions, accessed November 2016.



3.4 Web application attacks

Web application attacks are related to attacks against available web applications and web services. Certainly, such attacks have overlaps with web based attacks, as regards weaknesses and vulnerabilities of web infrastructure components: some web application attacks may be launched by abusing vulnerabilities or misconfiguration of web components, the infrastructure upon which web applications are running. It is worth mentioning that these attacks also include mobile apps, as they provide interfaces/APIs to web sources. Generally speaking, web application attacks have increased by ca. 15% in 2016 and are considered as the biggest threat to organisational security^{82,86}. Given the number of available application vulnerabilities this is quite natural; web applications are – in most cases – a publicly available asset that also constitutes an attack surface that can be easily challenged by threat agents. This explains why web applications have the biggest share in the causes for data breaches^{216,86}, while they play a lower role in the total number of incidents^{216,87}. Though not fully up to date, information about web application security can be found here⁸⁹. Some interesting web hacking methods can be found here⁸⁹.

In the reporting period we have assessed that:

- Few of the analysed reports indicate main web application attack methods. We consider this as very useful information by means of potential protection measures to consider for their mitigation. In the following list, assessed web application attack methods are mentioned in terms of frequency of appearance: Local File Inclusion⁹⁰ (LFI), SQL injection (SQLi), Cross Site Scripting (XSS), Remote File Inclusion⁹¹ and PHP injection⁹². These attack methods come in addition to improper input, prediction of resource allocation, directory indexing and session manipulation⁸⁶. Finally, useful technical information on web hacking has been also found, explaining techniques related to particular technical environments⁹³.
- Obviously, attackers of web applications prefer to run their campaigns anonymously. In this way, attackers would like to erase their trails and impede attribution. In the reporting period, we have seen an increase in the use of anonymity mechanisms for web application attacks¹⁰³ (just as it is the case with other types of attacks, e.g. DDoS). It has been reported that approx. one third of web application attacks have been performed by VPN or proxy¹⁰³. Such attacks have been performed by ca. 20% of the IPs used for web application attacks. This indicates a clear trend towards efficient usage of anonymization services to attack web applications. It is very interesting to note that ca. 70% of anonymized web application attacks have the US as origin¹⁰³.
- It has been reported that the top five most vulnerabilities for web application components are: transport layer weaknesses⁹⁴, information leakage through insufficient information protection in runtime and transfer, Cross Site Scripting (XSS), weaknesses leading to content spoofing and weaknesses of credentials leading to successful brute force attacks⁸⁶. It is interesting to observe that

⁸⁶ https://www.whitehatsec.com/info/website-stats-report-2016-wp/, accessed October 2016.

⁸⁷ http://www-01.ibm.com/common/ssi/cgi-bin/ssialias?htmlfid=SEJ03320USEN, accessed October 2016.

⁸⁸ http://www.webappsec.org/, accessed October 2016.

⁸⁹ http://null-byte.wonderhowto.com/how-to/hack-like-pro-hack-web-apps-part-6-using-owasp-zap-find-vulnerabilities-0168129/, accessed October 2016.

⁹⁰ http://hakipedia.com/index.php/Local_File_Inclusion, accessed October 2016.

⁹¹ http://projects.webappsec.org/w/page/13246955/Remote%20File%20Inclusion, accessed October 2016.

⁹² https://www.owasp.org/index.php/PHP_Object_Injection, accessed October 2016.

⁹³ https://www.whitehatsec.com/blog/top-10-web-hacking-techniques-of-2015/, accessed October 2016.

⁹⁴ http://www.sueddeutsche.de/digital/drown-angriff-it-forscher-knacken-ein-fuenftel-aller-sicheren-webseiten-1.2886536, accessed October 2016.



brute force and transport layer attacks (in particular SSL/TLS) seem to be omnipresent also outside web application attack¹⁸² (i.e. via web based attacks and denial of service attacks respectively). Especially with combination of weak password, brute force seems to be an important role in data breaches.

- It is interesting to have a look at the remediation level achieved by web application operators for various vulnerabilies⁸⁶. This information provides valuable insight into the level of protection implemented and makes clear which is attack surface is more likely to be subject of attacks. In the time period between 2013 and 2015, top five highest remediation levels have been achieved for: transport layer protection (ca. 60%), input validation/handling (ca. 60%), Cross Site Scripting (XSS) (ca. 55%), Predictable Resource Allocation (ca. 55%) and Directory Indexing (ca. 53%). Five lowest remediation rates have been reported for: Insufficient Password Protection, Brute Force, Cross Site Request Forgery, Session Management and Abuse of Functions (mitigation levels ca. 20-30%). Summarizing, this means that the exposure through existing web application remediation levels is quite high and has remained more or less unchanged in the last 3-4 years. This will remain an area where we will see a lot of successful attacks with all possible consequences.
- Industry sector assessed exposure rates of web applications are very interesting. They are a very good generic means of assessing the risk level of web applications for various sectors. Going from the less vulnerable to the most vulnerable sectors per web application exposure, we find Media/Entertainment (ca. 44%), Insurances (ca. 44%), Energy (ca. 47%) and Banking (ca. 50%). At the low end one finds IT-Sector (ca. 66%), Food (ca. 60%) and Manufacturing (ca. 60%). These levels show clearly that the exposure level, especially for sectors of high monetization (i.e. banking) are still quite high. Moreover, given IoT and Industry 4.0 initiatives in manufacturing 95, one can characterize available web application security levels as unacceptable (in particular given the criticality of those areas).
- Comparing the above assessment with the registered web application incidents¹⁰³ we see the following picture: Retail (ca. 40%), Hotel and Travel (ca. 21%), Financial Sector (ca. 11%), Media/Entertainment (ca. 5%) and Public Sector (ca. 5%). While the emergence of Brazil as a target may be related with the hosting of the Olympic Games, retail and financial sector incidents may be related to the strong motive of monetization surfaced in 2016.
- In the reporting period, the top five countries that were sources of web application attacks were ¹⁰³: Brazil (ca. 25%), US (ca. 23%), Germany (ca. 9%), Russia (ca. 7%) and China (ca. 4%). Looking at the target of web application attacks we find at the top five positions: US (ca. 64%), Brazil (ca. 10%), UK (ca. 6%), India (ca. 4%) and Canada (ca. 4%).

Observed current trend for this threat: increasing

Related threats: Malware, Spam, Botnets, Information Leakage, Data Breaches.

Authoritative Resources 2016: "Web Applications Security Statistics Report 2016", WhiteHat Secucrity⁸⁶, "State of the Internet / Security: Q2 2016 Report on DDoS & Web App Attack Trends", Akamai¹⁰³.

Kill Chain:

⁹⁵ http://www.ibm.com/internet-of-things/iot-news/announcements/industry-4.0/, accessed October 2016.



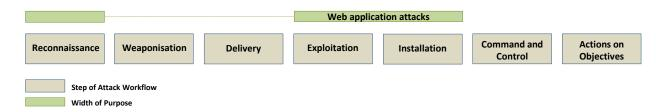


Figure 7: Position of Web application attacks in kill-chain

Mitigation vector: The mitigation vector for this threat contains the following elements:

- Formulation of security policies for the development and operation of applications.
- Use of authentication and authorization mechanisms with a strength corresponding to the state-of-the-art.
- Installation of Web application firewalling (WAF)⁹⁶.
- Performance of traffic filtering to all relevant channels (web, network, mail).
- Performance of input verification.
- Deployment of bandwidth management.
- Performance of regular web application vulnerability scanning and intrusion detection.

⁹⁶ http://www.darknet.org.uk/2015/11/modsecurity-open-source-web-application-firewall/, accessed November 2015.



3.5 **Denial of Service**

In the reporting period denial of service (DoS) has delivered an impressive presence: it is the threat right on the intersection point of two main aims in cyber-space: monetizing malicious activities and cyber-crime-as-a-service. Together with botnets, DoS has been the main instrument that led to extortion, service and infrastructure tango-downs⁹⁷ and finally data breaches. An attack with bandwidth of ca. 1 TB has come in September⁹⁸ to materialize the expectations of last year's predictions about the feasibility of this size of attacks. An alarming point regarding this attack was the efficiency in infection of huge network of simple IoT devices with the corresponding DDoS Trojan⁹⁹ and orchestrating the attack¹⁰⁰. A repeated massive attack of this kind has been executed shortly after, impacting big web sites worldwide¹⁰¹. Moreover, of great concern is the fact that an attack of this magnitude may become a serious threat for the entire internet¹⁰². Albeit these events of symbolic nature, during 2016 cyber-criminals have used DDoS as a main channel to launch attacks in a repeated manner. Through optimization of packet-per-bandwidth ratio, reflection and obfuscation, the effects of DDoS have been one of main security challenges. In all kinds of systems and sectors we have seen in 2016 increased number of DDoS attacks¹⁰³.

In the reporting period we have assessed that:

- Web browser impersonators have been the most frequent DDoS bots (45%)¹⁰⁴. It is worth noting the level of advancement in obfuscation capabilities of attacks to (web) applications: 36 % of application attacks pass existing protection on standard security challenges such as cookies and JS footprint¹⁰⁵. This is a significant increase from ca. 6% that has been assessed last year¹⁰⁴.
- Single vector attacks continue to prevail with ca. 50% of all attacks. This was due to the increase of NTP reflection¹⁰⁶ that had created single vector attacks. Moreover, in the largest attack this year single vector direct traffic (generic routing encapsulation (GRE) data packets, a communication protocol used to establish a direct, point-to-point connection between network nodes), was rather the method of big attack to Krebs' web site⁹⁹.
- Network traffic created by large scale DDoS attacks¹⁰⁷ may cause connectivity problems in internet and/or lead to unavailability of important services, both of DDoS security providers¹⁰² and ISPs. Albeit DDoS protection service providers are an effective solution, a cascade of security measures including ISPs is considered as more effective. Through implementation of relevant controls at the level of ISPs, a significant mitigation of DDoS can be achieved¹⁰⁸ (see also mitigation measures below).

⁹⁷ http://metropolitan.fi/entry/ddos-attack-halts-heating-in-finland-amidst-winter, accessed November 2016.

⁹⁸ http://www.techradar.com/news/internet/here-s-how-security-cameras-drove-the-world-s-biggest-ddos-attack-ever-1329480, accessed October 2016.

⁹⁹ http://news.softpedia.com/news/source-code-of-ddos-botnet-that-attacked-krebs-released-by-its-author-508864.shtml, accessed October 2016.

http://www.techradar.com/news/internet/here-s-how-security-cameras-drove-the-world-s-biggest-ddos-attack-ever-1329480, accessed October 2016.

¹⁰¹ https://www.rt.com/news/363642-websites-outage-ddos-attack/, accessed October 2016.

¹⁰² http://arstechnica.com/security/2016/09/why-the-silencing-of-krebsonsecurity-opens-a-troubling-chapter-for-the-net/, accessed October 2016.

¹⁰³ https://content.akamai.com/PG6852-q2-2016-soti-security.html, accessed October 2016.

¹⁰⁴ https://www.incapsula.com/ddos-report/ddos-report-q1-2016.html, accessed October 2016.

¹⁰⁵ https://www.incapsula.com/blog/banishing-bad-bots.html, accessed October 2016.

¹⁰⁶ https://www.incapsula.com/ddos/attack-glossary/ntp-amplification.html, accessed November 2016.

¹⁰⁷ http://www.scmagazineuk.com/ovh-suffers-11tbps-ddos-attack/article/524826/, accessed October 2016.

¹⁰⁸ http://security.stackexchange.com/questions/134767/how-can-isps-handle-ddos-attacks, accessed October 2016.



- In 2016, the trend of increased number of multi-vector attacks continues¹⁰⁴. Depending on the reported sample and sectors covered, multi-vector attacks account for ca. 35-50% of all attacks. This is an increase of ca. 10% in this year. This trend is an indication for more efficient botnets (called hybrid) that are in the position to create attacks ranging from single to multiple vectors¹⁰³, in particular for large scale attacks (i.e. over 300Gbps).
- At the beginning of 2016, we have seen DDoS attacks being used as an extortion attempts, that is, a pressure medium for monetization^{109,110}. This is a shift in DDoS motive, moving from activist disruptions to direct monetization. As such, this trends follows contemporary shift of motives noticed in 2016 with monetization ranking at first position²¹⁶.
- Continuing last year's trend, in 2016 DDoS is a main item in underground markets. In this year' prices have gone from ca. 25-30\$ an hour down to 5\$, turning thus DDoS to a commodity that is affordable for virtually everyone¹¹¹.
- A remarkable event in DDoS business is considered to be the publication of source code of Mirai DDoS Trojan, the malware that has been used to attack the web site *Krebs on Security*. It has been assessed that, while this movement might aim at hampering the work of law enforcement, it opens new avenues for the creation of DDoS bots based on simple devices 112,113.
- Another remarkable trend in DDoS attacks is the continuous increase of Mpps (Mega packets per second) within relatively low-bandwidth network layer attacks¹⁰⁴. Albeit using low-bandwidth, such attacks are performed at an extremely high speed, thus challenging the forwarding capabilities of network devices (i.e. switches). This equals a denial of service for legitimate users of those devices.
- Following the network layer attack trend, application attacks increased approx. 30%¹⁰³. The most popular attack vectors are Local File Inclusion (LFI) and SQL-injection (SQLi), as they account for ca. 88% of the entire traffic. From the registered application attacks, ca. one third goes through anonymization service (Proxy/VPN)¹⁰³. Moreover, an increase in frequency of repeated attacks to targets has been assessed¹⁰⁴ (from ca. 25% of targets last year to ca. 30% in 1Q 20160). Similarly, the duration of the attacks also increase from last year.
- The geography of DDoS is interesting. Firstly it varies for network layer and application attacks: while China (ca. 50%), US (ca. 17%) and Taiwan (ca. 5%) top network layer attacks, Brazil (ca. 25%), US (ca. 23%) and Germany (ca. 9%) are top three application attack sources. Respectively, victims of network attacks are Gaming Industry (ca. 55%), Software & Technology (ca. 25%) and Financial Services (ca. 5%); application attacks target Retail (ca. 43%), Hotel & Travel (ranging from ca. 10-20%) and Financial Services (ca. 12%)¹⁰³. In general it has been assessed¹¹⁴ that 73% of all organisations have suffered a DDoS attack, of which 85% have surfaced multiple attacks.

¹⁰⁹ http://www.databreachtoday.com/cyber-extortion-fighting-ddos-attacks-a-8828, accessed October 2016.

¹¹⁰ https://hacked.com/report-ddos-attacks-are-becoming-extortion-attempts-rather-than-activist-disruptions/, accessed October 2016.

http://www.computerweekly.com/news/450296906/DDoS-attacks-openly-on-offer-for-5-an-hour-researchers-discover?utm_content=recipe7&utm_medium=EM&asrc=EM_ERU_57944770&utm_campaign=20160527_ERU%20Tr ansmission%20for%2005/27/2016%20(UserUniverse:%202080202)_myka-reports@techtarget.com&utm_source=ERU&src=5514617, accessed October 2016.

http://news.softpedia.com/news/source-code-of-ddos-botnet-that-attacked-krebs-released-by-its-author-508864.shtml, accessed October 2016.

¹¹³ http://securityaffairs.co/wordpress/51868/malware/mirai-botnet-source-code.html, accessed October 2016.



- In many cases, DDoS attacks are "smokescreens" for other types of attacks. A study¹¹⁴ has indicated that virus infection (ca. 46%), malware activation (ca. 37%), network compromise (ca. 25%), loss of customer trust (ca. 23%) and customer data theft (ca. 21%) are the top five actual objectives behind the DDoS attack.
- Given the level of attention DDoS attacks have reached in autumn 2016, both the US government¹¹⁵ and the EU¹¹⁶ have announced/channelled activities regarding minimum security levels for IoT devices / devices that may be connected to the internet. Given the impact of these DDoS attacks, it is expected that the issue will attract the attention of more governmental / public actors.

Observed current trend for this threat: increasing

Related threats: Botnets, Malware, Web Application Attacks, Web Based Attacks, Phishing, Spam, Information Leakage.

Authoritative Resources 2016: "State of the Internet / Security: Q2 2016 Report on DDoS & Web App Attack Trends", Akamai¹⁰³, "Global DDoS Threat Landscape Q1 2016", IMPERVA INCAPSULA¹⁰⁴, "Arbor Networks 11th Annual Worldwide Infrastructure Security Report", Arbor Netorks¹¹⁹, "Worldwide DDoS Attacks & Protection Report", Neustar¹¹⁴.

Kill Chain:



Figure 8: Position of Denial of Service in the kill-chain

Mitigation vector: The mitigation vector for this threat contains the following elements (e.g. see also¹¹⁷):

- Creation of a DoS/DDoS security policy including a reaction plan to detected incidents.
- Use of ISPs who implement DDoS protection measures¹¹⁸.
- Consideration of using a managed solution for DDoS protection.

¹¹⁴ https://hello.neustar.biz/2016 2h ddos report security lp.html, accessed October 2016.

¹¹⁵ http://uk.reuters.com/article/us-usa-cyber-devices-idUKKCN12P047, accessed October 2016.

¹¹⁶ https://www.euractiv.com/section/innovation-industry/news/commission-plans-cybersecurity-rules-for-internet-connected-machines/, accessed October 2016.

¹¹⁷ https://securityintelligence.com/hacktivism-fearmongering-or-real-threat/, accessed November 2016.

http://security.stackexchange.com/questions/134767/how-can-isps-handle-ddos-attacks, accessed November 2016.



- Selection of a technical DoS/DDoS protection approach (e.g. Firewall based, Access Control Lists (ACLs), Load-balancer, IPS/WAF, Intelligent DDoS mitigation systems (IDMS) at network perimeter, Cloud-based DDoS mitigation service²¹⁶, etc.)¹¹⁹.
- Assessment and documentation of roles of all third parties involved in the implemented protection DoS/DDoS approach. Regular test of reaction time and efficiency of involved roles.
- Establishment of interfaces of implemented solution with company operations to collect and process information from DoS/DDoS protection and incidents.
- Regular reassessment needs and checking of effectiveness of implemented controls, as well as new developments.
- Development of preparedness for identifying attacks that happen under the cover of DDoS. An intrusion prevention system (IPS) is the basis for the identification of other intrusion attempts.

 $^{^{119}\} https://www.arbornetworks.com/images/documents/WISR2016_EN_Web.pdf,\ accessed\ November\ 2015.$



3.6 Botnets

Being the work-horse of adversaries, botnets continued being a major tool for manifold attacks in 2016. Their role is enforced and their use increased, yet with an even higher maturity, complexity - by means of obfuscation techniques used - and efficiency. A notable fact about botnets is their "resilience": in 2016, Necrus a botnet that has been taken down in October 2015 has been revived by demonstrating impressive activity in high-volume spam campaigns¹²⁰. Unfortunately, this fact comes to turn true predictions about the effectiveness of botnet take-downs¹²¹. Nonetheless, the high level of cooperation that led to these successful takedowns is certainly the right direction on order to surface cyber-crime¹²², while it can also lead to durable extinction of botnets from the threat landscape¹²³. Moreover, such cooperation will lead to activities that may cause to attributions regarding other cyber-threats. Seen in relation to relevant US regulation act¹²⁴, this might be a successful/viable mitigation option. All in all, the trend of the year 2016 in the area of botnets was the rise of IoT botnets¹²⁵, in particular for DDoS attacks. Just as it was the case with mobile platforms some years ago, it seems that IoT will be the next platform to which cyber threats will be migrated to. As it is the case for most of cyber-threats, botnet activity in 2016 had monetization as main driver (see assessment below).

In the reporting period we have assessed that:

- Main botnet types observed that also have a lion's share in C&C activities are botnets for spam and malware distribution¹²⁶, botnets for DDoS campaigns¹²⁷, ad-fraud botnets^{128,129}, and, though in the minority, some dedicated, allegedly high capability botnets¹³⁰. It is interesting that botnets are flexible/multiuse tools hence allowing for interchangeable roles, i.e. malware bots may create DDoS bots, other spam bots or other dedicated bots¹³¹, and so on. And some support multitenant functions¹³² that allow them to be used within cyber-crime-as-a-service platforms.
- It is impressive to see the techniques used by botnets to fool security controls such as spam filtering. High-speed spam volumes have achieved passing spam filters, achieving thus a significant increase in spams passing updated filters¹³³. As another detection relevant item, advances have been observed in C&C communication: in order to evade detection, zombies communicated via twitter or internet Relay

¹²⁰ http://securityaffairs.co/wordpress/51759/cyber-crime/necurs-botnet-resurrection.html, accessed October 2016.

¹²¹ http://www.scmagazineuk.com/botnet-takedowns-are-they-worth-it/article/428021/, accessed October 2016.

https://www.botconf.eu/wp-content/uploads/2015/12/OK-K01-Margarita-Louca-Botnet-takedowns-cooperation.pdf, accessed October 2016.

¹²³ http://arstechnica.com/security/2016/04/researchers-help-shut-down-spam-botnet-that-enslaved-4000-linux-machines/, accessed October 2016.

https://cdt.org/blog/all-bots-must-die-how-a-new-senate-bill-to-combat-botnets-could-put-privacy-at-risk/, accessed October 2016.

¹²⁵ https://threatpost.com/iot-botnets-are-the-new-normal-of-ddos-attacks/121093/, accessed October 2016.

¹²⁶ https://www.fireeye.com/blog/threat-research/2016/01/dridex_botnet_resume.html, accessed October 2016.

http://www.darkreading.com/endpoint/another-iot-dominated-botnet-rises-with-almost-1m-infected-devices/d/d-id/1326776, accessed October 2016.

¹²⁸ http://adage.com/article/digital/ana-report-7-2-billion-lost-ad-fraud-

^{2015/302201/?}utm campaign=SocialFlow&utm source=Twitter&utm medium=Social, accessed October 2016.

¹²⁹ https://labs.bitdefender.com/2016/05/inside-the-million-machine-clickfraud-botnet/, accessed October 2016.

¹³⁰https://www.forcepoint.com/sites/default/files/resources/files/report_jaku_analysis_of_botnet_campaign_en_0.p df, accessed October 2016.

¹³¹ https://www.arbornetworks.com/blog/asert/lizard-brain-lizardstresser/, accessed October 2016.

¹³² https://www.incapsula.com/blog/botnet-landscape-social-graph-analysis.html, accessed October 2016.

¹³³ http://blog.talosintel.com/2016/09/the-rising-tides-of-spam.html, accessed October 2016.



- Chat (IRC) as channels^{134,135}. Finally, almost 18% of application layer DDoS bots were in the position to overcome cookie and Java Script challenges, when mimicking legitimate user browsers to attack an application. This is a sharp increase from last year's 7%¹⁰⁴.
- We have seen botnets that were taken down are again re-established by their operators, or they are taken over by other criminals. This is a known issue that is being controversially discussed in the cyberdefence community^{136,164}. So we have seen again Kelihos being active in the wild, despite its 2 takedown campaigns that have been achieved through international cooperation^{137,138}. Similarly, in the reporting period the operation of Ramnit botnet has been re-established after its takedown on February 2015^{139,140}. The same is holds true for the Nectus botnet¹⁴¹. It seems that the code base of recurring botnet instances has gone through various improvements, as stated below, at the example of a DDoS malware disclosure, it looks as if botnet source code be shared among various cooperating adversaries.
- It is remarkable that botnets are also used by high capability threat agents to target particular profiles of victims. In the reporting period the botnet Jaku has been detected and analysed by researchers ¹³⁰. These target group specific botnets are a significant threat to targeted organisations. In the Jarku case, for example, these were international organisations, NGOs, Engineering Companies, Academics, Scientists and Government Employees. Given ca. 19.000 victims and the nature of the organisations hit, it becomes apparent how big the impact of such botnets might be.
- In 2016, the botnet defence community has observed some time windows of inactivity of the largest botnets worldwide. This has triggered quite some discussions about the reasons of such phenomena¹⁴², while the question of how such a large infrastructure can be brought down has not been answered¹⁴³. There are speculations of whether this was due to some arrests or if the operators have just updated their infrastructure to evade detection by law enforcement. Later, some very comprehensive analysis of code has shown that Dridex implements API obfuscation that hides interaction and concludes that a new obfuscation method with encryption has been installed¹⁴⁴.
- Besides the use case of direct monetization of botnet infrastructures, they are also increasingly offered by means of DDoS-as-a-Service in various underground for a. In the reporting period the prices for botnet rentals have dropped significantly. One hour DDoS that costed last year ca. 25-30\$ is now

¹³⁴ http://www.welivesecurity.com/2016/08/24/first-twitter-controlled-android-botnet-discovered/, accessed October 2016.

¹³⁵ https://www.wordfence.com/blog/2016/08/hacking-wordpress-botnet/, accessed October 2016.

¹³⁶ http://www.darkreading.com/endpoint/lessons-learned-from-the-ramnit-botnet-takedown/a/d-id/1320861, accessed October 2016.

¹³⁷ https://en.wikipedia.org/wiki/Kelihos_botnet, accessed October 2016.

¹³⁸ https://www.malwaretech.com/2016/08/significant-increase-in-kelihos-botnet-activity.html, accessed October 2016.

¹³⁹ https://nakedsecurity.sophos.com/2015/02/27/europol-takedown-of-ramnit-botnet-frees-3-2-million-pcs-from-cybercriminals-grasp/, accessed October 2016.

¹⁴⁰ http://www.securityweek.com/ramnit-banking-trojan-resumes-activity, accessed October 2016.

¹⁴¹ http://securityaffairs.co/wordpress/51759/cyber-crime/necurs-botnet-resurrection.html, accessed October 2016.

http://www.securityweek.com/dridex-locky-attacks-inactive-after-necurs-botnet-disruption, accessed October 2016.

¹⁴³ https://motherboard.vice.com/read/one-of-the-worlds-largest-botnets-has-vanished, accessed October 2016.

https://securityintelligence.com/protected-api-calls-and-string-constants-looting-dridexs-candy-box/, accessed October 2016.



- available for ca. 5\$. Given the DDoS botnet advances, higher bandwidths are also available. A comprehensive analysis of botnet rental sector can be found here¹⁴⁵.
- Although there is evidence that cyber-criminals exchange source code, in the reporting period we have seen a public dumping of the malware that had created an IoT botnet¹¹³. Besides having the immediate effect of obfuscating law enforcement, such activities may drastically affect the prospective threat landscape as they open the possibility of creating other bots based on this malware¹⁴⁶.
- Botnet geography indicates that China tops top 10 countries with suspicious IPs. Though China is far ahead (ca. 90% of IPs), it is followed by US, Vietnam, Taiwan and India¹⁴⁷. In EMEA, the development of botnets reported¹⁴⁸ indicates that Turkey, Italy and Hungary top the list, while Istanbul, Ankara and Rome top the cities with the highest botnet density. An interesting online tool available can be found here¹⁴⁹. Interestingly, most botnet C&C servers are located in US (ca. 3%), Germany (ca. 12%), Russia (4%), Netherlands (4%) and France (3%)¹⁸² (top 5).

Observed current trend for this threat: increasing

Related threats: Malware, Web Application Attacks, Web Based Attacks, DDoS attacks, Spam, Information Leakage, Phishing.

Authoritative Resources 2016: "Global DDoS Threat Landscape Q1 2016", IMPERVA INCAPSULA¹⁰⁴, McAfee Labs, Threats Report, September 2016", McAfee¹⁸², "Analysis of a botnet campaign", Forcepoint¹³⁰.

Kill Chain:



Figure 9: Position of Botnets in the kill-chain

Mitigation vector: The mitigation vector for this threat contains the following elements:

- Installation and configuration of network and application firewalling.
- Performance of traffic filtering to all relevant channels (web, network, mail).
- Installation and maintenance of IP address blacklisting.
- Performance of Botnet Sinkholing¹⁵⁰.

¹⁴⁵ https://blog.radware.com/security/2016/07/malware-and-botnet-attack-services-found-on-the-darknet/, accessed October 2016.

¹⁴⁶ http://fortune.com/2016/10/03/botnet-code-ddos-hacker/, accessed October 2016.

¹⁴⁷ botnet-tracker.blogspot.com/, accessed October 2016.

¹⁴⁸ http://securityaffairs.co/wordpress/51968/reports/botnets-geography.html, accessed October 2016.

http://www.trendmicro.com/us/security-intelligence/current-threat-activity/global-botnet-map/index.html, accessed October 2016.

¹⁵⁰ http://la.trendmicro.com/media/misc/sinkholing-botnets-technical-paper-en.pdf, accessed October 2015.



- Performance of updates in a regular basis in orchestration with vulnerability management.
- Orchestration of controls both at host and network level as described in this resource¹⁵¹.
- A standard for invalid traffic detection methods has been developed¹⁵². Accredited organisations may support in detection and filtering of fraudulent traffic¹⁵³.

¹⁵¹ https://www.shadowserver.org/wiki/pmwiki.php/Information/BotnetDetection, accessed November 2015.

http://mediaratingcouncil.org/GI063015_IVT%20Addendum%20Draft%205.0%20(Public%20Comment).pdf, accessed November 2016.

¹⁵³ https://www.whiteops.com/press-releases/white-ops-mrc-accreditation, accessed November 2016.



3.7 Phishing

Phishing in a cyber-threat that is present in many attack vectors. In the reporting period, the use of phishing has been intensified. Yet not necessarily increased by numbers, this trend has been manifested by means of a better quality and better methods to target victims¹⁸¹. As regards human targets, phishing has continued abusing information found in social media¹⁵⁴. In the reporting period phishing had a significant involvement within ransomware campaign. These had increased reportedly by ca. 800% in first quarter 2016 compared to last quarter of 2015¹⁵⁵. This rate may be explained with the increase of unique phishing sites by 61%, reported for the second quarter of 2016 by APWG¹⁵⁶. Moreover, it is noticeable that phishing has successfully reached the executive level: phishing based CEO fraud based on has caused significant losses to companies¹⁵⁷. Such attacks are performed either by taking over executive's mail accounts through phishing, or by directly phishing employees with faked mails from the CEO¹⁵⁸.

In the reporting period we have assessed that:

- One of the main concerns of phishers is to try to bypass security measures at victim's destination. This
 is mainly attempted by trying to place their campaigns on legitimate, highly reputable domains. In
 those cases the phishing content or the malware itself is uploaded on hacked legitimate web site¹⁵⁹
 (technique also known as water-holing). By using legitimate pages, attackers avoid getting their
 phishing pages blacklisted. While these techniques are used for more targeted campaigns, phishers
 use also bulk mailings of low-sophistication phishing messages directed to massive user segments.
- Another trend observed in 2016 is the combination of phishing with intelligence that has been gained through social media. Besides spreading phishing messages to a certain target group, attackers have collected information from social media regarding behaviours, for example about their jobs, habits and organisational structures²²⁴. It is expected that attacks on multiple levels of victim's life are going to increase in the future, in particular when breached information from IoT is being taken into account. In addition, the security community should concentrate to potentially important incidents which, although they do not attract media attention, might be detrimental for users¹⁶⁰.
- Measured user behaviour in coping with phishing messages is indicative for the success rates of this threat. 30% of the messages have been opened by the recipients on the average. 12% of the recipients have clicked the attached malware/link and have thus caused an infection in their system²¹⁶. It is interesting that both numbers seem to be bigger than in previous years, a fact that is quite worrying given that one would expect that users should have been more vigilant. The explanation may be the higher efficiency achieved by phishers given advancements in fooling people.
- It has been reported that phishing is declining since 2013²²⁴. Nonetheless, targeted phishing (spear phishing) campaigns have increased by 55% in 2015. Together with infection rates attributed to

companies/?utm_source=Subs&utm_campaign=851e26b20d-

¹⁵⁴ http://www.itproportal.com/news/social-media-still-an-important-tool-for-phishing/, accessed October 2016.

¹⁵⁵ http://www.infosecurity-magazine.com/news/ransomware-sends-phishing-volumes/, accessed October 2016.

¹⁵⁶ https://docs.apwg.org/reports/apwg_trends_report_q2_2016.pdf, accessed October 2016.

¹⁵⁷ https://krebsonsecurity.com/2016/04/fbi-2-3-billion-lost-to-ceo-email-scams/, accessed October 2016.

¹⁵⁸ https://lifars.com/2016/07/email-scammers-stealing-billions-from-american-

CyberNews_July_28&utm_medium=email&utm_term=0_a931d19921-851e26b20d-342302245, accessed October 2016.

¹⁵⁹ https://kasperskycontenthub.com/securelist/files/2016/08/Spam-report_Q2-2016_final_ENG.pdf, accessed October 2016.

¹⁶⁰ http://uk.reuters.com/article/us-johnson-johnson-cyber-insulin-pumps-e-idUKKCN12411L, accessed November 2016.



phishing messages, phishing is rather a concern of increasing significance. It demonstrates that when intelligence about the victim group profile is taken into account, much higher impact can be achieved by notably less attack volumes¹⁸¹. Hence, while phishing has played an important role in some other threats, it has declined in general. As reasons for this decline one can recognise the efficiency of antiphishing measures and the increase of phishing quality (i.e. more targeted phishing attacks).

- Some interesting figures regarding phishing "demographics" are: the number of unique brands attacked are around 400, for which ca. 350-400 URLs per brand have been used¹⁵⁶. Microsoft (ca. 8%), Facebook (ca. 8%) and Yahoo (ca. 7%) are the top three organisations mentioned in phishing messages¹⁵⁹. Expectedly, financial organisations have the lions share in phishing topics (ca. 42%, increased by 2%). Finally, spear phishing has targeted increasingly small companies (1-250 employees), while share of large and medium sized companies has been reduced^{224,161}. It is believed that this trend will continue in the near future. Surveys show that phishing is at the third position of most damaging threats¹⁶².
- Interesting numbers regarding the geography of phishing include the top 5 countries hosting phishing web site: US, Belize, Hong Kong, Belgium, and UK¹⁶³. The geography of phishing victims include China (ca. 20%), Brazil (ca. 18%), Algeria (ca. 14%), UK (ca. 13%) and Australia (ca. 12,5%). It is worth mentioning, that the Olympic Games in Brazil have been one of the topics of phishing messages that has led to having Brazil at the second rank. Top five attachment types of spear phishing attacks have been: .doc (ca. 40%), .exe (ca. 17%), .src (ca. 14%), .xls (ca. 6%) and .bin (ca. 5%)²²⁴.
- We believe that the significant ransomware activity in 2016 will affect the phishing statistics, as phishing was a tool also for infection with ransomware. Moreover, the irregularities observed in the operation of large spam botnets in June/July¹⁶⁴ this year will also affect the phishing landscape. This is an indicator on how dependent are cyber-threat to each other.

Observed current trend for this threat: stable, slightly decreasing

Related threats: Malware, Spam, Botnets, Information Leakage, Data Breaches.

Authoritative Resources 2016: "SPAM AND PHISHING IN Q2 2016", Kaspersky¹⁵⁹, "Phishing Activity Trends Report 2nd Quarter 2016", APWG¹⁵⁶, "Internet Security Threat Report Internet Report VOLUME 21, APRIL 2016", Symantec²²⁴, "Forcepoint 2016 Global Threat Report", Forcepoint¹⁶³.

Kill Chain:

https://www.symantec.com/content/dam/symantec/docs/infographics/istr-attackers-strike-large-business-en.pdf, accessed October 2016.

http://blogs.splunk.com/2016/06/29/detecting-and-responding-to-the-accidental-breach/, accessed October 2016

¹⁶³ https://www.forcepoint.com/resources/reports/forcepoint-2016-global-threat-report, accessed October 2016.

¹⁶⁴ https://www.malwaretech.com/2016/06/whats-happening-with-necurs-dridex-and.html, accessed October 2016.





Figure 10: Position of phishing in the kill-chain

Mitigation vector: The mitigation vector for this threat contains the following elements:

- Implementation of awareness training targeted to phishing.
- Performance of secure gateway e-mail-filtering.
- Performance of sender identity and DNS verification.
- Detection and deletion of malicious attachments.
- Scan received and clicked URLs upon malicious characteristics.
- Implementation of fraud and anomaly detection at network level both inbound and outbound 165,166.
- Implementation of multiple controls (including two factor authentication) for critical financial transactions.

¹⁶⁵ https://www.ncbi.nlm.nih.gov/pmc/articles/PMC4701335/, accessed November 2016.

¹⁶⁶ https://eprint.iacr.org/2016/040.pdf, accessed November 2016.



3.8 **Spam**

Spam is the main means for the transport of malware and malicious URLs. This payload is "wrapped" accordingly in the form of spam messages and phishing messages¹⁶⁷. Spam is mainly distributed by large spam botnets, that is, devices that are taken over and form large network of zombies adhering to C&C servers. Following the trends of botnets (see also section 3.6), these networks consist of user devices of all kinds and servers including virtual ones. Spam reduces continuously since 2013, going down from ca. 85% to ca. 55% of the entire mail volume¹⁵⁹. In June 2015, spam rates felt under 50% for the first time since 2003²²⁴! Though continuously reducing, spam flourishes as attack vector; and this is not a contradiction: as phishing messages sent as spam are the most often initial steps of successful attacks. In other words, although reduced in numbers, spam has gained in quality by combining information to fool victims most efficiently, i.e. social phishing, vulnerability scanning¹⁶⁸, better obfuscation of messages to evade spam filtering¹³³, etc. Albeit spam reduction, spam messages sent per e-mail still remain to be the most frequently used channel by cyber-criminals to reach their victims^{224,176}.

In the reporting period we have assessed that:

- As every year, spam campaigns piggyback with international events drawing the attention of many
 victims: in this year Euro 2016 Football Tournament, Olympic Games in Brazil and US elections. In the
 former, spammers have lured victims with face lottery prizes allowing to watch the game live. In case
 of the US elections, spammers offered potential victims tips and tricks to get rich just as Trump did¹⁵⁹.
- Besides important international events, subjects covered by spams this year were: invoices of fake orders/transactions, bills from utility provider, notifications from post office about shipment delivery, message concerning tax refund, as well as fake credit card rewards¹⁸². It is worth mentioning, that as regards spam payload, ransomware Trojans hold the first position of ca. 20% of the entire spam¹⁵⁹. Ca. 70-80% of spam messages are below 2KB, with the rest being between 2 and 50 KBs¹⁵⁹.
- In 2016, the "snowshoe" spam method has been increasingly used ²²⁴. In such a spam campaign, massive amounts of spam are sent out to a wide IP range. This reduces the efficiency of spam filters and identification of IP reputation. It is worth mentioning that such techniques "match" developments assessed in botnets and denial of service attacks where large packets and requests per second (pps or rps) have been encountered ¹⁶⁹. In this way, security controls installed in the perimeter can be made void. Another obfuscation method that has been observed in 2015 and continues in 2016 is the use of alphanumeric symbols UTF-8 characters to encode malicious URLs and thus evade detection ¹⁵⁹.
- Spam statistics indicate that no particular company type/size has been targeted more than other. All have a spam rate of about 50-52% spam in email messages. In 2016, a reduction in spam URLs has been observed. Kelihos botnet tops spam botnet activity, followed by Gamut and Necrus. Top five countries that are sources of spam are US (ca. 11 %), Vietnam (ca. 10%), India (ca. 10%), China (ca. 7%) and Mexico (ca. 4,5%). Actual spam statistics can be found from Spamhouse project's web site¹⁷⁰, including top 10 countries, top 10 spammers and top 10 spam IPs.

Observed current trend for this threat: reducing

¹⁶⁷ It is worth mentioning that it is not always possible to discriminate among spam and phishing, for example wide phishing attacks abusing top brands.

¹⁶⁸ https://security.elarlang.eu/cve-2016-4803-dotcms-email-header-injection-vulnerability-full-disclosure.html, accessed October 2016.

¹⁶⁹ https://blog.cloudflare.com/a-winter-of-400gbps-weekend-ddos-attacks/, accessed October 2016.

¹⁷⁰ https://www.spamhaus.org/statistics/countries/, accessed October 2016.



Related threats: Malware, Spam, Botnets, Information Leakage, Data Breaches.

Authoritative Resources 2016: "SPAM AND PHISHING IN Q2 2016", Kaspersky¹⁵⁹, "Internet Security Threat Report Internet Report VOLUME 21, APRIL 2016", Symantec²²⁴

Kill Chain:



Figure 11: Position of Spam in the kill-chain

Mitigation vector: The mitigation vector for this threat contains the same elements as phishing, with some additional controls:

- Use of a security e-mail gateway with regular (possibly automated) maintenance of filters (anti-spam, anti-malware, policy-based filtering).
- Block of executables (and macros) found in mail attachments.
- Disable automatic execution of code, macros, rendering of graphics and preloading mailed links at the mail clients and update them frequently.
- Educate the users, e.g. to ask themselves, e.g. if they know the sender, if they feel comfortable with the attachment content and type, if they recognize the subject matter of the mail, etc.
- Just as in phishing, protection over multiple layers should be implemented to overcome weaknesses of scanners/filtering.



3.9 Ransomware

Of all the cyber-threats in 2016, ransomware has delivered the most impressive growth in all categories: number of campaigns, number of victims, average ransom paid, advanced of infection methods used, "depth" of damage and turnover for cyber-criminals. In 2016, ransomware was the main element for the manifestation of monetization as the main motive of cyber-criminals. Among others, this has been achieved by better targeting victim groups such as professional users and companies with the aim of maximizing profits. In doing so, ransomware authors / operators have been using techniques that have been observed in the past within high capability threat agents, such as spear phishing, encryption, obfuscation, etc. Given the revenues from this malicious activities, it can be expected that ransomware operators will further advance their tactics and maximize revenues. In the reporting year the turnover from extortion / ransom is expected to reach 1 billion \$171, thus approximately doubled within one year 172. As within many cyber-crime activities, cryptocurrencies have facilitate this development by providing an almost anonymous means for the monetization of ransom¹⁷³. It is notable that in Europe a cooperation between law enforcement and private sector has been created to inform the public about ransomware 174. In this site, detailed information about ransomware can be found, together with useful protection advice. The impression ransomware left to the cyber-security and user-community in 2016 is reflected by the number of dedicated reports by many of the major CTI vendors (see list of authoritative resources).

- In comparison to previous years, ransomware has advanced by means of spread and infection techniques. It now uses the full range of malware spread infrastructures such as spam-botnets, exploit kits, drive-by downloads and infected USBs¹⁷⁵. Infection rates have been increased by using specialized campaigns for different victim profiles. Company infrastructures have been much stronger targeted, as their IT-assets obtain much higher ransoms than those of private users. Techniques used resemble those used by high capability adversaries, such as spear-phishing and APs¹⁷⁶.
- There have been many significant improvements in ransomware variety and functionality. Firstly, the number of ransomware families increased over 172%, reaching in 2016 75 versus 29 of last year¹⁷⁵. Main implemented functional improvements relate to a more comprehensive and "deeper" damage of files including backups^{175,176}; more targeted damage of specific types of files (i.e. database files, tax related files, web pages); vulnerability based exploitation of targets to increase infection rates; methods to increase ransom in case users delay payment deadline; change of communication methods to victims to better negotiate ransom amount (e.g. via emails instead of fixed banners); more

¹⁷¹ https://www.echoworx.com/protect-sensitive-information/ransomware-2016-billion-dollar-business-nightmare/, accessed October 2016.

¹⁷² http://www.washingtontimes.com/news/2015/nov/2/cybercriminals-rake-in-325m-cryptowall-ransomware/, accessed October 2016.

¹⁷³ http://www.theatlantic.com/business/archive/2016/06/ransomware-new-economics-cybercrime/485888/, accessed October 2016.

¹⁷⁴ https://www.nomoreransom.org, accessed October 2016.

¹⁷⁵ http://www.trendmicro.com/cloud-content/us/pdfs/security-intelligence/reports/rpt-the-reign-of-ransomware.pdf, accessed October 2018.

¹⁷⁶http://www.symantec.com/content/en/us/enterprise/media/security_response/whitepapers/ISTR2016_Ransomw are_and_Businesses.pdf, accessed October 2016.



- stealthy/creepy encryption of infected computers; more advanced management of encryption keys; evaluation of run-time environment details to evade detection¹⁷⁷.
- Regarding affected victim platform families, in 2016 there is a clear trend towards professional IT-environments¹⁷⁸. Through selection of operating system and vulnerability scanning (e.g. Shellshock), adversaries have opted for the identification enterprise servers (i.e. Linux and other Linux derivatives). Once hacked, these systems have been used to perform reconnaissance in the entire company network with the objective to identify valuable company files, backup systems and routines and desktop computers. Besides servers, the "traditional" focus on consumer systems continued. Mobile Android platforms are also on the list of ransomware⁷². Going beyond demo takeovers¹⁷⁹, it is expected that IoT devices will also be targeted in the future¹⁷⁶ by specific ransomware variants^{180,181}.
- Ransomware has targeted organisations and consumers at rates of ca. 40% and 60 % respectively. In the reporting period, the ransom requested on the average is ca. 600-700\$, an increase of ca. 100% in comparison to the previous year. In the US, the total loss reported exceeds 24\$ million by the middle of 2016¹⁷⁶, while it has been reported that a single ransomware operator was in the position to achieve a turnover of 121 million \$ in half a year¹⁸². More recent estimations about ca. 210 million US\$ for the first three months of 2016 have been found ¹⁸³. For the entire year 2016, loss of one billion US \$ has been estimated ¹⁸⁴.
- Cryptocurrencies have significantly facilitated the required anonymity to cash the ransom. By using
 Bitcoins as the main payment methods, cyber-criminals capitalize on the preparedness of victims to
 increasingly use this method. Being almost anonymous, Bitcoins have come to replace gift vouchers
 that are more difficult to monetize¹⁷⁶. In the future, state sponsored actions against cryptocurrencies
 may be intensified/initiated¹⁸⁵.
- A trend in ransomware that may bear significant risks is the emergence of ransomware-as-a-service offerings (RaaS)²⁷¹. Such offerings attract potential users, especially by offering prices below 40\$ for a licence of the malware¹⁸⁶. Performed operations of law enforcement to shut down such services are indicative about the risk level caused by such offerings¹⁸⁷.
- Regarding victim geography, top five countries are US (ca. 28%), other (ca. 20%), Canada (ca. 16%) Australia (ca. 11%) and India (ca. 9%). Looking at sectors of victims, top five are: consumers (ca. 57%), Services (ca. 38%), Manufacturing (ca. 17%), Public Administration (ca. 10%) and financial sector /

¹⁷⁷ https://threatpost.com/necurs-botnet-is-back-updated-with-smarter-locky-variant/118883/, accessed October 2016.

¹⁷⁸ https://www.fireeye.com/current-threats/what-is-cyber-security/ransomware.html, accessed October 2016.

¹⁷⁹ http://www.computerworld.com/article/3105001/security/hackers-demonstrated-first-ransomware-for-iot-thermostats-at-def-con.html, accessed October 2016.

¹⁸⁰ https://iotsecurityfoundation.org/the-iot-ransomware-threat-is-more-serious-than-you-think/, accessed October 2016.

¹⁸¹ https://www.europol.europa.eu/content/internet-organised-crime-threat-assessment-iocta-2016, accessed October 2015.

http://www.mcafee.com/us/resources/reports/rp-quarterly-threats-sep-2016.pdf, accessed October 2016.

http://money.cnn.com/2016/04/15/technology/ransomware-cyber-security/, accessed October 2016.F210

¹⁸⁴ https://blog.360totalsecurity.com/en/attack-loss-ransomware-2016/, accessed December 2016.

http://www.businessinsider.com/preventing-ransomware-attacks-by-targeting-bitcoin-and-cryptocurrency-2016-9, accessed 2016.

¹⁸⁶ http://securityaffairs.co/wordpress/49362/breaking-news/stampado-ransomware.html, accessed October 2016.

¹⁸⁷ http://securityaffairs.co/wordpress/52061/malware/encryptor-raas-fall.html, accessed October 2016.



Insurance (ca. 10%). Noticeably a resource ¹⁷⁶ mentions that although healthcare had made the headlines, it does not seem to play a significant role in the statistics of ransomware victims.

Observed current trend for this threat: increasing

Related threats: Malware, Web Application Attacks, Web Based Attacks, DDoS attacks, Spam, Information Leakage, Phishing.

Authoritative Resources 2016: "The Reign of Ransomware", Trend Micro¹⁷⁵, "Ransomware and Businesses 2016", Symantec¹⁷⁶, "KSN REPORT: RANSOMWARE IN 2014-2016 June 2016", Kaspersky⁷², "Inside an Organized Russian Ransomware Campaign", Flashpoint²⁷¹.

Kill Chain:

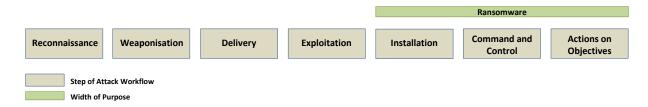


Figure 12: Position of Ransomware in the kill-chain

Mitigation vector: The mitigation vector for this threat contains the following elements, again not overlap free with measures mentioned in other cyber-threats and in particular in malware:

- Exact definition and implementation of minimum user data access rights in order to minimize the impact of attacks (i.e. less rights, less data encrypted).
- Availability of reliable back-up off-line schemes that are tested and are in the position to quickly recover user data.
- Implementation of robust vulnerability and patch management.
- Implementation of content filtering to filter out unwanted attachments, mails with malicious content, spam and unwanted network traffic.
- Installation of end-point protection by means of anti-virus programs but also blocking execution of files (e.g. block execution in Temp folder).
- Use of policies for the control external devices and port-accessibility for all kinds of devices.
- Use of whitelisting to prevent unknown executables from being executed at the end-points.
- Invest in user awareness esp. with regard to secure browsing behaviour¹⁸⁸.
- Follow recent ransomware developments and prevention proposals in this 189 resource.

¹⁸⁸ http://theconversation.com/its-easier-to-defend-against-ransomware-than-you-might-think-57258, accessed November 2016.

¹⁸⁹ https://www.nomoreransom.org/prevention-advice.html, accessed November 2016.



3.10 Insider threat

Insider threat continues playing an important role in the threat landscape. As the assessment and analysis of incidents matures, we are in the position to better understand the role of this threat. This, among others, lies in the fact that protection systems are being used that allow for an identification of insider actions and different causes of insider misuse. Moreover, studies have been performed based on a wide basis of participants and experts. They have allowed for the illumination of all possible nuances of insider threat, by including experiences from various areas of expertise and sectors ^{190,191}. So it is known, for example, that the inadvertently caused part of insider threat coves a significant part of all registered incidents (i.e. between 50% and 60%)^{163,190,191}. Negligence is another cause for incidents caused by insiders that may lead to breaches of credentials through external attacks ¹⁹². Though not intentionally caused, such attacks – also referred to as accidental insider incidents ¹⁶³ - succeed because of lax security policy implementation. Breaches caused by such incidents are difficult to detect. Over 70% of surveyed ¹⁹¹ individuals expressed their concern about protection and identification inadvertent insider data breaches.

- The activities of insiders have been classified in some detail²¹⁶. In particular, the top five identified insider incidents / actions are: privilege abuse (ca. 60%), data mishandling (ca. 13%), use of nonapproved hardware (ca. 10%), use of inappropriate software (ca. 10%)and abuse of privilege possession (ca. 10%). Interestingly, financial benefit is still top motive (declining) in 50% of confirmed insider cases, while espionage seems to pick up as second one^{216,192} with ca. 30% in 2015. In general, monetization, fraud, sabotage, intellectual property (IP) theft and espionage seem to be the concerns of individuals participated in a mass survey¹⁹².
- Identification of insider breaches is top concern of defenders. And this concern is justified: insider breaches belong to the most difficult to detect and protect from. The timeline of discovery of insider breaches shows that the vast majority of incidents (ca. 70%) are detected after months and years²¹⁶. This rate is more or less similar in the last 3 years, indicating that the management of this threat has not demonstrated any progress in recent years. This is an interesting yet disappointing fact, as this threat can be significantly reduced with a mix of training and technical controls, whereas training seems to be the most important mitigation measure¹⁹².
- Various groups and connected profiles of insiders have been identified. A classification of (user) insider groups according to the potential impact caused by incidents is as follows¹⁹²: Privileged IT users / Admins (ca. 60%), Contractors / Consultants / Temporary Workers (ca. 57%), Employees (ca. 50%), Privileged Business users (ca. 50%), Executive Managers (ca. 30%), Business Partners and Other IT Staff (ca. 20%). All in all, it has been reported that insider threat was responsible for ca. 15% of confirmed data breaches in 2015^{163,193}, while insiders were behind ca. 60% of the total incidents¹⁹⁴.
- Regarding the frequency of insider threats in various organisations, one may identify public sector, healthcare and finance as the sectors with most incidents²¹⁶. Surveyed information shows that majority of organisations think that insider attacks have increased frequency (ca. 56%). As regards

¹⁹⁰ http://www.crowdresearchpartners.com/wp-content/uploads/2016/09/Insider-Threat-Report-2016.pdf, accessed October 2016

¹⁹¹ http://www.veriato.com/docs/default-source/infographics/insider-threat-spotlight-report.pdf?sfvrsn=10, accessed October 2016.

¹⁹² https://www.virtru.com/blog/insider-threat-detection/, accessed October 2016.

¹⁹³ http://www.idtheftcenter.org/Data-Breaches/2015databreaches.html, accessed October 2016.

¹⁹⁴ http://www-03.ibm.com/security/data-breach/cyber-security-index.html, accessed October 2016.



number of experienced insider attacks, some 30% have experienced one to many attacks, while ca. 50% are not sure about the number of experienced insider attacks^{162,192}. This shows the increased need for action in this area: more than half of organisations do not monitor insider threat, while they believe that the frequency of this threat will increase. Here we see a high necessity and high potential for improvements.

• Looking at the barriers to insider threat protection shows¹⁹² that lack of skills (i.e. lack of training) is the main reason for exposure to this threat (reported in ca. 60% of surveyed organisations). Lack of budget is the second reason for inefficiencies in insider threat management (by ca. 50% of the cases). Interestingly, lack of collaboration and lack of silo-breaking is the third barrier assessed (ca. 48%). In other words: with regard to insider threat, training and communication – two rather "low tech" controls – seem to be the ones that can be further advanced in most of the organisations. Ca. 40% of the organisations believe that the current state-of-play in insider threat management is at a sufficient level.

Observed current trend for this threat: stable, flat increase

Related threats: Malware, Spam, Botnets, Information Leakage, Data Breaches.

Authoritative Resources 2016: "INSIDER THREAT, Spotlight Report", Crowd Research Partners¹⁹⁰, "Insider Threat Spotlight Report Infographics", Veriato¹⁹¹, "2016 Cyber Security Intelligence Index", IBM¹⁹⁴, "2016 Data Breach Investigations Report", Verizon²¹⁶.

Kill Chain:



Figure 13: Position Insider threat in kill-chain

Mitigation vector: The mitigation vector for this threat contains the following elements¹⁹⁵:

- Definition of a security policy regarding insider threats, in particular based on user awareness, one of the most effective controls for this type of cyber-threat¹⁶³.
- Use of identity and access management (IAM) solutions by also implementing segregation of duties (e.g. according to defined roles).
- Implementation of identity governance solutions defining and enforcing role-based access control.
- Implementation/use of security intelligence solutions.
- Use of data-based behaviour analysis tools.
- Implementation of privileged identity management (PIM) solutions.

¹⁹⁵ http://resources.sei.cmu.edu/asset files/TechnicalReport/2012 005 001 34033.pdf, accessed November 2015.



- Implementation of training and awareness activities
- Implementation of audit and user monitoring schemes.



3.11 Physical manipulation/damage/theft/loss

Though not really a cyber-threat, loss and theft continue having severe impact on all kind of digital assets. Physical damage/theft/loss is considered as one of the main reasons for data breaches¹⁷⁵ and information leakage¹⁹⁶: device losses - such as laptops and USB drives - account for ca. 40% of confirmed data breaches¹⁸². The impact of this threat is achieved by low protection levels in end devices. It is being reported that ca. 70% of end devices have no or weak encryption of storage media implemented ¹⁹⁷. Apparently, the exposure to this threat is still not being recognized in the way it deserves it, both by endusers and organisations, although protection by means of storage encryption would suffice to mitigate the risks emanating from data breaches. This threat will continue to bother users and organisations alike: IoT devices/tokens will also be subject to losses/theft. Moreover, unprotected IoT information on mobile devices will increase the impact of theft/loss¹⁹⁸. Given the increased number of mobile devices, securing the perimeter will keep being one of the challenges of cyber-security professionals. Device users will need to be more vigilant when purchasing and using mobile devices and gadgets. The corresponding security controls involving user training and awareness are not costly and may significantly reduce exposure to this threat. Moreover, uncontrolled physical access to a device may have detrimental effects, as ATM fraud has shown¹⁹⁹. Finally, it is very interesting to see the role of physical loss of non-digital media in the incident statistics. This kind of loss is often left out from security assessments.

- By including physical manipulation in this threat, we are immediately in the main cause of incidents in the area of ATM fraud¹⁹⁹. Although cyber-criminals are deploying increasingly cyber-methods for ATM fraud, physical methods still account for the majority of attacks to ATMs. Until the first half of 2015 (period covered by assessed report¹⁹⁹), there has been an increasing number of physical attacks to ATMs, with an increase for the 4th consequent year, both incident wise and losses wise. Operators of ATMs but also POS-devices need to pay more attention to physical protection.
- A quite alarming sign is the apparent misperception between reality and level of concern: security professionals seem to classify the severity of device loss lower than its rank in its impact. More precisely, while loss is the fifth security concern²⁰⁰, it the second cause of data loss¹⁸². It seems that only one third of the surveyed companies have implemented data loss protection controls for physical media. For this reason, it is proposed that physical protection measures are constantly reviewed and compared to breaches stemming from device loss. It has been reported that the bad guys are not to be blamed for theft more than insiders: physical "loss of assets are 100 times more prevalent than theft"²¹⁶.
- In the reporting period we have collected a report from an insurance company based on a European survey. This information is very interesting and unique because it reflects comprehensive incident-analysis, a fact that gives a more holistic and cost-centric view of incident causes in the European space²²⁵. This work has shown that physical loss of non-electronic media/devices causes a higher number of incidents (ca. 42%) than lost/stolen equipment (ca. 37%). Though it sounds contradictory, it

¹⁹⁶ https://pages.bitglass.com/Report-Financial-Services-Breach-Report-2016-LP.html, accessed November 2016.

¹⁹⁷ https://www.thehaguesecuritydelta.com/media/com_hsd/report/57/document/4aa6-3786enw.pdf, accessed November 2016.

¹⁹⁸ https://threatpost.com/bluetooth-hack-leaves-many-smart-locks-iot-devices-vulnerable/119825/, accessed November 216.

¹⁹⁹ http://blog.trendmicro.com/trendlabs-security-intelligence/atm-malware-on-the-rise/, accessed November 2016.

²⁰⁰ http://www.crowdresearchpartners.com/wp-content/uploads/2016/03/BYOD-and-Mobile-Security-Report-2016.pdf, accessed November 2016.



becomes apparent that if taken together, these two physical threats are a basic consequence of losses in cyber-space! In the US, ca. one third of companies admit that they have experienced loss of mobile devices; one third of these cases have led to risk exposure²⁰¹.

• A collected report on data loss report verifies that physical media cause ca. 40% of information loss²⁰². The same report provides an interesting analysis of various physical media participating in loss/theft (sequence according to incidents): laptops/tablets, USB-drives, mobile phones, printed media, CDs/DVDs, microphones/WebCams and faxes. Increases of construction density, storage capacity, processing power and autonomy, will lead to miniaturization of devices (i.e. IoT, wearables, e-health, etc.). At the same time, these devices will hold a bigger amount of processed data and functions (i.e. mobile apps). These facts will lead to much greater impact caused by physical modification/loss/theft or damage of those devices and will further increase the prevalence of this threat²⁰².

Observed current trend for this threat: increase

Related threats: Identity theft, Web application attacks, Web based attacks, Data breaches.

Authoritative Resources 2016: "2016 Data Breach Investigations Report", Verizon²¹⁶, "Grand Theft Data", McAfee²⁰².

Kill Chain:

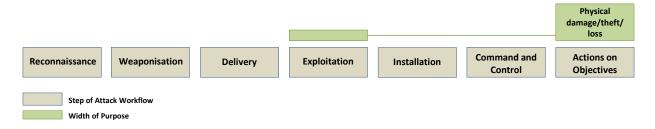


Figure 14: Position of Physical manipulation/damage/theft/loss in the kill-chain

Mitigation vector: The mitigation vector for this threat contains the following elements:

- Use of encryption in all information storage and flow that is outside the security perimeter (devices, networks). This will eliminate the impact from this threat.
- Establish well communicated procedures for physical protection of assets, covering the cases of loss, damage and theft.
- Use asset inventories to keep track of user devices and remind owners to check availability.
- Consider transferring the risks from this threat to an insurance.
- Put all necessary processes to reduce the time for the management of theft/damage/loss incidents.
- Develop user guides for mobile devices and use good practices²⁰³.

²⁰¹ https://business.kaspersky.com/security_risks_report_financial_impact/, accessed November 2016.

²⁰² http://www.mcafee.com/us/resources/reports/rp-data-exfiltration.pdf#sf29756990, accessed November 2016.

²⁰³ http://transition.fcc.gov/cgb/consumerfacts/lostwirelessdevices.pdf, accessed November 2016.



3.12 Exploit kits

Exploit kits (EK) are - next to botnets - major tools for the installation of malware. They install malicious payload on victim devices based on the exploits (vulnerabilities) found on those devices. This makes EKs one of the most successful tools for malware installation. In 2016, exploit kits have been in the cyber-security headlines, on the one hand because of their role in spreading ransomware and on the other hand because EKs are permanent targets of law-enforcement and vendor take-down operations ^{181,204}. Given anomalies in their operation, especially in 2016, exploit kits are discussed very controversially ²⁰⁵: many think that the dramatic drop of Angler activity in summer 2016 is not detrimental for its operation. Eventual gaps in malware distribution would be covered by other exploit kits. To this extend, it seems that the exploit kit landscape may undergo dramatic changes in short periods of time. However, these changes do not really generate a gap, as other tools or newer developments come to fill these gaps. One fact is yet undebatable in the threat landscape: even if there are irregularities in the operation of EK, they will remain central parts of the criminal infrastructure. Recent developments in complexity/sophistication and obfuscation that has been assessed in existing EK is a clear indication of the continuous investment of significant efforts in these platforms from groups engaged in cyber-crime.

- Albeit operational instabilities observed in summer this year, EKs are further developed with main objective to evade detection. Main functions regarding this are domain shadowing²⁰⁷ to bypass black list filtering, payload encryption to evade antivirus functions and other methods such as creation of multiple hashes for delivered payload. The functions of EK at the example of Angler are explained in detail in a resource that has been issued in Q3 this year²⁰⁸. It contains comprehensive presentations of this EK and details of its functions. It has been argued, that EK developers mimic functions found in legitimate or malicious tools, such as other EKs. In this way, a permanent advancement in infection and obfuscation is being achieved. These investments are possible due to the significant turnovers achieved by those tools (e.g. ransomware, click-fraud, malware distribution), e.g. it is being argued that Angler might have turned over some 60 million US\$²⁰⁸.
- In the reporting period, evidence has been found that in 2015 a major end-device-protection provider has blocked ca. 1,2 million EK attacks per day^{224.} In 2016, through the proliferation of ransomware, EK usage might have grown. References of ca. 90 K victims per daily only from Angler have been found. Given that Angler covered ca. 60% of EK²⁰⁵, one may calculate total ca. 130 K victims per day. Though significantly smaller as assessed by end-device protection provider, it is still a big number. This explains the relatively high classification of this cyber threat.
- Exploit kits are offered in underground fora as-a-service²⁰⁹. The service covers the update of vulnerabilities exploited and provides guarantees about high infection rates. The prices for rentals of EK vary, according to the available EKs in the underground market. It has been reported that while

²⁰⁴ http://www.trendmicro.com/vinfo/us/security/definition/exploit-kit, accessed October 2016.

²⁰⁵ http://blog.trendmicro.com/trendlabs-security-intelligence/angler-shift-ek-landscape-new-crytpo-ransomware-activity/, accessed October 2016.

²⁰⁶ http://www.securityweek.com/exploit-kit-activity-down-96-april, accessed December 2016.

²⁰⁷ http://defintel.com/blog/index.php/tag/domain-shadowing, accessed October 2016.

²⁰⁸ http://www.talosintelligence.com/angler-exposed/, accessed October 2016.

²⁰⁹ http://documents.trendmicro.com/assets/guides/executive-brief-exploits-as-a-service.pdf, accessed October 2016.



Angler operation almost stopped, the prices for Neutrino have picked up by 100% reaching ca. 7000 US\$ per month²⁰⁹.

- Exploit kits are updated with known vulnerabilities that are exploited on end-devices. The vulnerabilities found in the reporting period are related to Browsers (ca. 48%), Android (ca. 24%), Microsoft Office (ca. 14%), Java (ca.7%), Adobe Flash Player (ca. 6%) and Adobe Reader (ca.1 %)⁶⁶. It is worth mentioning, that in 2015-2016, there is a decline in new vulnerabilities²¹⁰. It is remarkable that a trick of EK infection observed this year was to combine EK with watering hole attacks by infecting sites concerning obituaries in small regional newspapers²⁰⁸. Apparently the idea is to lure people above a certain age, assuming less technical knowledge and end-devices with unpatched software and a lot of vulnerabilities. As in many other cyber-threat, this kind of tricks allow adversaries to narrow their target group profiles with the aim of high infection rates.
- It is being argued that there is not a single EK that constitutes single point of failure. Rather, other EKs will take over the malicious payload of potentially shut down EKs. Partially, this is due to the presence of multiple EKs in the underground market of EK-as-a-service offerings. Hence, the almost suspension of Angler operations in summer, have led to stronger engagements of other EKs available²¹¹. Just as dictated by market rules, the demand has been channelled to other available offerings. With the availability of multiple offerings and eventual interconnections among malicious infrastructure providers, it is hard to achieve a durable distortion via law-enforcement activities directed to a single EK offering. The race with EK providers is characterised as a "running battle"²¹².

Observed current trend for this threat: increasing

Related threats: Malware, Spam, Botnets, Information Leakage, Data Breaches.

Authoritative Resources 2016: "Exploits as a Service", Trend Micro²⁰⁹, "Internet Security Threat Report Internet Report VOLUME 21, APRIL 2016", Symantec²²⁴, "IT threat evolution in Q2 2016 – Statistics", Kaspersky⁷².

Kill Chain:



Figure 15: Position of Exploit kits in the kill-chain

Mitigation vector: Exploit kits are infecting systems based on their vulnerabilities. Exploit kit themselves are installed as malware. Hence the mitigation vector for this threat contains elements found in malware:

Performance of updates in a regular basis in orchestration with vulnerability management.

²¹⁰ https://www.exploit-db.com/exploit-database-statistics/, accessed October 2016.

²¹¹ https://isc.sans.edu/forums/diary/Exploit+kit+roundup+Less+Angler+more+Nuclear/20255/, accessed October 2016.

²¹² http://www.bbc.com/news/technology-34464447, accessed October 2016.



- Malware detection should be implemented for all inbound/outbound channels, including network, web and application systems in all used platforms (i.e. servers, network infrastructure, personal computers and mobile devices).
- Use of a security e-mail gateway with regular (possibly automated) maintenance of filters (anti-spam, anti-malware, policy-based filtering), as well as content filtering to filter out unwanted attachments, mails with malicious content and spam.
- Follow various vendor good practices²¹³.

²¹³ http://documents.trendmicro.com/assets/guides/executive-brief-exploits-as-a-service.pdf, accessed November 2016.

53



3.13 Data breaches

In 2016 data breaches - the number of confirmed successful attempts to compromise confidential data-has grown significantly. The current level of data breaches is ca. 25% higher²¹⁴ than 2015 and almost 45% more than that of 2014 that was characterized as the "year of the data breach"²¹⁵. This is an alerting signal for the entire threat landscape. One should not forget that breached data are abused mainly to perform further breaches. This is because significant part of breached information consists of credentials. Hence, more data breaches mean more future attacks with fairly good chances to further breach data. Evidence found²¹⁶ states that over 20% of data breaches are performed by using stolen credentials or brute force them. Responding to weakness of passwords and given the data breach figures of past years, many providers follow the proposal of the security community and offer two factor authentication. A further factor towards breaching data lies in the fact that credentials are offered for low prices in the underground market. In 2016, researchers have found out that for some 2 years now, cybercriminals offered breached credentials to low prices²¹⁷. The offering consisted of ca. 75.000 credentials from various types of IT components (from servers to end-user devices) and various sectors (from banking to retail and public sector). Similarly, massive user data breached from yahoo can allegedly be used for phishing attacks²¹⁸. In the reporting period, ENISA has published an Info Note on data breaches²¹⁹.

- It seems that a significant part of data breaches is still due to poor quality of data protection. Analysis of leaked LinkedIn data from a breach back in 2012 reveals poor quality of used passwords²²⁰. Ca. 78% of the passwords could be brute forced. Though maybe not representative for today's password qualities, it is interesting to see the order of magnitude of this weakness, in particular the amount of trivial passwords. Similar "sloppiness" with sensitive data characterizes many breaches, with the ones at media being the top of the iceberg²²¹. It is being argued, that ca, 75% of data breaches are due to weakly protected privileged credentials²²².
- In 2016, the gap between time to compromise/exfiltration and time to detect a breach has further grown²¹⁶. This is really bad news as it indicates that the bad guys are gaining speed, while the good guys cannot keep-up. It is characteristic for the increasing efficiency of attacks, that ca. 90% of compromises happen within seconds/minutes; while the time to detect within seconds/hours accounts for just ca. 25% of the breaches.
- Another interesting element of data breaches is the nature of stakeholders involved in activities regarding the discovery of data breaches²¹⁶ (such as detection, forensics and analysis). In particular,

²¹⁴ http://www.idtheftcenter.org/images/breach/ITRCBreachReport2016.pdf, accessed September 2016.

²¹⁵ https://www.enisa.europa.eu/publications/enisa-threat-landscape-2014/at_download/fullReport, accessed September 2016.

²¹⁶ http://www.verizonenterprise.com/resources/reports/rp_DBIR_2016_Report_en_xg.pdf, accessed September 2016.

²¹⁷ https://securelist.com/blog/research/75027/xdedic-the-shady-world-of-hacked-servers-for-sale/, accessed September 2016.

²¹⁸ http://www.wsj.com/articles/yahoo-says-information-on-at-least-500-million-user-accounts-is-stolen-1474569637, accessed September 2016.

²¹⁹ https://www.enisa.europa.eu/publications/info-notes/massive-data-breaches, accessed September 2016.

²²⁰ http://www.theregister.co.uk/2016/05/24/linkedin_password_leak_hack_crack/, accessed September 2016.

²²¹ http://www.telegraph.co.uk/news/2016/09/22/michelle-obamas-passport-scan-posted-online-in-apparent-hack/, accessed September 2016.

http://www.databreachtoday.com/webinars/avoid-75-all-data-breaches-by-keeping-privileged-credentials-secure-w-1038?rf=promotional_webinar, accessed October 2016.



law enforcement has a growing presence, together with third party organisations. On the contrary, internal discovery and fraud detection are declining. This fact underlines the increased involvement of law enforcement in cyber-business, as well as the important role of vendors. It seems that these are two poles attracting cyber-security skills at the time being.

- A study²²³ performed on costs data breach reveals that the average cost of data breach is ca. \$4 Million or ca. \$150 per stolen record. The total cost of data breach has increased ca. 30% from 2013. It is interesting that cost of data breaches varies heavily depending on geography (top costs in US and Germany) but also depending on business sector (highest in health care and education). Finally, data breach causes depend also on geography, with low capability regions suffering data breaches due to errors or losses, while in areas with higher capabilities data breaches are due to sophisticated hacking methods.
- The type of assets involved in data breaches fully meet expectations and correspond to assessed trends²¹⁶: while attackers continue targeting servers, also personal/user devices come on the scene. This is trend is attributed to the use of mobile and IoT devices. Another increasing attack surface are humans: with the advancement of phishing techniques (see also phishing in section 3.7), human weaknesses have become a main exploit channel. The corresponding breach rates per asset are: 40%, ca. 35%, can ca. 25% for servers, user devices and persons, respectively.
- Business sectors breached²¹⁴ are business services ca. 4%, medical/healthcare ca. 36%, educational ca. 9 %, government/military ca. 36%, and banking / credit / financial ca. 4%. This classification is based on the number of incidents. As regards numbers of records breached, at the time of writing this report, ca. 35 million records were reported breached, while the number of unknown breaches is assumed to be much bigger (i.e. non-validated yahoo breach is estimated to include data of about ca. 200 million users)²²⁴.
- It is remarkable, that significant gap between data breaches reality and perception has been assessed²²⁵. In particular, although c. 92% of European businesses have experienced a data breach in the past 5 years, only 42% of their interviewees consider data breach as a relevant risk for their organisation. This mismatch between reality and perception is a considerable risk for the achievement of reduction of data breaches.
- Threats that have led to data breaches are malware, use of stolen credentials, use of backdoors and phishing. Involved actors are in the majority external with internal having a significant part. Figures are differentiated a bit in assessed material: external attacks seem to account for 65-80% of the attacks, while theft/loss is about 20% and insider threat between 10 and 15%^{224,216}.

Observed current trend for this threat: increasing

Related threats: Malware, Web Based Attacks, Identity Theft, Phishing, Spam, Physical Damage/Theft /Loss Insider Threat, Information Leakage.

Authoritative Resources 2016: "2016 Data Breach Investigations Report", Verizon²¹⁶, "Internet Security Threat Report Internet Report VOLUME 21, APRIL 2016", Symantec²²⁴, "2016 Data Breach Category

²²³ http://www-03.ibm.com/security/data-breach/, accessed September 2016.

https://www.symantec.com/content/dam/symantec/docs/reports/istr-21-2016-

en.pdf?aid=elq_9562&om_sem_kw=elq_14669249&om_ext_cid=biz_email_elq_, accessed September 2016.

225https://www.lloyds.com/~/media/files/lloyds/about%20lloyds/cob/cyber/report/lloyds_cyber_surveyreport_v2_1
90916.pdf, accessed September 2016.



Summary", Identity Theft Resource Centre²¹⁴, "Facing the cyber risk challenge: A report by Lloyd's", Lloyd's²²⁵.

Kill Chain:

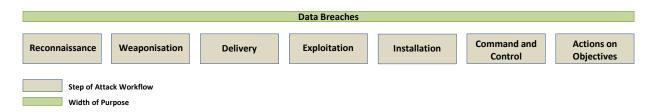


Figure 16: Position of Data breaches in the kill-chain

Mitigation vector: It is worth mentioning that due to wide nature of threats that can lead to a data breach, mitigation controls mentioned overlap with other cyber-threats. The mitigation vector for this threat contains the following elements:

- Performance of data classification to assess and reflect the level of protection needed according to data categories.
- Implementation of Data Loss Prevention solutions to protect data according to their class both in transit and in rest.
- Usage of encryption of sensitive data, both in transit and in rest.
- Reduction of access rights to data according to principle of least privileges.
- Development and implementation of security policies for all devices used.
- Performance of updates in a regular basis in orchestration with vulnerability management.
- Implementation of malware protection and insider threat protection policies.



3.14 **Identity theft**

Identity theft is a special case of data breach and is related to compromise of identity information of humans or machines. As such, identity theft is not a cyber threat on its own. It is rather the result of successful attacks through other cyber-threats targeting identity information. As indicated by its name, identity theft is about losing information related to: identifiable names, addresses, contact data, credentials, financial data, health data, logs, etc. A typical threat that leads to identity theft is information leakage. Given its nature, identity information is a valuable asset for its owner; and at the same time is an excellent target for monetization oriented abuse. And this is exactly the focus of identity theft, also in 2016: identity theft has grown as the result of growth in many of the addressed cyber-threats. Moreover, in the reporting period we have seen a well organised marketplace will massive amount of server and machine credentials covering a large amount of sectors and application areas²²⁶. Though probably not unique of this kind, it is a good example of the maturity, quality and accuracy of such offerings. Large number of high profile servers from various sectors, including embedded management functions are offered at prices of 7 US\$ per credential. This is the perfect basis for series of malicious activities and gives precise view of the importance of identity protection. The low prices make this information affordable also for low capability threat agents.

- Important information about identity theft and fraud originates from the US^{227,228,229}. These resources provide important information on identity theft and data breaches. In the EU space, information about identity theft and identity fraud are scarcer, in particular as regards governmental/public organisations. Some information can be found in Nordic countries²³⁰, whereas identity fraud is covered more comprehensively in UK²³¹. Driven from the private sector, an interesting resource has been found that covers European space²³². Given increase rates of ca. 50% in the area²³³ it is a fact that there is an urgent necessity to track identity theft and fraud within the EU. It remains to be seen what the impact of eIDAs regulation is going to be w.r.t. identity fraud protection²³⁴.
- According to predictions on identity theft trends found²³⁵, it is important to underline an emerging trend w.r.t. increased levels of exposure of identities from "sensitive" social groups, in particular children and young students: With the increasing digitization of school performance, learning capabilities, social profiles, etc., identity information of children is getting digitised. Given the speed of this development and the (low) protection level found in educational organisations, it becomes evident that these identities are at risk.
- Another important issue assessed is the emerging evolution of identity due to proliferation of new technologies in people's lives. While content from technological devices such as mobile phones, tablets

²²⁶ https://securelist.com/files/2016/06/xDedic_marketplace_ENG.pdf, accessed October 2016.

²²⁷ http://www.iii.org/fact-statistic/identity-theft-and-cybercrime, accessed October 2016.

http://hosted.verticalresponse.com/358216/ac0a9368d8/1746749985/0f7bdaadc2/, accessed October 2016.

²²⁹ http://www.asecurelife.com/category/personal-security/identity-theft/, accessed October 2016.

²³⁰ http://www.konsumenteuropa.se/en/news-and-press-releases/eu-kommissionen/archive-2016/reduce-the-risk-of-id-theft/, accessed October 2016.

²³¹ https://www.cifas.org.uk/identity_fraud, accessed October 2016.

²³² https://www.secureidentityalliance.org/, accessed October 216.

²³³ https://www.cifas.org.uk/research and reports, accessed October 2016.

²³⁴ https://ec.europa.eu/digital-single-market/en/e-identification, accessed October 2016.

²³⁵ http://www.idtheftcenter.org/Identity-Theft/itrc-s-predictions-for-2016.html, accessed October 216.



and computers are already considered part of private life/home²³⁶, IoT contributes to the expansion of "virtual" home space. With the increased virtualization of intimate user environment, the definition of identity evolves. Instead of changing the definition of identity on the occasion of prosecuted identity fraud cases (i.e. let-the-fraud-happen-and-then-we-see posture), a more proactive means of identity evolution should be thought including state, private and consumer organisations. This trend is reinforced by the very nature of humans to immediately adopt new technological developments - even in early phases – without making any thoughts about their possibly long-term privacy implications.

- Identity information is one of the most lucrative sources in underground markets. Obviously, the massive availability of breached identity information is the perfect source of new data and identity information breaches: xDedic²²⁶, an underground market with major server credentials, is the perfect illustration of this. Hence, data and identity information breaches lead to more breaches. In order to break this vicious circle, long term measures of international scope are necessary.
- Identity theft reported in 2016 shows²³⁷ that Businesses (ca. 43%) lead the statistics, followed by Medical/Healthcare (ca. 36%), Education (ca.9%), Government/Military (ca. 7%) and Banking/Financial (ca. 4%). The misuse that has happened with stolen identities is related to²²⁷: Government documents or benefits fraud (tax refunds) (ca. 49%), Credit card fraud (ca. 15%), Phone or utilities fraud (ca. 10%), Bank fraud (Ca. 6%), Attempted identity theft (ca. 3.7%), Loan fraud (ca. 3.5%), Employment-related fraud (ca. 3.3%), Other (ca. 19%). Interestingly, statistics are a verification of the monetization trend of the reporting period. It is furthermore noticeable that although data breaches have increased in 2016, the number of identity records stolen are less than in previous year.

Observed current trend for this threat: decrease (of stolen identity records)

Related threats: Malware, Spam, Botnets, Information Leakage, Data Breaches.

Authoritative Resources 2016: "Identity Theft and Cybercrime", Insurance Information Institute²²⁷, "2016 Data Breach Category Summary", Identity Theft Resource Centre²¹⁴.

Kill Chain:

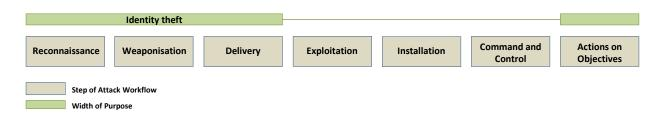


Figure 17: Position of Identity theft in the kill-chain

Mitigation vector: The mitigation vector for this threat contains the following elements:

 All physical identity documents and copies hereof should be adequately protected against unauthorised access. This should include documents in transit, such as ones sent via mail delivery services.

²³⁶ http://www.msnbc.com/msnbc/supreme-court-cell-phone-privacy-searches, accessed October 2016.

²³⁷ http://hosted.verticalresponse.com/358216/ac0a9368d8/1746749985/0f7bdaadc2/, accessed October 2016.



- Identity information should not be undisclosed to unsolicited recipients and their requests. Such unsolicited requests may arrive via online requests, by phone, mail or in person.
- Users should be aware of accidentally disclosing their identity data by using it in crowded places, for example by means of their devices or by means of publicly available ATMs and POS devices.
- Transactions documented by means of bank statements or received receipts should be checked regularly upon irregularities.
- Install content filtering to filter out unwanted attachments, mails with malicious content, spam and unwanted network traffic.
- Install end-point protection by means of anti-virus programs but also block execution of files appropriately (e.g. block execution in Temp folder).
- Ensure good quality of credentials and secure methods for their storage.
- Use of Data Loss Prevention (DLP) solutions. A detailed guide for DLP can be found here²³⁸.
- A detailed list of practical identity theft mitigation propositions can be found here²³⁹.

²³⁸ http://www.mcafee.com/us/resources/reports/rp-data-protection-benchmark-study-ponemon.pdf, accessed October 2016.

²³⁹ http://www.asecurelife.com/ways-to-prevent-identity-theft/, accessed November 2016.



3.15 Information leakage

Information leakage is a category of cyber-threats abusing weaknesses of run-time systems, of components configuration, programming mistakes and user behaviour in order to leak important information. Usually, leaked information serves as input to other threats and helps committing further cyber-crimes. Information leakage can be performed on all levels of components, from hardware to software and services. Information leakage attacks aim at discovering ways to obtain access to unencrypted or weakly encrypted user data. In the reporting period, we have seen massive opportunities that could lead to data leakage, in particular in big sport events such as Euro 2016 Football Tournament²⁴⁰ and Olympic Games¹⁵⁹. Apart from abusing weaknesses, information leakage can be achieved by specially crafted malicious artefacts such as fake applications and fake offerings, such as free Wi-Fi, free mail, free storage space, etc. Finally, social media information is a source of "voluntarily leaked" personal information that can be misused to feed other cyber-threats (e.g. phishing). Leakage, in many cases accidental, is one of the main causes of breached identities²²⁴. Information leakage almost tripled from 2014, while this threat has caused 48% of all identity breaches in 2015.

- Being one of the main protection measures of the internet, the SSL/TLS protocol is a permanent target of cyber-criminals through leakage attacks. SSL leakage attacks have been encountered in the reporting period, some of those being developed by security researchers²⁴¹,²⁴². It is interesting that some of the attacks to SSL/TLS are based on "forgotten" features of older version of browsers that are configured to use old versions of these protocols with weaker cryptography. One can argue that these attacks are actually web based attacks as they target browser versions. Though this is right, it needs to be underlined that leak attacks target rather the components of SSL, based on a vulnerability of the browser, a typical case of dependency between two threat types.
- Another common target for leakage attack is network communication. Through the proliferation of
 anonymity mechanisms, such as TOR and VPN, cyber-criminals wish to de-anonymize communications.
 Most common target is the IP protocol: attackers try to find identifiable information from the
 communication headers, such as IP addresses. While known DNS and IP leak²⁴³ attacks are widely used,
 adversaries try to abuse misconfigured or maliciously re-directed network communications before the
 VPN to tap communicated content or de-anonymize the IP address. Comprehensive testing and
 mitigation measures of existing connections for this threat can be found online²⁴³.
- Leaks in applications, particularly mobile apps, are a common attack vectors to leak user information. In 2016, we have seen a mainstream mobile application (Pokemon Go) to deliver full access to google user accounts²⁴⁴. Assuming an error as source of this leak, it is interesting to see the level of exposure such a leak may cause. The impact of this erroneous function demonstrates the potential behind information leakage attacks. A demo on misuse of weakly implemented single sign-on protocol of a

²⁴⁰ http://www.scmagazineuk.com/euro-2016-causes-spike-in-cyber-crime-on-mobile-devices/article/507413/m, accessed October 2016.

²⁴¹ https://www.feistyduck.com/bulletproof-tls-newsletter/issue_19_sweet32_heist_time_pac_and_wpad.html, accessed October 2016.

²⁴² https://sweet32.info/, accessed October 2016.

²⁴³ https://www.dnsleaktest.com/what-is-a-dns-leak.html, accessed October 2016.

²⁴⁴ https://www.cnet.com/news/pokemon-go-gotta-catch-all-your-personal-data/, accessed October 016.



- widely used Android application has shown the effect of application leaks²⁴⁵. Through abuse of this weakness, the entire private user data can be accessed by the attacker.
- Being a valuable asset itself, virtual currencies are a permanent target both for cyber-criminals and law
 enforcement agencies. While bad guys are behind user wallets, state-sponsored actors are interested
 in unveiling the identities of criminals behind performed transactions. There is an ongoing race for
 virtual currencies anonymization²⁴⁶. Weaknesses of anonymization algorithms and hiding of
 transacting partners are analysed. At the same time, the anonymization community disseminates basic
 rules to mitigate leakage attacks²⁴⁶.
- There is not an attempt that would be left unexploited by attackers when there is sufficient reward from a potentially successful attack. This has been demonstrated by recent reports regarding leaks related to CIP which are based on pagers used within this sector²⁴⁷. The study shows that a lot of pagers are still in use, especially in sectors of "breath-taking" criticality like nuclear plants, chemical plants, power plants and substation management, facility management and building automation. Most of the information is unsecured (ca. 90%), while half of the communicated information is numeric and alphanumeric (ca. 47%). The impact caused by information leaks in this area is obvious big, while this example may not be the only one.

Observed current trend for this threat: increase

Related threats: Identity theft, Web application attacks, Web based attacks, Data breaches.

Authoritative Resources 2016: "Leaking Beeps: Unencrypted Pager Messages in Industrial Environments", Trend Micro²⁴⁷, "SPAM AND PHISHING IN Q2 2016", Kaspersky¹⁵⁹.

Kill Chain:

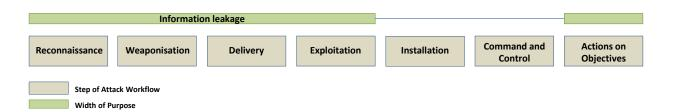


Figure 18: Position Information leakage in the kill-chain

Mitigation vector: The mitigation vector for this threat contains the following elements²⁴⁸:

- Avoidance of clear-clear text information, especially when stored or on the move.
- Performance of dynamic analysis of application code, both by means of automated or manually performed code scans and input/output behaviour.

https://threatpost.com/oauth-2-0-hack-exposes-1-billion-mobile-apps-to-account-hijacking/121889/, accessed

https://bitcoinmagazine.com/articles/is-bitcoin-anonymous-a-complete-beginner-s-guide-1447875283, accessed October 2016.

²⁴⁷ http://www.trendmicro.com/cloud-content/us/pdfs/security-intelligence/white-papers/wp_leaking-beeps-industrial.pdf, accessed October 2016.

²⁴⁸ https://www.prot-on.com/tips-to-prevent-information-leaks-in-your-company, accessed November 2015.



- Performance of static analysis of application code to identify weaknesses in programming. This analysis should be done both for source and object code.
- Performance of manual code reviews at a certain level of code details, whereas more detailed analysis should be done tool-based.
- Perform classification of processed/transmitted/stored information according to the level of confidentiality.
- Use of technology tools to avoid possible leakage of data such as vulnerability scans, malware scans and data loss prevention tools.
- Identification of all devices and applications that have access/they process confidential information and application of steps above to secure devices and applications with regard to information leakage threats.



3.16 Cyber espionage

Though being a different sector as intelligence and state-sponsored espionage, military is just another component of the overall national security. Hence, military comes to complement the activities of cyber threat intelligence with intelligence methods coming from the military field. This is definitely an important development of the threat landscape: intelligence and military capabilities in the area of cyber-space will mutually reinforce each-other and will "release" new potential, both in the security market but also in the cyber-space per se. In 2016 we have arrived at the state that cyber is also officially recognised as a battlefield²⁴⁹. Official declarations about development of cyber-capabilities in the military sector is the consequence in EU Member States²⁵⁰ and defence-related organisations²⁵¹. These forces come to join activities of competitors and state-affiliates²¹⁶. At the same time, in the future it will be even more difficult to distinguish the activities of those actors, both by means of campaigns and attribution. In the reporting period, cyber-espionage has been the 3rd most common motive of performed attacks while cyber-warfare appears for 2016 as the 4th most common motive²⁵². Two important things to note at this level: firstly, known/confirmed cases are the top of the iceberg. This is because espionage campaigns are difficult to identify. And once identified are difficult/costly to analyse. It is believed that cyber-espionage is the motive of much more undetected campaigns²⁵³. To this extend, the assessed descending trend of this threat may not be fully valid. Secondly, cyber-espionage is much targeted: it uses the same methods as cyber-crime, but it possesses intelligence allowing to lure victims much more efficiently.

- In 2016 we have seen a very interesting ATP campaign that was entirely crafted from existing code found in various online fora: the copy-paste APT²⁵⁴. It is noticeable that all tools necessary for a rather complex campaign are available online, accessible by everyone. Nonetheless, the attack vector used has typical APT characteristics, both by the complexity of the attack vector and the efficiently in targeting military personnel and organisations. Allegedly, the campaign has infected some 2500 endpoints. Being typical for this kind of attacks, the initial infection has been performed by means of a phishing message.
- In the reporting period, another very interesting event was the compromise of tools that were allegedly used by NSA^{255,256}. In particular, a hacker group has claimed to be in the possession of a large amount of tools used by the "Equation Group", a group associated to NSA. They have started an auction to sell this material. Though it is not clear how this hack has been achieved, the tools were based on zero-day vulnerabilities of CISCO routers²⁵⁷. One of the interesting questions regarding this

²⁴⁹ http://www.euronews.com/2016/06/15/cyberspace-is-officially-a-war-zone-nato, accessed November 2016.

²⁵⁰ http://www.defensenews.com/story/defense/international/europe/2016/04/27/germany-cyber-it-armed-forces-military-branch/83590028/, accessed November 2016.

²⁵¹ http://www.heise.de/newsticker/meldung/Groesstes-deutsches-Cyber-Forschungszentrum-entsteht-an-Muenchner-Bundeswehr-Uni-3280543.html, accessed November 2016.

²⁵² http://www.hackmageddon.com/category/security/cyber-attacks-statistics/, accessed November 2016.

https://www.ncsc.nl/binaries/content/documents/ncsc-en/current-topics/cyber-security-assessment-netherlands/cyber-security-assessment-netherlands-2016/1/CSAN2016.pdf, accessed November 2016.

https://s3-us-west-2 amazonaws.com/cymmetria-blog/public/Unveiling_Patchwork.pdf_accessed November 2016.

²⁵⁴ https://s3-us-west-2.amazonaws.com/cymmetria-blog/public/Unveiling_Patchwork.pdf, accessed November 2016.

²⁵⁵ https://securelist.com/blog/incidents/75812/the-equation-giveaway/, accessed November 2016.

²⁵⁶ https://www.enisa.europa.eu/publications/info-notes/the-201cshadow-brokers201d-story, accessed November 2016.

²⁵⁷ http://arstechnica.com/security/2016/08/nsa-linked-cisco-exploit-poses-bigger-threat-than-previously-thought/, accessed November 2016.



incident are the implications of hacking national security (or even military) and coming to the possession of cyber-tools/weapons. Such a successful operation may end up with a horror scenario of a malicious actor be in the possession of tools able of "massive destruction" at least in the cyber-space.

- Another interesting issue that has arose in the reporting period is the deployment of espionage and surveillance/interception tools by rogue states and organisations that do not respect human rights or do not follow lawful practices^{258,259}. These tools were used to monitor journalists and human rights activists²⁶⁰. On this occasion, the cyber-security community might need to start discussions on possible measures to avoid that such tools come to the hands of malicious users or are used to victimize user groups. Given the turnover achieved by cyber-crime, one could not even exclude that such tools may come in the possession of cyber-criminals!
- The cases mentioned in the two bullet points above have one thing in common: both base their attack vectors on zero-day vulnerabilities. That is, their tools abuse vulnerabilities that are publicly unknown, yet only available to the developer of the tools. Especially in 2016 we have seen quite some zero-day vulnerabilities being in the possession of companies/groups/actors that are supposed to be close to national security agencies. Just as the possession of powerful cyber-espionage tools, the community needs to discuss the conditions under which vulnerability hunting is being performed and under which known vulnerabilities are being made public²⁶¹.
- Though in 2016 we have seen very sophisticated ATPs²⁶², it is believed that high capability agents (i.e. nation states and military operations) will capitalize in the future on more off-the-self campaigns¹⁵⁹. Hence, departing from the investment of new vulnerabilities (see bullet above), they will orchestrate their attacks by using available/common attack techniques. This tactic will enhance stealthiness: custom, highly sophisticated tools are easier to trace and locate (e.g. to be attributed to providers and geography). Nonetheless, known vulnerabilities are almost equally available in the majority of IT-environments, in a manner that is appropriate at least for the infiltration phase.
- An excellent resource with extensive information about APTs has been found²⁶³. It contains
 comprehensive details about APTs and all related components such as operations, malware,
 geographies, etc. Moreover, it is a good summary of attacks according to sectors and asset groups. This
 material can be used to assess exposure and understand attack tactics.

Observed current trend for this threat: decrease

Related threats: Identity theft, Web application attacks, Web based attacks, Data breaches.

²⁵⁸ http://surveillance.rsf.org/en/hacking-team/, accessed November 2016.

²⁵⁹ http://www.nytimes.com/2016/09/03/technology/nso-group-how-spy-tech-firms-let-governments-see-everything-on-a-smartphone.html?_r=2, accessed November 2016.

²⁶⁰ http://motherboard.vice.com/read/government-hackers-iphone-hacking-jailbreak-nso-group, accessed November 2016.

²⁶¹ https://www.enisa.europa.eu/publications/info-notes/responsible-vulnerability-disclosure-and-response-matter, accessed November 2016.

²⁶² https://securelist.com/analysis/publications/75533/faq-the-projectsauron-apt/, accessed November 2016.

²⁶³ https://docs.google.com/spreadsheets/d/1H9_xaxQHpWaa4O_Son4Gx0YOIzlcBWMsdvePFX68EKU/pubhtml#, accessed November 2016.



Authoritative Resources 2016: "Cyber Security Assessment Netherlands, CSAN 2016", National Cyber Security Centre²⁵³, "UNVEILING PATCHWORK – THE COPY-PASTE APT", Cymmetria²⁵⁴, "2016 Data Breach Investigations Report", Verizon²¹⁶.

Kill Chain:

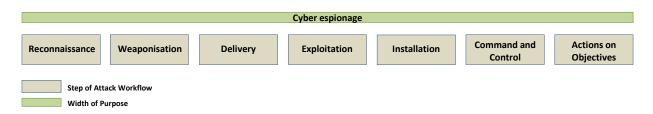


Figure 19: Position of Cyber espionage in the kill-chain

Mitigation vector: Due to the comprehensive nature of this threat, it would contain several mitigation measures found in other threats of this report. Following advice found²¹⁶, baseline mitigation controls for this threat are:

- Identification of mission critical roles in the organisation and estimation of their exposure to espionage risks. Based on business information (i.e. business intelligence), risks to businesses and level of espionage risks are being evaluated.
- Creation of security policies that accommodate human resource, business and operational security
 controls to cater for risk mitigation regarding loss of human resources and business assets. This will
 include rules and practices for awareness raising, corporate governance and security operations.
- Establishment of corporate practices to communicate, train and apply the developed rules and keep operational parts defined up and running.
- Development criteria (KPIs) to benchmark the operation and adapt it to upcoming changes.
- Depending on the risk level assessed, whitelisting for critical application services should be developed.
- Vulnerability assessment and patching of used software should be performed regularly, especially for systems that are in the perimeter, such as web applications, web infrastructure and office applications.
- Implementation of need to know principle for access rights definition and establishment of controls to monitor misuse of privileged profiles.
- Establishment of content filtering for all inbound and outbound channels (e-mail, web, network traffic).



3.17 Visualising changes in the current threat landscape

This chapter provides a visualization of the changes assessed in 2016's landscape in comparison to the one of the previous year (see Figure 20). Besides changes in ranking, the figure also displays the trends identified for each threat. The interesting phenomenon of having some threats with stable or decreasing trend climbing up the ranking, is mostly due to the fact that, albeit stagnation/reduction, the role of this threat in the total landscape has grown, for example through volume of malicious activities, identified incidents, breaches attributed to the threat, etc. Similarly, other threats with increasing trend are lowered in the ranking (e.g. 2016's threat ranks 10-12 in the table below). This is due to threats climbing to higher positions of the ranking, inevitably leading to lowering all other threats below.

Top Threats 2015	Assessed Trends 2015	Top Threats 2016	Assessed Trends 2016	Change in ranking
1. Malware	0	1. Malware	0	\rightarrow
2. Web based attacks	0	2. Web based attacks	0	\rightarrow
3. Web application attacks	0	3. Web application attacks	0	\rightarrow
4. Botnets	U	4. Denial of service	0	1
5. Denial of service	0	5. Botnets	0	lack lack lack
6. Physical damage/theft/loss		6. Phishing		1
7. Insider threat (malicious, accidental)	0	7. Spam	O	1
8. Phishing	\Rightarrow	8. Ransomware		1
9. Spam	U	9. Insider threat		lacksquare
10. Exploit kits	0	10. Physical manipulation/damage/ theft/loss	0	\
11. Data breaches	\Rightarrow	11. Exploit kits	0	lack lack lack
12. Identity theft	\Rightarrow	12. Data breaches	0	\
13. Information leakage	0	13. Identity theft	O	lacksquare
14. Ransomware	0	14. Information leakage	0	\
15. Cyber espionage	0	15. Cyber espionage	U	\rightarrow

Legend: Trends: **①** Declining, **②** Stable, **①** Increasing Ranking: **↑**Going up, **→** Same, **↓** Going down

Figure 20: Overview and comparison of the current threat landscape with the one of 2015.



4. Threat Agents

4.1 Threat agents and trends

In the reporting period, we have observed advances made by both "cyber-hunters" and "cyber-huntees" - the good and the bad guys. These developments go along the lines assessed in previous years and seem to make up the golden rule in cyber-threat agents domain: cyber-threat agents are always a step ahead of the defenders. As this race continued in 2016, there are some changes in the state-of-play. These changes are reflected in the characteristics of both attackers and defenders and include: motivations, level of capabilities, focus, level of preparedness, striking power, etc.

Hence, one can differentiate the current state-of-play by looking at details of behaviours of both groups. Such a comparison shows that in 2016 defenders:

- Expanded their knowledge on modus operandi: by using/implementing cyber-threat intelligence,
 defenders have put themselves in the position to increasingly collect information on modus operandi.
 This has been achieved by projecting attack methods to business and product processes. This allows
 for a better proactive defence of important business assets (see also Figure 3). Tough still at an initial
 phase, this development goes to the right direction towards an effective proactive protection strategy.
- Investigated and Implemented methods to de-anonymize dark net: in the reporting period, assessed weaknesses of common anonymization platforms and methods have been identified and used for the successful identification of adversaries²⁶⁴. It is interesting that this trend has been observed for virtual currencies²⁴⁶.
- Understood that defence is one main course of action: hence defence tactics have been analysed and assigned to the phases of a hunting maturity model²⁶⁵. Part of this development is the identification of various defence capabilities and the introduction of active/offensive defence. This is quite an interesting development as it may significantly change the way threats are surfaced in organisations^{266,267}.
- Active defence has started to be implemented: by means of dedicated practices, methods, roles and teams, member states have started with the implementation of active defence²⁶⁸. The use of security teams to support this has started being re-discussed²⁶⁹,²⁷⁰ and become part of cyber-security defence strategy.

At the same time attackers:

• Understand how to use publicly available intelligence: by leveraging on available information - i.e. on vulnerabilities, malicious code and best practices on anonymization techniques - adversaries

https://crypto.stanford.edu/seclab/sem-14-15/pustogarov.html, accessed November 2016.

https://www.sans.org/reading-room/whitepapers/analyst/who-what-where-when-effective-threat-hunting-36785, accessed November 2016.

²⁶⁶ https://theglobalobservatory.org/2016/11/cybercrime-active-defense-mirai-botnet/, accessed November 2016.

²⁶⁷ https://cchs.gwu.edu/sites/cchs.gwu.edu/files/downloads/CCHS-ActiveDefenseReportFINAL.pdf, accessed November 2016.

²⁶⁸ http://www.theregister.co.uk/2016/09/16/uk gov active cyber defence/, accessed November 2016.

²⁶⁹ https://danielmiessler.com/study/red-blue-purple-teams/, accessed November 2016.

²⁷⁰ http://redteams.net/, accessed November 2016.



implement their learning curve. The use dark web to exchange information among groups is one main channel for exchanging this information.

- Try to avoid attack methods that inherently unveil their identity: threat agents do very selectively chose their attack practices with the aim to avoid attribution. In particular high-capability state-sponsored actors seem to depart form APT attacks that unveil their identity through nature of used tools. Instead, more "plain vanilla" TTPs are used, while the efficiency is increased through the targeted manner of the campaign.
- Continue maturing and marketing their infrastructures: cyber-threat agents invest significant amounts from their profits to advance and mature their infrastructures. This translates in more innovative tactics and techniques incorporated into tools used. Code sharing is a main element that contributes to this advancement. At the same time, developed infrastructures are offered by means of various usecases to end-user who can use them on their behalf. In the reporting period we have seen maturity steps taken in this direction, in particular in the area of ransomware²⁷¹. All in all and as explained in the top cyber-threats the requirements to enter cyber-crime has been lowered through these service offerings.

The above mentioned points largely demonstrate the boundaries of the "race" between attackers and defenders. This race has led to the following developments/observations in the cyber-space:

- In the reporting period we have seen law-enforcement agencies being very active with arrests of cyber-criminals and infrastructure takedowns. Liaisons with sector organisations were key in identifying malicious activities and infrastructure takedowns. However, as no statistical evidence could be assessed, no conclusions about trends in convictions of cyber-criminals can be made.
- Adversaries have increased cyber-crime "capitalization" to new all-time records. The monetization trend has led to record turnovers for cyber-crime activities and this trend seems to continue.
- Though defender engagements, the entry level threshold has been raised. Yet, through available information, the entry level capability of novice hackers is higher, thus partially compensating advancements of defenders. This may lead to less "opportunistic", low capability hacking. But at the same time, advances in multi-tenant malicious infrastructures come to neutralize counterbalance this.
- The assessed gap between the time to compromise and time to detect increased further in 2016²¹⁶: defenders are in the position to detect incidents at a lower speed as they are caused. This trend needs to be reversed in order to at least stabilize the effects of malicious activities of cyber-criminals.

4.2 Top threat agents and motives

In this chapter we present an outline of top threat agent groups. It includes observations about their motives and main trends assessed with regard to their capabilities. This is a complementary view to the threat assessments (including tools, methods and tactics) presented within the top cyber-threats (see chapter 3) and the attack vectors (see chapter 5).

Just as in previous threat landscapes, in this year we consider the following threat agents' groups: cyber-criminals, insiders, cyber-spies, hacktivists, cyber-offenders, cyber-fighters, cyber-terrorists and script-kiddies. It should be noted that the sequence of mentioning is according to their engagement in the threat landscape^{216,253,272}. Some of the sources found, tend to describe threat agents as a set of motives. Though

²⁷¹ https://www.flashpoint-intel.com/book/ransomware-as-a-service/, accessed November 2016.

²⁷²https://www.gov.uk/government/uploads/system/uploads/attachment_data/file/564268/national_cyber_security _strategy.pdf, accessed November 2016.



equally useful, this description does not embrace capability levels, group identification and dynamics aspects.

The assessed cyber threat agent groups are as follows:

Cyber-criminals are the most active threat agent group in cyber-space, being responsible for at least two third of the registered incidents²⁷³. While the generic characteristics of this threat agent group are similar to the ones assessed in the previous years, the group has undergone some further maturity and progress, merely regarding its capabilities and used techniques to maximize monetization. As regards the capabilities, in the reporting period we have seen advancements in the scale of attacks: combinations of various platforms (i.e. mobile, social and technical) are key to achieve penetration in sectors like banking and e-health. Moreover, the effective management of large malicious infrastructures has been a demonstration of operational capabilities; this has been observed in respect to botnet operations 120, update actions of exploit kit infrastructure²⁰⁵, but also the orchestration of very massive DDoS attacks through IoT devices¹⁰⁰. As regards the used techniques, in 2016 there has been a concentration on ransom and extortion campaigns. This has been achieved by crafting malicious functions in ways so that not much options had left open to victims to regain control over their data, as to pay the ransom. A further "novelty" of this year was the use of DDoS as a means to blackmail victims by attacking their service availability²⁵³. Finally, worth reporting is the ability of cyber-criminals to establish anonymity for their operations, transactions and money laundering. This has led to low level of attributions and new records of cybercrime turnovers. Last but not least, affiliate programmes^{274,275} and marketing of cyber-crime-as-a-service²⁷¹ are some important achievements; in these areas we have seen advancements that have put forward approaches from previous years.

For another year, **insiders** have been one of the main actors to threaten their organisations, both intentionally and unintentionally. Intention, negligence and error are the three sources of threats attributed to this group, intention is source of the fewer incidents. Most typical are violations of existing security policies through negligence and user errors. Most insider threats are observed by privileged users, followed by contractors and employees. It is worth mentioning, that form the own employees, one group that may cause significant impact are executive managers. This is because of their access to intellectual property information, often the most desirable asset from the point of view of competitors and thus primary subject of monetization. An important issue that needs to be mentioned here, is the blurry nature of this threat group. This is because insiders are very often victims of targeted attacks (e.g. web based attacks and phishing). Usually, these attacks result in loss of credentials that are then abused to get access to data/services. Given the difficulty in attribution, these incidents may be erroneously assigned to insiders. As regards capabilities and tools used by insiders have been mostly covered in the corresponding threat (see section 3.14). Moreover, given the availability of strong financial capabilities of cyber-crime and state-sponsored agents, it is possible to assume blurriness among insiders and these threat agent groups.

Given the quite high number of large events, commercial developments and international conflicts, 2016 has been a quite busy year for **hacktivists**²⁷⁶. Examples of those events were the Euro 2016 Football Tournament, the Olympic Games, political developments in Turkey and Syria, but also the merger of

²⁷³ http://www.hackmageddon.com/, accessed November 2016.

²⁷⁴ http://www.bleepingcomputer.com/news/security/the-petya-and-mischa-ransomwares-part-of-a-new-affiliate-service/, accessed November 2016.

²⁷⁵ https://blog.fortinet.com/2016/09/12/from-shark-to-atom-ransomware-service-offers-generous-returns, accessed November 2016.

²⁷⁶ https://www2.deloitte.com/content/dam/Deloitte/us/Documents/risk/us-aers-hacktivism.pdf, accessed November 2016.



Monsanto and Bayer. The protests have been on typical activist themes such as environmental policy, discrimination, corruption, pacifism, public health issues, support of minorities, media²⁷⁷, etc. Though reported being between 3rd and 4th in the threat agent ranking, hacktivists activities may be consider as stable over the years, causing low to medium impact damage through denial of service, data leaks and defacement campaigns²⁷⁶. Their activities continue to have the creation of embracement and consequently public awareness. Experience shows that hacktivists cooperate on a group basis without any leadership schemes. Rather they consists of groups of hackers who –based on various events - are connected on an ad-hoc manner whenever they ideology contradicts to some national or international developments. It is interesting that their activities might even be supportive to international, institutional initiatives directed towards aggressive fringe groups²⁷⁸.

State-sponsored actors, the cyber-spies have been approx. the fourth most active threat agent group (in the table below cyber-spies are divided according to their motives in the categories Nation States and Corporations). Formally speaking, this threat group would include intelligence agencies and military organisations. This is a common way of looking at this group²⁵³. It seems to make perfect sense, as far as command structure, targets and means are not taken into account. As a matter of fact, due to the early maturity of military cyber-capabilities it is not perfectly clear where the differentiation between cyberspying and cyber-combating might be. We expect this to change in the coming years. Coming back to the characteristics of this threat agent group, one has to note that there are interesting developments in this area in 2016²⁷⁹. In particular, for the first time we have seen a breach of massive state-sponsored tools²⁵⁶. This major event raises important questions in the cyber-security community, namely if the loss of highend state-sponsored cyber-tools are equivalent to loss of heavy weapons. Should, for example, this loss have been caused by cyber-criminals, one might imagine any catastrophic impact following such event²⁸⁰. Another important development in this threat agent group regards a shift in their tactics: it seems that state-sponsored activities try to be as stealthy as possible regarding their tools and tactics. In other words, specially-crafted tools are used as less as possible to evade recognition of their trails and eventually attribution. Rather, off-the-shelf tools and methods are used, just as the ones used by cyber-criminals. In this way, and due to the low level of attribution, activities of these groups mingle with the vast cyber-crime mass and stay undetected. Moreover, it has been reported that often cyber-espionage attacks are contracted to other companies or other groups^{281,282,253}. This this strategy generates risks for loss of powerful cyber-tools and leakage of top secret information (aka whistleblowing). Finally, one should mention in this respect alleged influence in election processes from state-sponsored actors: both in the

²⁷⁷ https://blog.sensecy.com/2016/09/21/opclosedmedia-hacktivists-target-the-media-sector/, accessed November 2016.

²⁷⁸ http://motherboard.vice.com/read/anti-isis-hacktivists-are-attacking-the-internet-archive, accessed November 2016

²⁷⁹ https://www.ft.com/content/d63c5b3a-65ff-11e6-a08a-c7ac04ef00aa, accessed November 2016.

²⁸⁰ http://www.007.com/, accessed November 2016.

²⁸¹ https://intelnews.org/2016/10/10/01-1990/, accessed November 2016.

²⁸² https://theintercept.com/2016/10/24/darkmatter-united-arab-emirates-spies-for-hire/, accessed November 2016.



recent US election as well as future European elections, parties see the risk of influence through cyberattacks^{283,284,285,286}.

Cyber fighters are nationally or religiously motivated groups that have been assigned to aggressive, high capability campaigns^{287,288}. Being led by ideological values, this group may move in the "grey zone" between activists, terrorists and cyber-spies and cyber-army. Fact is, that assessments assign to this threat agent group very high capabilities²⁸⁹; hackers from this group – and in particular from Syrian Electronic Army - belong to the most wanted cyber-threat agents by law enforcement agencies²⁹⁰. Allegations show that members of this threat agent group are distributed in the globe and ally to run their operations. Typical attack vectors of this group are denial of service, social engineering and phishing attacks. Their aim is to embarrass and deface media, but also governments, companies and banks. They are considered to be very active and very efficient in their campaigns²⁹¹. Organisations that might consider themselves belonging to their targets may need to take strong security measures.

The recent terroristic attacks, the following media reports and international engagements against ISIS has move the focus of the cyber-security community to **cyber-terrorism**. Yet no known terroristic threat can be attributed to cyber-terrorists (named also cyber-jihadism), some hacker groups are considered acting with jihadist objectives, in many cases being openly pro IS. However, the term cyber jihad is supposed to include additional groups like al Qaeda, Boko Haram, etc. Given recent developments against ISIS, some cyber-security organisations have invested some efforts in assessing capability level and available tools^{292,293}. Their activities are mainly concentrated in hacking, defacements and hijacking of social media accounts. As reported, in the reporting period ISIS cyber-terrorists have been located monitored and killed in Syria. This makes evident that national security services are tracking these individuals with high profile and high capability campaigns with the aim of their final elimination. Current assessments of cyber-terrorist capabilities show that they are using available anonymization tools and techniques, while some communication takes place in the dark web. To this extend, they possess "main stream" knowledge, while they are going along new IoT targets to intercept surveillance systems²⁹⁴. Another issue that may hinder them is the aversion of other fellow hackers to engage in jihad-motivated activities. Yet, by using "cyber-crime-as-a-service" they will be in the position to launch massive attacks against their targets.

There is certainly a category of threat agents that are copycats and/or hack for fun, or grudge. These are occasional actors with usually low capabilities, often covered by the threat agent group **script kiddies**. This is typically a low capability and low motivation group that exercises in their hacking capabilities. Just as any

²⁸³ http://freebeacon.com/national-security/clinton-email-server-hit-cyber-attacks-russians-hackers/, accessed November 2016.

²⁸⁴ http://www.spiegel.de/politik/ausland/hillary-clinton-und-der-email-hack-stecken-donald-trump-und-russland-dahinter-a-1116367.html, accessed November 2016.

²⁸⁵ https://www.theguardian.com/world/2016/nov/08/russian-cyber-attacks-could-influence-german-election-saysmerkel, accessed November 2016.

²⁸⁶ http://www.fiia.fi/en/publication/628/election_hacking_in_democracies/, accessed November 2016.

²⁸⁷ https://en.wikipedia.org/wiki/Syrian_Electronic_Army, accessed November 2016.

²⁸⁸ https://www.facebook.com/Anonghost.officiel/, accessed November 2016.

²⁸⁹ https://community.hpe.com/t5/Security-Research/Understanding-the-Syrian-Electronic-Army-SEA/ba-p/6040559#.WC6xg3pjL-U, accessed November 2016.

²⁹⁰ http://thetechnews.com/2016/04/03/introducing-fbis-most-wanted-cybercriminals/, accessed November 2016.

²⁹¹ http://www.zone-h.org/archive/notifier=AnonGhost?zh=1, accessed November 2016.

²⁹² http://icitech.org/wp-content/uploads/2016/06/ICIT-Brief-The-Anatomy-of-Cyber-Jihad1.pdf, accessed November 2016.

²⁹³ https://www.flashpoint-intel.com/book/tech-jihad-dissecting-jihadists-digital-toolbox/, accessed November 2016.

²⁹⁴ http://securityaffairs.co/wordpress/53048/terrorism/isis-surveillance-cameras.html, accessed November 2016.



other of the low-capability threat agent groups, this one may become dangerous by using available information on tools, anonymization, attack methods, etc. Even more serious can be the activities of this group if they manage to use crime-as-a-service-offerings that are available in the dark market. Given current prices, quite some damage could be done by using their pocket money. Risk that can be surfaced by this target group is to unintentionally be associated with any operation related to cyber-terrorism and thus get engaged within the cyber-battlefield. As a final note: talented IT individuals are increasingly engaged in cyber-security challenges organised by various organisations and member states²⁹⁵. In such events, the interests of talented young hackers can be channelled to the right direction, by at the same time earning recognition and respect by their mates and by cyber-security community.

Concluding this chapter, we would like to deliver some comments regarding still very "foggy" areas of the cyber-threat landscape. For the sake of this discussion we call this cyber offenders and other "grey zone" agents. With these terms we would like to focus reader's attention to the following rather unknown parameters of threat agents:

- While cyber-warfare has been announced as an activity area, it is not known if nation states engage in this area. Just very recently, UK was maybe the first state admitting involvement in a cyber-space military campaign²⁹⁶.
- In the defender camp, skill shortage in cyber-security has been assessed long ago²⁹⁷. Nowadays, some nation states announce development of cyber-armies counting some thousands cyber-soldiers⁵². Surely, this development may lead to "cannibalism" effects in the corresponding job market. So one has to ask: is this "competition" on finding skills meaningful, or is it going to create some gaps in some fields of protection?
- In many cases it is very difficult to recognise in which threat agent group an adversary belongs to. In some cases vivid movements from one group to the other may happen. Sure is, that if someone engages in some form of hacking, they will attract the attention of national security. Depending on the group, this might be detrimental for the related individual. Minors engaging in hacking should be informed about the risks of this "hobby" the earliest possible. Is the community aware of this?

Some of the above points are taken up in the conclusions of this report (see chapter 6.2).

4.3 Threat Agents and top threats

The involvement of the above threat agents in the deployment of the identified top cyber-threats is presented in the table below (see Table 1). The purpose of this table is to visualize which threat agent groups are involve in which threats. This information is targeted towards stakeholders who are interested in assessing possible threat agent involvement in the deployment of threats. This information might be useful in identifying the capability level can be assumed behind the top threats and thus support in decisions concerning the strength of the security controls that are implemented to protect valuable assets.

²⁹⁵ http://www.europeancybersecuritychallenge.eu/, accessed November 2016.

²⁹⁶ https://www.schneier.com/blog/archives/2016/10/uk_admitting_of.html, accessed November 2016.

²⁹⁷ http://www.informationweek.com/strategic-cio/security-and-risk-strategy/cyber-security-skills-shortage-leaves-companies-vulnerable/d/d-id/1326463, accessed November 2016.



	THREAT AGENTS							
	Cyber- criminals	Insiders	Nation States	Corporations	Hacktivists	Cyber- fighters	Cyber- terrorists	Script kiddies
Malware	1	/	1	✓	1	✓	1	✓
Web-based attacks	1		/	/	✓	✓	1	1
Web application attacks	/		1	/	•	✓	1	/
Denial of Service	1		1	1	1	✓	/	✓
Botnets	1		1	/	1	1	1	1
Phishing	1	/	✓	•	✓	✓	/	
Spam	1	1	1	1				
Ransomware	1	1	1	/		1		1
Insider threat	1		1	1		1	1	
Physical manipulation / damage / theft / loss	1	•	/	/	/		/	/
Exploit kits	/		1	✓		✓		
Data breaches	1	1	1	/	•	✓	1	1
ldentity theft	/	1	1	✓	1	✓	1	/
Information leakage	1		/	/	1	1	/	/
Cyber espionage		1	1	/		1		

Legend:

Primary group for threat: ✓ Secondary group for threat: ✓

Table 1: Involvement of threat agents in the top cyber-threats

In this table we differentiate between threats that are typically deployed through a group (primary group of a threat) and threats that are secondarily deployed by a group. This differentiation is being graphically through the colours of the check symbols in the table (see also Legend in Table 1).



5. Attack Vectors

5.1 Introduction

The deployment of the different cyber threats assessed in the previous chapters is done by the launch of one or more attack vectors. Specifically, an attack vector is a means by which a threat agent can abuse of weaknesses or vulnerabilities on assets (including human) to achieve a specific outcome. In the correct context, the study of the different steps performed on an attack vectors can provide valuable information about how cyber threats can be materialized.

These description of the workflow of the attacks are important pieces of information in order to have a better understanding of cyber threats and the tactics, techniques and procedures (TTP) followed by threat agent, and gives to defenders the opportunity to implement appropriate defences to eliminate vulnerabilities.

In this ETL four common attack vectors have been analysed, namely i) common ransomware attacks, ii) common attacks to breach data, iii) distributed Denial of Services (DDoS) attacks and iv) targeted attacks. These four attack types have been selected because they present prevailing and habitual scenarios where different threats and high capability threat-agents converge.

For each attack vector, we present a brief description, introducing the attack vector together with any remarkable fact or characteristic. Later, in order to develop specific countermeasures or controls to mitigate any particular part of the attack, we expose its details by enumerating, step by step, different procedures, methods or resources followed by the threat agent to accomplish the attack.

Since kill-chains provide a generic classification scheme which is helpful for a better understanding of the method of an attack and is widely used in the rest of the ETL reports, references to the kill chain nomenclature may be found during the different descriptions, in the same way references to recent events are provided during the exposition. Finally, relations with the top threats and involved threat agents linked with this specific attack vector are provided.

5.2 Common ransomware attacks

The use of ransomware to perform large scale cyber extortion campaigns is increasing in the past years, "never before in the history of human kind have people across the world been subjected to extortion on a massive scale as they are today"²⁹⁸. The usual attack vector for cyber extortion using ransomware is the following:

- Attackers gather a massive amount of emails address, it can be done in different ways, and they can be
 collected by the attacker from different sources including previous data leakages or can be purchased
 by different underground channels. In the case of targeting specific organizations, social engineering
 attacks can be done in order get specifics email addresses.
- The attacker/s then creates a piece of malware focused on encrypting valuable information on the target, like documents, pictures or media files²⁹⁹. Most of the times, the encrypted information will be only possible to recover if the key is delivered by the attacker for that specific system. Sometimes, if the attacker does not have the needed knowledge to create the malware, is possible to obtain this

https://www.symantec.com/content/dam/symantec/docs/reports/istr-21-2016-en.pdf, accessed November 2016.

²⁹⁹ http://www.trendmicro.com/vinfo/us/security/news/cybercrime-and-digital-threats/ransomware-101-what-it-is-and-how-it-works, accessed November 2016.



- piece of malware on demand (crimeware/malware as a service³⁰⁰). Malware gangs offers affiliation programs³⁰¹ including all needed to perform ransomware activities.
- The attacker will perform the distribution of the malware, usually using phishing campaigns. This phishing is crafted in a way (sometimes referring to package delivery information or an invoice) which can be attractive for "unaware" users. The email will contain either the malware itself or an URL leading to it.
- Other usual vector for performing the distribution is injecting malicious code either in compromised sites or through malvertising ³⁰²to perform drive-by³⁰³or attacks using Exploit kits ³⁰⁴, which will check, redirect and exploit the victim's system depending his operating system, browser and plugins installed.
- Finally, if the infection is successful and the encryption is performed on the victim, information about the instructions for payment will be show to the user, in the recent times, ransomware relies on the use of TOR and Bitcoin for anonymity of the attacker activities and payment.
- Lately, new malware are implementing new methods to force victims to pay³⁰⁵, including threaten the victim to make public encrypted if the payment is not received, making the extortion more effective.

<u>Top Threats related:</u>

Malware, Web-based attacks, Phishing, Ransomware, Exploit kits, Information leakage

Threat Agents involved:

Cyber Criminals, Script Kiddies

5.3 Common attacks to breach data

A data breach is defined as "the intentional or unintentional release of secure or private/confidential information to an untrusted environment" ³⁰⁶. Usually, data breaches involves payment card information (PCI), personal health information (PHI), personally identifiable information (PII), trade secrets, or intellectual property. Attack vectors which may lead to a data breach scenario³⁰⁷ can be disparate and are usually performed as a multi-staged process:

Reconnaissance can be performed using different methods, usually the objective is to gather
information about the target organization's assets, either systems (searching for a vulnerability to
exploit) or persons which can lead to a "first step" on the organization. For this purpose collection of

³⁰⁰ http://www.forbes.com/sites/kevinmurnane/2016/07/15/ransomware-as-a-service-being-offered-for-39-on-the-dark-net/#43fa4f0c302d, accessed November 2016.

³⁰¹ https://blogs.sophos.com/2015/12/31/the-current-state-of-ransomware-ctb-locker/, accessed November 2016.

http://www.computerweekly.com/news/4500278672/Crypto-ransomware-lurks-in-ads-on-popular-websites, accessed November 2016.

³⁰³ https://heimdalsecurity.com/blog/wp-content/uploads/hs-How-a-drive-by-attack-happens.gif, accessed November 2016.

³⁰⁴ http://documents.trendmicro.com/images/TEx/articles/exploitkit-figure-1.jpg, accessed November 2016.

³⁰⁵ http://www.computerworld.com/article/3002120/security/new-ransomware-program-threatens-to-publish-user-files.html, accessed November 2016.

³⁰⁶ https://en.wikipedia.org/wiki/Data breach, accessed November 2016.

³⁰⁷ https://securityintelligence.com/wp-content/uploads/2014/01/TargetBreachAnatomy-v3.png, accessed November 2016.



data can be obtained from public available sources, from underground markets³⁰⁸ or performing particular actions like scanning or social engineering.

- Once the information is collected, the next step is the creation of an artefact to deliver or a payload to
 exploit a vulnerability on a specific system. Malware seems to be a common factor in different parts of
 the process in a data breach scenario: Can be found in the delivery together with social engineering or
 phishing³⁰⁹, performing automatic internal reconnaissance and spreading in the target network or
 during the actions on the objective by the exfiltration of information on the target systems³¹⁰.
- The delivery of the malware is usually performed through spear phishing or, in other cases, drive-by attacks. Recent malware pieces related with data breaches on Point of Sale devices (PoS) includes *RAM Scrapping* ³¹¹ functionalities for obtaining specific financial data from the infected devices.
- Once inside the organization, different actions can be performed in order access sensitive systems: collecting different information for exploiting other vectors, including credentials, sniffing and lateral movement on the network, privilege escalation on the system.
- The attacker can install or update other pieces of malware which can allow the remote command and control, data exfiltration or other actions on the objective.
- Once the information is ex-filtrated, and depending on the motivation of the attacker, different actions have been seen. Information is often used to perform cyber extortions, especially if the information is sensitive or valuable, in other cases, is sold in underground markets or publicly released through different channels like P2P networks or pastebin.

It is worth mentioning that data breaches are sometimes used as a part of hybrids attacks in a more complex scenario ³¹²which may be composed by data leakages, disinformation, denial of service attacks, coordinated social media campaigns and other actions³¹³, usually in order to obtain financial, political or geostrategic revenues, examples are found in the past US presidential³¹⁴ campaign or during the Ukrainian crisis³¹⁵.

Relation with Threats:

Malware, Web-based attacks, Web application attacks, Botnets, Phishing, Insider threat, Exploit kits, Data breaches, Identity theft, Information leakage, Cyber espionage

Relation with Threat Agents:

³⁰⁸ https://www.symantec.com/connect/blogs/underground-black-market-thriving-trade-stolen-data-malware-and-attack-services, accessed November 2016.

³⁰⁹ https://www.washingtonpost.com/news/the-switch/wp/2016/03/01/the-human-problem-at-the-heart-of-snapchats-employee-data-breach/, accessed November 2016.

³¹⁰ http://researchcenter.paloaltonetworks.com/2015/10/understanding-and-preventing-point-of-sale-attacks/, accessed November 2016.

³¹¹ https://nakedsecurity.sophos.com/2013/07/16/a-look-at-point-of-sale-ram-scraper-malware-and-how-it-works/, accessed November 2016.

https://www.wired.com/2016/11/real-hacker-threat-election-day-data-deception-denial/, accessed November 2016.

http://europolity.eu/wp-content/uploads/2016/07/Vol.-10.-No.-1.-2016-editat.7-23.pdf, accessed November 2016

https://www.theguardian.com/technology/2016/nov/16/wikileaks-elections-hackers-surveillance-technology, accessed November 2016.

https://advox.globalvoices.org/2016/05/11/ukrainian-activists-leak-personal-information-of-thousands-of-war-reporters-in-the-donbas/, accessed November 2016.



Cyber Criminals, Insiders, Nation States, Corporations, Hacktivist, Cyber Terrorists

5.4 Distributed Denial of Services (DDoS) attacks

The most common scenario of a DDoS attacks are normally performed by different devices against one or many specific targets, in many cases these systems were previously infected with malware through different methods like phishing campaigns or exploit kits³¹⁶ and controlled remotely, being able to perform orchestrated actions on demand, somehow, DDoS can be considered, as "actions on objectives" for other attacks vector, however, we can distinguish a common pattern which may lead to a DDoS attacks.

- In the case of recent IoT DDoS ³¹⁷ the use of crawlers (Shodan³¹⁸) and network scanners are common techniques of reconnaissance to find systems with a particular vulnerability or with default passwords which can be easy to abuse. In the same way, in amplification attacks, such DNS³¹⁹ and NTP³²⁰, a previous scanning of big IP address range is performed to explore for systems that can be used for this concrete matter, however, no compromised devices are needed, improperly configured services are used instead to perform specially crafted requests which can lead to massive responses to a target.
- Once the target is located and exploited, malware³²¹ is usually installed on the device in order to allow
 the attacker to perform remote actions, for example in the recent case of Mirai botnet³²²,
 reconnaissance, exploitation and spreading were performed automatically on different IoT systems,
 such IP webcams, home routers or DVRs, using a table of more than 60 common factory default
 usernames and passwords.³²³
- Once compromised, the malware establish communication with the control server (C2) and is able
 then to perform different actions remotely. In the specific case of amplification attacks, no control
 server is needed, the attacker just send a specially forged request to the previously collected list of
 misconfigured devices. However, the attacker can use a botnet of compromised devices to increase
 the number of spoofed requests, drastically boosting the volume of traffic directed at the targeted
 server.
- Attackers normally use a botnet, or even rent one for a particular purpose or campaign using underground forums and often, cybercriminals perform extortions to organizations or companies³²⁴ threatening to execute Denial of Service actions³²⁵. Is common to receive a small attack or evidence as a "demonstration of power" by the attackers followed by an email with their demands³²⁶ and the way of payment.

³¹⁶ http://www.trendmicro.com/vinfo/us/security/definition/exploit-kit, accessed November 2016.

https://threatpost.com/bashlite-family-of-malware-infects-1-million-iot-devices/120230/, accessed November 2016.

³¹⁸ http://arstechnica.com/security/2016/01/how-to-search-the-internet-of-things-for-photos-of-sleeping-babies/, accessed November 2016.

³¹⁹ https://www.incapsula.com/ddos/attack-glossary/dns-amplification.html, accessed November 2016.

³²⁰ https://www.incapsula.com/ddos/attack-glossary/ntp-amplification.html, accessed November 2016.

³²¹ https://www.incapsula.com/blog/malware-analysis-mirai-ddos-botnet.html, accessed November 2016.

http://searchsecurity.techtarget.com/news/450401962/Details-emerging-on-Dyn-DNS-DDoS-attack-Mirai-IoT-botnet, accessed November 2016.

³²³ https://en.wikipedia.org/wiki/Mirai %28malware%29, accessed November 2016.

http://www.computerworlduk.com/security/story-of-ddos-extortion-attack-how-one-company-decided-take-stand-3642016/, accessed November 2016.

³²⁵ http://www.computerworld.com/article/3061813/security/empty-ddos-threats-deliver-100k-to-extortion-group.html, accessed November 2016.

http://www.ibtimes.co.uk/armada-collective-hackers-launch-bitcoin-extorting-ddos-attacks-unwitting-victims-1579789, accessed November 2016.



Recent DDoS attacks using (Internet of Things) IoT devices³²⁷ and affecting different Internet services³²⁸ has exposed how this threat can be easily used to perform devastating actions on specific objectives, including basic Internet infrastructure³²⁹. Even though some of these compromised devices are not powerful in term of processing, they can generate massive amounts of bogus traffic³³⁰ to swamp targeted servers.

Relation with Threats:

Malware, Web-based attacks, Web application attacks, Denial of Service, Botnets

Relation with Threat Agents:

Cyber Criminals, Nation States, Hacktivist, Cyber terrorists, Script Kiddies

5.5 Targeted attacks

Targeted attacks are malicious attacks that are aimed to a specific individual, company, system or software based on some specific knowledge regarding the target, as a particular example, APT³³¹ (advanced persistent Threat) can be considered a complex targeted attack. Targeted attacks, unlike other attacks, are not widespread which make it more difficult to detect and contain, is common the creation of campaigns for specific objectives, designed to compromise a target infrastructure. Attack vector on targeted attacks uses to:

- Threat agents, as a first step, identify, collect and gather available information, public or by other channels about the target organization. This information can range from emails address to application and software used or websites most visited. Sometimes, attackers uses social engineering techniques to obtain valuable information³³², even contacting directly to the organization or through previous identified key stakeholders. The target is the creation of more convincing artefacts, identify possible vulnerable application or the identification of key person to perform the delivery.
- With this information, threat agents can create a plan of action specific for that target and proceeds to create specially crafted artefacts. It could include customized phishing and malware, exploits for specific systems.
- In targeted attacks is common the use of watering holes attacks ³³³ as a delivery method: Compromising the most common visited sites for the target (organization or individual) in order to be able to perform drive-by attacks which can lead to the victim browser exploitation. Sometimes this technique is combined with the use of zero days exploits.

http://www.welivesecurity.com/2016/10/24/10-things-know-october-21-iot-ddos-attacks, accessed November 2016.

³²⁸ http://www.pcworld.com/article/3133847/internet/ddos-attack-on-dyn-knocks-spotify-twitter-github-etsy-and-more-offline.html, accessed November 2016.

http://searchsecurity.techtarget.com/news/450401962/Details-emerging-on-Dyn-DNS-DDoS-attack-Mirai-IoT-botnet, accessed November 2016.

³³⁰ http://securityaffairs.co/wordpress/51726/cyber-crime/ovh-hit-botnet-iot.html, accessed November 2016.

³³¹ http://documents.trendmicro.com/images/TEx/articles/targeted-attack-stages.jpg, accessed November 2016.

http://www.itbusiness.ca/wp-content/uploads/2011/12/symantec.jpg, accessed November 2016.

³³³ https://en.wikipedia.org/wiki/Watering_hole_attack, accessed November 2016.



- Other sophisticated attacks can use infected media for circumvolving external network defences or for penetrating in to airgaps³³⁴, and supply chains attacks ^{335 336}
- If the execution of the code is performed successfully on the victims system, the malicious artifact performs the installation of additional malware, usually by downloading from a remote site and subsequently stablishing a communication channel with the adversary (command and control) in order to perform different actions on objective (data exfiltration, lateral movement, obtaining company information)

In some cases, capabilities and the high degree of planning, knowledge, orchestration and resources, this kind of attacks are usually attributed to threat actors not related with cybercrime. Due to the duration (is usual that this kind of attacks remains undetected for log time) and the expected low economical revenue of the attack, it is assumed that only state sponsored espionage can sustain an attack of this nature.

Relation with Threats:

Malware, Web-based attacks, Web application attacks, Botnets, Phishing, Insider threat, Exploit kits, Data breaches, Identity theft, Information leakage, Cyber espionage

Relation with Threat Agents:

Cyber criminals, Insiders, Nation States, Corporations, Hacktivists, Cyber Fighters, Cyber terrorists, Script kiddies

KrWEjffgbgM/V4ZzHftbVgI/AAAAAAAAAIo/O962UNy7e1EPhjG2NRsqZNriVQT8so2hACLcB/s1600/777.png, accessed November 2016.

https://securelist.com/analysis/publications/75533/faq-the-projectsauron-apt/, accessed November 2016.

³³⁵ https://en.wikipedia.org/wiki/Supply_chain_attack, accessed November 2016.

³³⁶ https://1.bp.blogspot.com/-



6. Conclusions

6.1 Main cyber-issues ahead

This chapter summarizes the most salient issues from this year's cyber-threat landscape. It is a collection of issues that - according to their significance but also the potential consequences they may have in the cyber-space - will challenge the cyber-security community in the coming months/year in various degrees of intensity. Though some causality can be found behind the sequence of the points below, no prioritisation or ranking has been applied. Each issue has been subsumed by means of few words that try to summarize the topic (in bold).

Cyber-mediatic vs. cyber-silent: Just as in previous assessments, in the reporting period we have seen a lot of headlines on cyber-matters, mostly security incidents. Knowing since some time now the role of media, one might expect that adversaries may also "misuse" them with the aim to attract the attention of the public to the wrong direction. The reason is simple: in attack tactics smoke-screening is an important, yet effective technique. Behind "mediatic" attacks, there might be some hidden objective such as attacks on the real target, whereas the front-side attack has just a deceptive character. The appetite of media for any type of cyber-attack is quite big, however, media may contribute in achieving a negative effect: "The Shepherd Boy and The Wolf" — effect. Users will become disinterested about or get used to media reports on cyber-threats and will disregard their real risk exposure 338. This is the worst thing that can happen in the cyber-protection battle.

Maliciously augmented reality: Main question of any miscreant is how to affect reality²⁸⁰. In 2016 we have seen a series of such attempts, in most cases trying to affect the US elections, allegedly launched through cyber-operations^{283,284,339,286}. Though this is not the first attempt to manipulate reality through virtual artefacts³⁴⁰, this is a very new development in cyber-scape³⁴¹. The fact that there has been an attempt to affect political developments in democracies is a quite scary scenario. The cyber-community is quite alerted by this development. It is apparent that cyber-attacks now include multiple layers, that is, they affect more than one channels. In this year, these attacks have included hacking, leakage and media influences. And the achieved results are impressive. Facebook has reacted by announcing their attempt to stop fake news³⁴². Given the potential role of both cyber-criminals and state sponsored actors with regard to multi-level cyber-attacks, one can easily understand the impact and range of this attack type may achieve in the future. It is expected that this matter will be taken up very soon by governmental/security organisations and digital service providers alike.

³³⁷ http://www.english-for-students.com/The-Shepherd-Boy-and-The-Wolf.html, accessed November 2016.

https://www.weforum.org/agenda/2016/11/moving-beyond-fear-uncertainty-and-doubt, accessed November 2016.

³³⁹http://www.slate.com/blogs/the_slatest/2016/09/28/fbi_says_it_has_detected_more_attempts_to_hack_voter_r egistration_systems.html, accessed November 2016.

http://www.manufacturing.net/news/2015/06/report-russian-internet-trolls-behind-louisiana-chemical-explosion-hoax, accessed November 2016.

³⁴¹ https://bobsullivan.net/election2016/scientists-have-evidence-that-hackers-cost-hillary-the-election-wrong-our-election-process-really-really-wrong/?utm_source=BobSullivan.net&utm_campaign=3a193217e5-RSS_EMAIL_CAMPAIGN&utm_medium=email&utm_term=0_edc212b71b-3a193217e5-198020001, accessed November 2016.

³⁴² http://www.zdnet.com/article/facebooks-zuckerberg-details-plan-to-stop-fake-news/, accessed November 2016.



Break spiral of breaches: Data breaches increase, because cyber-criminals are becoming more successful with their campaigns. But when the breached data contains identity information, it is being used to breach more data. And this data contains more identity information and so on. The vicious cycle of data breach is a spiral that is being constantly enlarged. This inherently leads to a bigger gap between time to compromise and time to detect²¹⁶. Given that attribution is difficult, defenders might need to concentrate on taking down of market places selling breached data and disrupt other means of dissemination of this information. At the same time, the maturity level of security management will need to be increased, especially for low capability user groups.

What is a cyber-weapon? One can easily imagine the impact of breaking into a military depot and stealing weapons. It would be very high, in particular if those weapons are of high destruction power. Is such an event comparable with the loss of cyber-tools used by a national security organisation³⁴³? What is the impact of such a loss, especially given the fact that the software can be endless copied and fall in the hands of cyber-criminals? Is a 1TB DDoS attack-capability a cyber-weapon? These questions are extremely important and extremely relevant for the cyber-security and national security community. Such a discussion would need to embrace a variety of players, both within and outside the cyber-space. Apparently, discussion with similar content are currently taking place within an international agreement for security that has been originally initiated to control conventional weapons and munition movement world-wide³⁴⁴. Albeit cyber-security has been added to this agreement, it has to be recognized that this amendment is an expedient action, as cyber would deserve an own context that goes definitely beyond conventional weapons. This discussion should also embrace vulnerabilities: in the reporting period we have seen quite a few cases of commercially offered tools that were based on zero-day vulnerabilities. Remarkably, tools abusing zero-day vulnerabilities have been sold to rogue actors. The international community will need to search for mechanisms controlling zero-day vulnerabilities.

Executive's toolbox: The issue of interfacing CTI with executive management is at very early maturity steps. Moreover humans - and in particular decision makers - have often wrong impressions about actual risk exposure and risk perception. This attitude can be costly (i.e. overestimation of risks) and dangerous (under-estimation of exposure). In the reporting period, some extensive discussions regarding the interconnection of CTI with enterprise risk management have taken place²². In some working engagements, we have assessed that an international organisation works on the feasibility assessment for boardroom tools related to threat and risk management³⁴⁵ (based on the work of a consulting company³⁴⁶). It is believed that the inclusion of actionable advice and cyber-threat inclusive information at the board-level is imperative. It is going to be an enabling factor towards the critical process of company/product digitization (e.g. paying attention to these issues mentioned here³⁴⁷).

Implementation of quick-wins: This year's assessment has shown that there are still some cyber-threats where user awareness could significantly reduce exposure; relevant training would achieve a massive reduction of incidents (expected to be over 50%). Quick wins through awareness, especially regarding phishing, ransomware, insider threat and physical manipulation/damage/loss/theft are lagging behind feasible implementation levels. Though guidance and good practices do exist, there is no systematic means of getting this knowledge to end-users. It seems that a better "packaging" and better dissemination of

http://arstechnica.com/security/2016/08/code-dumped-online-came-from-omnipotent-nsa-tied-hacking-group/, accessed November 2016.

³⁴⁴https://en.wikipedia.org/wiki/Wassenaar_Arrangement, accessed November 2016.

³⁴⁵ https://www.weforum.org/, accessed November 2016.

³⁴⁶ https://www2.deloitte.com/content/dam/Deloitte/uk/Documents/technology/deloitte-uk-cyber-risk.pdf, accessed November 2016.

³⁴⁷ https://shift.newco.co/the-end-of-tech-companies-b093e82d1118#.n8hv7syc8, accessed November 2016.



these practices may improve the situation, especially for stakeholders with low capabilities, including consumers.

Hunting cyber-security experts: Cyber-security and in particular CTI is currently booming. New types of organisations from the area of military come to complete the picture of big white-hat cyber-players. Yet the question is how to fill the gap in cyber-security and cyber-threats skills. Is the enlargement of cyber-warfare going to affect other, commercial areas? This is a difficult question given that already today, a wide grey area does exist among cyber-crime, cyber-warfare, cyber-espionage, vendors, researches and other commercial organisations. Here, we see actors changing camps, while official vendors may be occupied by rogue customers. Given the huge turnover of cyber-crime, investments may go to any direction, including legitimate companies. At the same time it is not foreseeable what forces will be released in the relevant market if – for example – in an EU member state like Germany the military operations will be enlarged with ca. 13.000 cyber-soldiers^{52,348}. The cyber-security community will need to be in tight contact in order to avoid "cannibalization"/distortion effects with regard to available skills.

Security vs. privacy revamped: We see a race between the ones who want privacy, e.g. encryption, and the ones that want security through surveillance. In 2016, there is evidence that the privacy vs. national security battle is as uncertain as never before. Various states tend to develop own interpretations on how cyber-security and surveillance will be implemented in order to ensure national security³⁴⁹. Nonetheless, having different encryption and privacy regulations, new encryption "legislation geographies" are created. Citizens on the move within these areas may find their compliance status changing. This is a similar situation as older generations have experienced when strong encryption was restricted in the US by law³⁵⁰. Given that ca. half of the internet traffic is already encrypted, national security sees this as an increasing obstacle in gaining intelligence from data communications. At the same time, states and industry work on censorship functions and on control of massive traffic streams/bandwidths. And political developments show a trend towards de-globalization. This may lead to control centres of big parts of the internet. Such entities may be in the position to exert their power to all nations and individuals who have caused this traffic³⁵¹. The tension created by this diverging development will certainly bother the cyber-security community in the future.

Weak security for commerce: But also emerging commercial interests demonstrate willingness to rather weaken cyber-security and privacy³⁵². The existence of heterogeneity in security and privacy regulations is seen as an obstacle for service provisioning crossing geographical borders. Big players in the area of digital service provisioning have an inherent interest to deploy unified products without having to cover all privacy requirements in target markets. If seen in conjunction with the influence of lobbyists in central governmental structures³⁵³, it becomes apparent that the pressure on strong security and privacy standards, at least in Europe, will increase in the near future.

³⁴⁸ http://www.defensenews.com/story/defense/international/europe/2016/04/27/germany-cyber-it-armed-forces-military-branch/83590028/, accessed November 2016.

³⁴⁹ https://www.theguardian.com/world/2016/nov/19/extreme-surveillance-becomes-uk-law-with-barely-a-whimper, accessed November 2016.

³⁵⁰ https://en.wikipedia.org/wiki/Export_of_cryptography_from_the_United_States, accessed November 2016.

³⁵¹ http://www.iisp.gatech.edu/sites/default/files/documents/2017_threats_report_finalblu-web.pdf, accessed November 2016.

³⁵² http://www.spiegel.de/wirtschaft/soziales/tisa-leaks-wie-das-dienstleistungsabkommen-den-datenschutz-gefaehrdet-a-1122844.html, accessed November 2016.

³⁵³ https://lobbyfacts.eu/, accessed November 2016.



Digital divide and cyber-security: Preparedness to share personal data for free declines (50% according to³⁵¹). This has been observed for users of digital services and corresponds to privacy awareness efforts of governments and consumer organisations. At the same time, the new form of Digital Divide³⁵⁴, shows a gap between online habits of poor and rich: disadvantaged individuals spend more time online than the advantaged ones. And while advantaged individuals use the internet in an explorative manner, the disadvantaged use it as a game and a means to develop themselves socially. This habit leads to higher risks with regard to privacy and security matters and it thus makes disadvantaged individuals more vulnerable to malicious intents in cyber-space. It is expected that reduction of the new form of Digital Divide will need to include security awareness measures.

Mutation of badware: We have seen significant change in attack tactics, especially if seen in a depth of 2-3 years. This can be observed at the example of ransomware: available functions of the malware can be mingled in different attack vectors³⁵¹. If different motives than monetization are considered, it became apparent that other combinations may be used, for example as sabotage act, service interruption, etc. And besides ransomware, there are several functions available in the internet (including dark web) to craft a variety of attacks. The copy-paste campaign²⁵⁴ has demonstrated the efficiency and potential of this sort of new misuse cases. Though currently there is not much that can be done to hinder this, innovative approaches using AI techniques could help in development of new countermeasures. It is believed that AI in general is a promising approach to cyber-security³⁵⁵.

Elaboration of end-user related modus operandi: There are some attacks targeting end-users by cyber-criminals such as ransomware. Some more complex, yet high-impact threats such as bullying and grooming, defacement and fake news are being launched by using cyber-space tools. Given that end-users are often not in the position to surface such threats, it should be interesting to study those by means of CTI and develop end-user related modus operandi. Available information on these threats should be integrated to this cyber-threat intelligence to build up comprehensive, end-to-end descriptions of this kinds of misuse. Such information should then be disseminated to related multiplier organisations with the objective to reach target audience.

6.2 Conclusions

For yet another year, the cyber-threat landscape has unfolded its full dynamics and has raised numerous issues and matters for consideration in the near future. Both derived from the above issues but also from the assessments of individual cyber-threats, we summarize below the main conclusions drawn from the performed assessment. We divide our conclusions in three different areas to roughly indicate their relevance to policy, business and research, knowing that this classification is not fully free of overlaps.

Policy conclusions

- Establishment of liaisons and performance of discussions with CTI stakeholders including vendors, national security organisations, defence and social partners on cyber-security in general and cyber-threat intelligence in particular.
- Based on available CTI, investigate/expand current view of minimum/baseline security requirements
 for various areas of infrastructure, according to sectors, types of services, types of users, etc. It is very
 important to take into account low capability actors like for example minors ageing population and
 disadvantaged individuals.

³⁵⁴ https://www.linkedin.com/pulse/new-digital-divide-emilio-mordini, accessed November 2016.

³⁵⁵ http://cacm.acm.org/magazines/2016/5/201590-cybersecurity-gets-smart/fulltext, accessed November 2016.



- Revival of discussions regarding coexistence and balance between privacy and national (cyber-) security. Include the view of both commercial and state actors and apply achieved results to treaties/arrangements governing international cooperation initiatives.
- Continue and amplify engagements in the area of security training, dissemination of good practices and awareness raising, skill development as well as youth engagement and challenges.
- Promote the dissemination of good practices and standards to facilitate the use of common patterns for CTI and engage with CTI providers to disseminate available use cases.
- Capitalize on the leading role of Europe in security and privacy towards further development as competitive advantages. In the time of the globalization of service provisioning, this may help EU digital services to reach wider customer bases, thus boosting economic development.
- Consider issues presented in the previous section and find out interesting areas that might be relevant to national policy activities.
- Proceed with discussion on the matter of vulnerability management with focus on zero-day vulnerability discovery, marketing of products that zero-day vulnerabilities, disclosure of vulnerabilities, etc.

Business conclusions

- Use available good practices and standards in the collection, analysis, structuring and dissemination of CTI.
- Use CTI as an active tool to simulate cyber threats and attacks with the objective to test available protection measures. Use this approach as an example to create different "protection landscapes", that is, assessed protection schemes that best mitigate current threats.
- Define read-team activities based on CTI and create tool and procedural models as good practices to facilitate the work of such teams.
- Use CTI and related artefacts (e.g. tools, methods, etc.) to reduce expenses of certification and compliance efforts through continuous improvement of available controls.
- Based on CTI, investigate approaches leading to a more "agile" security approach that takes into account risk management and interplay with security architecture.
- Invest in the identification of modus operandi for various sectors. This information should be neutralized from competitive information in order to be shared within stakeholders of a single sector.
- Development of active-defence models in cooperation with various stakeholders in the area of cyber-defence, e.g. national security centres, law enforcement, military, etc.
- Development of tools for the board-room that contain CTI information, together with current risk and protection landscapes.



• IoT security is an important issue that needs to be integrated in developed products by design. Innovative products in this area may have great chances to win big parts of the still immature market³⁵⁶.

Research conclusions

- Definition of research roadmaps for AI in cyber-threat intelligence. This could include (but not restricted to) attack pattern recognition and knowledge discovery and enrichment of cyber-threat context.
- Development of security models based on agility/dynamics of cyber-threats. This should also include
 the use of cyber-threat intelligence to assess efficiency and performance of implemented security
 controls.
- Research in new innovative security controls towards development of trust between components but also users, eventually based not only on "something you know" and "something you possess", but also "something you are".
- Study of malicious functions/code towards understanding issues such as evolution, level of impact and complexity/sophistication, availability, attribution, etc.
- Development of methods for the identification and sharing of Modus Operandi without disclosing competitive information.
- Elaboration of asset based cyber-threat intelligence including various use cases.
- Develop models to further detail methods, tools and techniques for active defence.

85

³⁵⁶ http://www.bitdefender.com/box/, accessed November 2016.



ENISA

European Union Agency for Network and Information Security Science and Technology Park of Crete (ITE) Vassilika Vouton, 700 13, Heraklion, Greece

Athens Office

1 Vasilissis Sofias Marousi 151 24, Attiki, Greece



TP-AE-16-001-EN-N



PO Box 1309, 710 01 Heraklion, Greece Tel: +30 28 14 40 9710 info@enisa.europa.eu www.enisa.europa.eu ISBN: 978-92-9204-202-8 ISSN 2363-3050 DOI: 10.2824/92184

